

Summer 2007

Preliminary 7th Class Day Report



Published on June 15, 2007

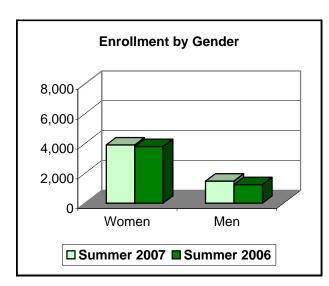
By The Office of Institutional Research

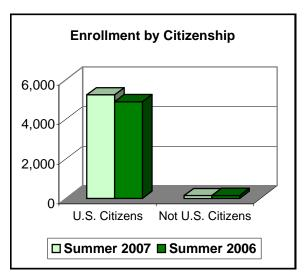
| To | h | ما | Λf | Co | nte | nte |
|----|---|----|----|----|------|------|
| 10 | w | ı | OI | CU | ıııc | เบเอ |

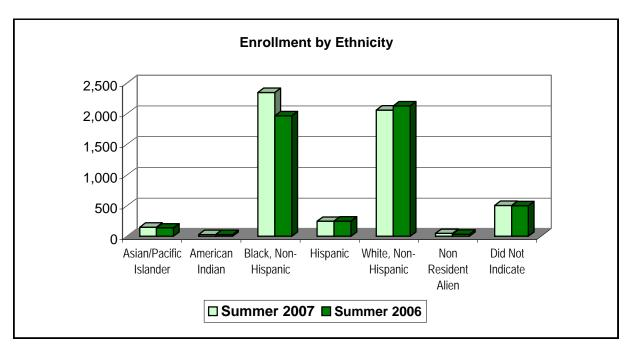
page no.

| Student Demographics Gender Ethnicity Citizenship | 1 |
|--|----|
| General Statistics Full-time/Part-time Status Degree Seeking | 2 |
| Enrollment by Age | 3 |
| Enrollment by Campus | 4 |
| Enrollment by Parish | 4 |
| Enrollment by Division | 5 |
| Enrollment by Admission Status | 6 |
| Enrollment by Classification | 6 |
| Top Ten Most Popular Majors | 7 |
| Enrollment by Online Status | 8 |
| Enrollment by Program - ranked by enrollment | 9 |
| Two Year Comparison of Program Enrollment by Campus | 11 |
| Top 50 "Feeder" High Schools of First Time Freshmen | 16 |
| Enrollment by Zip Code | 17 |

Student Demographics





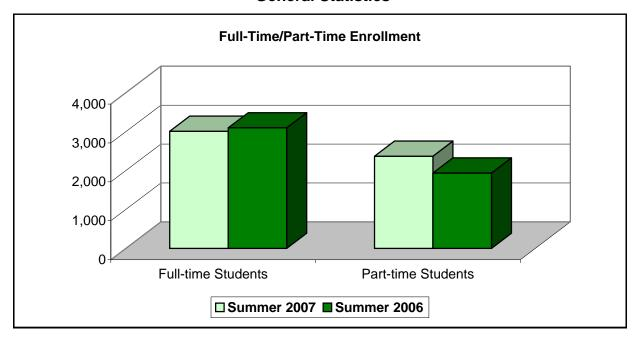


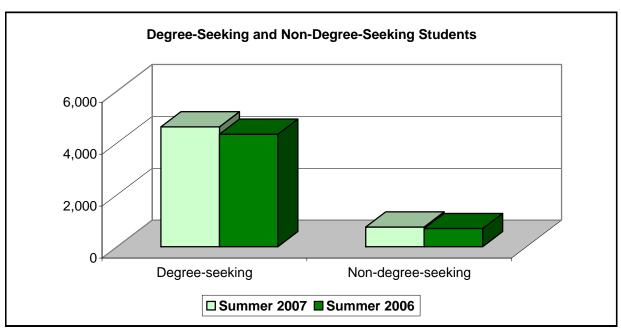
| | Summer 2007 | |
|------------------------|-------------|---------|
| | Number | Percent |
| Women | 3,894 | 72% |
| Men | 1,483 | 28% |
| Asian/Pacific Islander | 150 | 3% |
| American Indian | 27 | 1% |
| Black, Non-Hispanic | 2,346 | 44% |
| Hispanic | 245 | 5% |
| White, Non-Hispanic | 2,059 | 38% |
| Non Resident Alien | 46 | 1% |
| Did Not Indicate | 504 | 9% |
| U.S. Citizens | 5,237 | 97% |
| Not U.S. Citizens | 140 | 3% |
| Total | 5,377 | 100% |

| Summer 2006 | | |
|-------------|---------|--|
| Number | Percent | |
| 3,791 | 71% | |
| 1,243 | 23% | |
| 135 | 3% | |
| 30 | 1% | |
| 1,965 | 37% | |
| 246 | 5% | |
| 2,126 | 40% | |
| 33 | 1% | |
| 499 | 9% | |
| 4,886 | 91% | |
| 148 | 3% | |
| 5,034 | 100% | |

| Inc/Dec | % Change |
|---------|----------|
| Number | Percent |
| 103 | 2.7% |
| 240 | 19.3% |
| 15 | 11.1% |
| -3 | -10.0% |
| 381 | 19.4% |
| -1 | -0.4% |
| -67 | -3.2% |
| 13 | 39.4% |
| 5 | 1.0% |
| 351 | 7.2% |
| -8 | -5.4% |
| 343 | 6.8% |

General Statistics



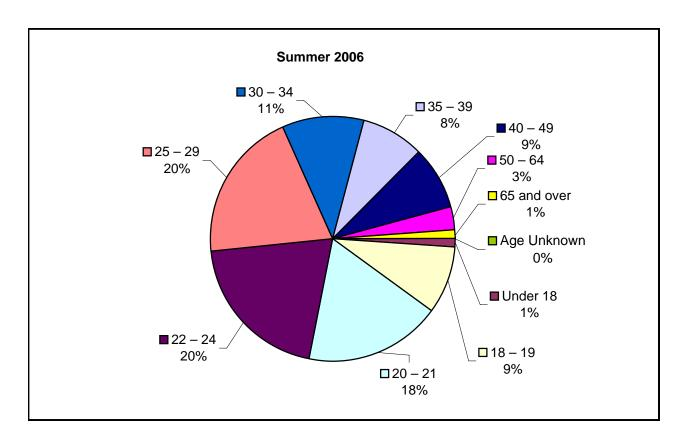


| | Summer 2007 | |
|-------------------------|-------------|---------|
| | Number | Percent |
| Full-time Students | 3,010 | 56% |
| Part-time Students | 2,367 | 44% |
| Degree-seeking | 4,619 | 86% |
| Non-degree-seeking | 758 | 14% |
| Total Credit Enrollment | 5,377 | 100% |

| Summer 2006 | | |
|-------------|---------|--|
| Number | Percent | |
| 3,098 | 58% | |
| 1,936 | 36% | |
| 4,335 | 81% | |
| 699 | 13% | |
| 5,034 | 100% | |

| Inc/Dec | % Change |
|---------|----------|
| Number | Percent |
| -88 | -2.8% |
| 431 | 22.3% |
| 284 | 6.6% |
| 59 | 8.4% |
| 343 | 6.8% |

Enrollment by Age

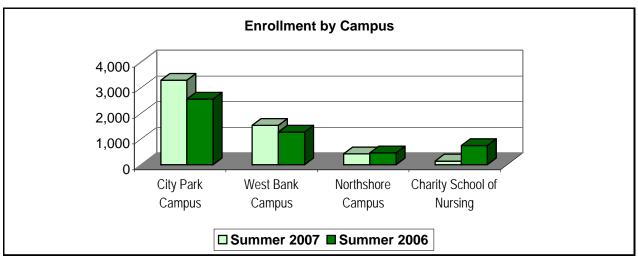


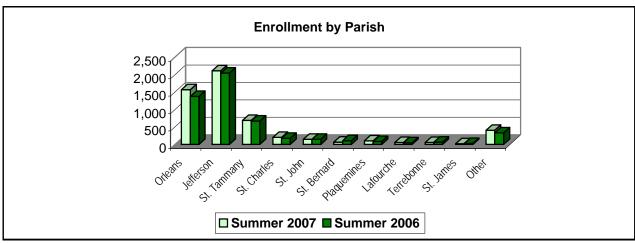
| | Sumn | Summer 2007 | |
|-------------|--------|-------------|--|
| | Number | Percent | |
| Age Unknown | 0 | 0% | |
| Under 18 | 67 | 1% | |
| 18 – 19 | 471 | 9% | |
| 20 – 21 | 976 | 18% | |
| 22 – 24 | 1,105 | 21% | |
| 25 – 29 | 1,081 | 20% | |
| 30 – 34 | 583 | 11% | |
| 35 – 39 | 448 | 8% | |
| 40 – 49 | 460 | 9% | |
| 50 – 64 | 166 | 3% | |
| 65 and over | 20 | 1% | |
| Total | 5.377 | 100% | |

| Summer 2006 | | |
|-------------|---------|--|
| Number | Percent | |
| 0 | 0% | |
| 45 | 1% | |
| 354 | 7% | |
| 827 | 15% | |
| 1,020 | 19% | |
| 1,023 | 19% | |
| 609 | 11% | |
| 488 | 9% | |
| 520 | 10% | |
| 132 | 2% | |
| 16 | 1% | |
| 5,034 | 100% | |

| Inc/Dec | %Change |
|---------|---------|
| Number | Percent |
| 0 | 0% |
| 22 | 49% |
| 117 | 33% |
| 149 | 18% |
| 85 | 8% |
| 58 | 6% |
| -26 | -4% |
| -40 | -8% |
| -60 | -12% |
| 34 | 26% |
| 4 | 25% |
| 343 | 7% |

Enrollment by Campus & Parish





| Campus | Summer 2007 | |
|---------------------------|-------------|---------|
| | Number | Percent |
| City Park Campus | 3,290 | 61% |
| West Bank Campus | 1,529 | 28% |
| Northshore Campus | 420 | 8% |
| Charity School of Nursing | 138 | 3% |
| Total | 5,377 | 100% |

| Top Ten Parishes | Summer 2007 | | |
|------------------|-------------|---------|--|
| | Number | Percent | |
| Orleans | 1,564 | 29% | |
| Jefferson | 2,111 | 39% | |
| St. Tammany | 683 | 13% | |
| St. Charles | 196 | 4% | |
| St. John | 141 | 3% | |
| St. Bernard | 58 | 1% | |
| Plaquemines | 100 | 2% | |
| Lafourche | 53 | 1% | |
| Terrebonne | 55 | 1% | |
| St. James | 15 | 1% | |
| Other | 401 | 7% | |
| Total | 5,377 | 100% | |

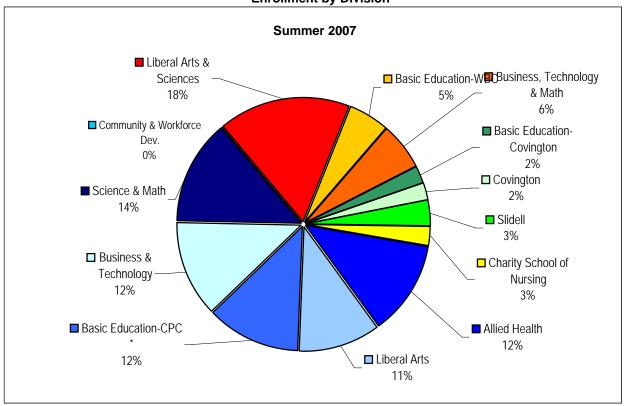
| Sumn | ner 2006 |
|--------|----------|
| Number | Percent |
| 2,555 | 48% |
| 1,274 | 24% |
| 456 | 8% |
| 749 | 14% |
| 5,034 | 100% |

| Sumn | ner 2006 |
|--------|----------|
| Number | Percent |
| 1,377 | 26% |
| 2,048 | 38% |
| 666 | 12% |
| 174 | 3% |
| 141 | 3% |
| 102 | 2% |
| 83 | 2% |
| 42 | 1% |
| 58 | 1% |
| 20 | 1% |
| 323 | 6% |
| 5,034 | 100% |

| Inc/Dec | %Change |
|---------|---------|
| Number | Percent |
| 735 | 29% |
| 255 | 20% |
| -36 | -8% |
| -611 | -82% |
| 343 | 7% |

| Inc/Dec | %Change |
|---------|---------|
| Number | Percent |
| 187 | 14% |
| 63 | 3% |
| 17 | 3% |
| 22 | 13% |
| 0 | 0% |
| -44 | -43% |
| 17 | 20% |
| 11 | 26% |
| -3 | -5% |
| -5 | -25% |
| 78 | 24% |
| 343 | 7% |

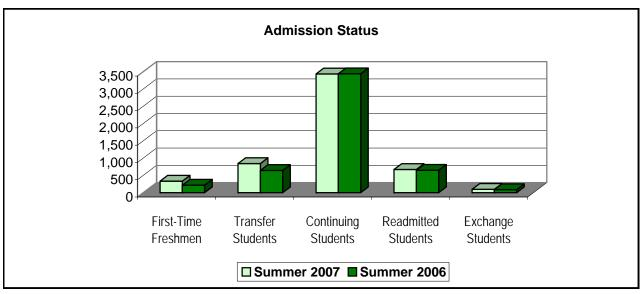
Enrollment by Division

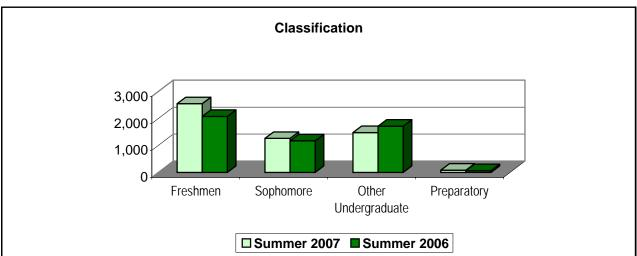


| | Summer 2007 | | Summer 2006 | | | Inc/Dec | %Change |
|-----------------------------|-------------|---------|-------------|---------|---|---------|---------|
| | Number | Percent | Number | Percent | | Number | Percent |
| City Park Campus - (blue) | | | | | | | |
| Allied Health | 659 | 12% | 523 | 10% | | 136 | 26% |
| Liberal Arts | 565 | 11% | 565 | 11% | | 0 | 0% |
| Basic Education-CPC * | 660 | 12% | 327 | 6% | | 333 | 102% |
| Business & Technology | 671 | 12% | 546 | 10% | | 125 | 23% |
| Science & Math | 735 | 14% | 587 | 11% | | 148 | 25% |
| Community & Workforce Dev. | 0 | 0% | 7 | 0% | | -7 | -100% |
| Campus Total | 3,290 | 61% | 2,555 | 51% | | 735 | 29% |
| West Bank Campus - (red) | | | | | | | |
| Liberal Arts & Sciences | 920 | 17% | 792 | 15% | | 128 | 16% |
| Basic Education-WBC | 282 | 5% | 245 | 5% | | 37 | 15% |
| Business, Technology & Math | 327 | 6% | 237 | 4% | | 90 | 38% |
| Campus Total | 1,529 | 28% | 1,274 | 25% | | 255 | 20% |
| Northshore Site - (green) | | | | | Г | | |
| Basic Education-Covington | 118 | 2% | 92 | 2% | | 26 | 28% |
| Covington | 122 | 2% | 191 | 4% | | -69 | -36% |
| Slidell | 180 | 3% | 173 | 3% | | 7 | 4% |
| Site Total | 420 | 8% | 456 | 8% | | -36 | -8% |
| Charity School of Nursing | 138 | 3% | 749 | 14% | | -611 | -82% |
| College Total | 5,377 | 100% | 5,034 | 100% | | 343 | 7% |

^{*}Basic Education contains non-degree seeking students.

Enrollment by Admission Status & Classification





| Admission Status | Summer 2007 | | |
|---------------------|-------------|---------|--|
| | Number | Percent | |
| First-Time Freshmen | 332 | 6% | |
| Transfer Students | 843 | 16% | |
| Continuing Students | 3,436 | 64% | |
| Readmitted Students | 670 | 12% | |
| Exchange Students | 96 | 2% | |
| Total | 5,377 | 100% | |

| Classification | Sumn | Summer 2007 | | |
|---------------------|--------|-------------|--|--|
| | Number | Percent | | |
| Freshmen | 2,550 | 47% | | |
| Sophomore | 1,263 | 23% | | |
| Other Undergraduate | 1,481 | 28% | | |
| Preparatory | 83 | 2% | | |
| Total | 5,377 | 100% | | |

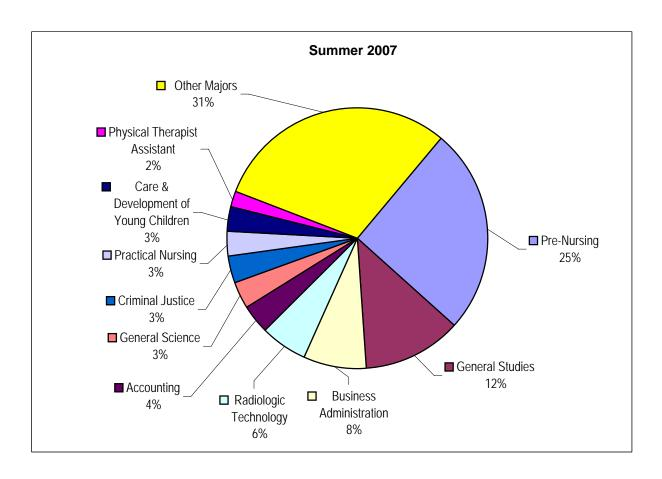
| Summer 2006 | | |
|-------------|---------|--|
| Number | Percent | |
| 218 | 4% | |
| 642 | 12% | |
| 3,441 | 64% | |
| 646 | 12% | |
| 87 | 2% | |
| 5,034 | 100% | |

| Summer 2006 | | |
|-------------|---------|--|
| Number | Percent | |
| 2,078 | 39% | |
| 1,174 | 22% | |
| 1,715 | 32% | |
| 67 | 1% | |
| 5,034 | 100% | |

| Inc/Dec | %Change |
|---------|---------|
| Number | Percent |
| 114 | 52% |
| 201 | 31% |
| -5 | 0% |
| 24 | 4% |
| 9 | 10% |
| 343 | 7% |

| Inc/Dec | %Change |
|---------|---------|
| Number | Percent |
| 472 | 23% |
| 89 | 8% |
| -234 | -14% |
| 16 | 24% |
| 343 | 7% |

Top Ten Most Popular Majors



| Top Ten Most Popular Majors | | | | |
|--------------------------------------|-------------|---------|--------|---------|
| | Summer 2007 | | | er 2006 |
| | Number | Percent | Number | Percent |
| Pre-Nursing | 1,370 | 25% | 1,103 | 21% |
| General Studies | 667 | 12% | 653 | 12% |
| Business Administration | 415 | 8% | 286 | 5% |
| Radiologic Technology | 309 | 6% | 300 | 6% |
| Accounting | 191 | 4% | 134 | 2% |
| General Science | 184 | 3% | 119 | 2% |
| Criminal Justice | 183 | 3% | 128 | 2% |
| Practical Nursing | 166 | 3% | 118 | 2% |
| Care & Development of Young Children | 155 | 3% | 165 | 3% |
| Physical Therapist Assistant | 113 | 2% | 88 | 2% |
| Other Majors | 1,624 | 30% | 1,940 | 36% |
| Total | 5,377 | 100.0% | 5,034 | 100% |

Summer 2007 Enrollment by Online Status

| College Wide | Summer 2007 | |
|------------------------------------|-------------|---------|
| | Number | Percent |
| No. of students taking a web class | 1,510 | 28.1% |
| Students taking only web classes | 815 | 15.2% |
| Average no. of web courses taken | 1.4 | 0.0% |
| Students in only F2F* classes | 3,867 | 71.9% |
| Total | 5,377 | 100.0% |

| Summer 2006 | | |
|-------------|---------|--|
| 2006 | Percent | |
| | | |
| | | |
| | | |
| | | |
| | | |

| Inc/ | Percent |
|------|---------|
| Dec | Change |
| N/A | N/A |

Note: Percentages will not add up to 100%.

| City Park | | Summer 2007 | |
|------------------------------------|--------|-------------|--|
| | Number | Percent | |
| No. of students taking a web class | 898 | 27.3% | |
| Students taking only web classes | 500 | 15.2% | |
| Average no. of web courses taken | 1.5 | 0.0% | |
| Students in only F2F classes | 2,392 | 72.7% | |
| Total | 3,290 | 100.0% | |

| Summer 2006 | | |
|-------------|---------|--|
| 2006 | Percent | |
| | | |
| | | |
| | | |
| | | |
| | | |

| Inc/ | Percent |
|------|---------|
| Dec | Change |
| N/A | N/A |

| West Bank | Summer 2007 | |
|------------------------------------|-------------|---------|
| | Number | Percent |
| No. of students taking a web class | 501 | 32.8% |
| Students taking only web classes | 281 | 18.4% |
| Average no. of web courses taken | 1.4 | 0.1% |
| Students in only F2F classes | 1,028 | 67.2% |
| Total | 1,529 | 100.0% |

| Summer 2006 | | |
|-------------|---------|--|
| 2006 | Percent | |
| | | |
| | | |
| | | |
| | | |
| | | |

| Inc/ | Percent |
|------|---------|
| Dec | Change |
| N/A | N/A |

| Charity School of Nursing | Summe | Summer 2007 | |
|------------------------------------|--------|-------------|--|
| | Number | Percent | |
| No. of students taking a web class | 14 | 10.1% | |
| Students taking only web classes | 1 | 0.7% | |
| Average no. of web courses taken | 1.0 | 0.7% | |
| Students in only F2F classes | 124 | 89.9% | |
| Total | 138 | 100.0% | |

| Summer 2006 | | |
|-------------|---------|--|
| 2006 | Percent | |
| | | |
| | | |
| | | |
| | | |
| | | |

| Inc/ | Percent |
|------|---------|
| Dec | Change |
| N/A | N/A |

| Northshore site | Summer 2007 | | |
|-----------------------------------|-------------|---------|--|
| | Number | Percent | |
| No of students taking a web class | 97 | 23.1% | |
| Students taking only web classes | 33 | 7.9% | |
| Average no. of web courses taken | 1.3 | 0.3% | |
| Students in only F2F classes | 323 | 76.9% | |
| Total | 420 | 100.0% | |

| Summer 2006 | | | | | | | |
|--------------|--|--|--|--|--|--|--|
| 2006 Percent | | | | | | | |
| | | | | | | | |
| | | | | | | | |
| | | | | | | | |
| | | | | | | | |
| | | | | | | | |

| Inc/ | Percent |
|------|---------|
| Dec | Change |
| N/A | N/A |

^{*:} F2F = Face to Face

Enrollment by Program - Ranked by Enrollment

| Prefix | Program | Summe | er 2007 |
|--------|--|--------|---------|
| | | Number | Percent |
| NURS | Pre-Nursing | 1,370 | 25% |
| GSTD | General Studies | 667 | 12% |
| BUAD | Business Administration | 415 | 8% |
| RADT | Radiologic Technology | 309 | 6% |
| ACCT | Accounting | 191 | 4% |
| GSCI | General Science | 184 | 3% |
| CRJU | Criminal Justice | 183 | 3% |
| PRNU | Practical Nursing | 166 | 3% |
| CDYC | Care & Development of Young Children | 155 | 3% |
| PTAP | Physical Therapist Assistant | 113 | 2% |
| MNGT | Management | 96 | 2% |
| CMIN | Computer Information Technology | 91 | 2% |
| SURG | Surgical Technology | 83 | 2% |
| PHAR | Pharmacy Technician | 78 | 1% |
| RSPT | Respiratory Care Technology | 76 | 1% |
| EMTE | Emergency Medical Technology | 74 | 1% |
| CULA | Culinary Arts | 68 | 1% |
| PFMA | Performance and Media Arts | 64 | 1% |
| MOVH | Motor Vehicle Technology | 61 | 1% |
| ESLN | English as a Second Language | 55 | 1% |
| DMSU | Diagnostic Medical Sonography | 52 | 1% |
| ELET | Electrical - Electronics Engineering Technology | 43 | 1% |
| MEDC | Medical Coding | 43 | 1% |
| HEIT | Health Information Technology | 42 | 1% |
| FNAR | Fine Arts | 41 | 1% |
| MLTS | Medical Laboratory Technician | 41 | 1% |
| CADD | Commputer Aided Drafting & Design | 40 | 1% |
| CNET | Computer Network Technology | 40 | 1% |
| VETT | Veterinary Technology | 39 | 1% |
| INTD | Interior Design | 38 | 1% |
| ADOT | Administrative Office Technology | 34 | 1% |
| NURS | Nursing | 34 | 1% |
| COAR | Construction Technology-Architectural Engineering | 33 | 1% |
| VISC | Visual Communications | 31 | 1% |
| FSED | Funeral Service Education | 29 | 1% |
| FPTC | Fire Protection Technology | 28 | 1% |
| MASS | Massage Therapy | 25 | 0% |
| MUSC | Music | 25 | 0% |
| HOST | Hospitality | 24 | 0% |
| OCTA | Occupational Therapy Assistant | 23 | 0% |
| DIET | Dietetic Technician | 19 | 0% |
| ASLS | American Sign Language Interpreting | 18 | 0% |
| NUMT | Nuclear Medicine Technology | 16 | 0% |
| RATH | Radiation Therapy -Certificate | 16 | 0% |
| ELCO | Electrical Construction Technology | 15 | 0% |
| COCE | Construction Technology-Civil Engineering Technology | 13 | 0% |
| COCM | Construction Technology-Construction Management | 13 | 0% |
| ESCR | Electronics Servicing Technology-Computer Repair | 11 | 0% |

Enrollment by Program - Ranked by Enrollment

| Prefix | Program | Summ | er 2007 |
|--------|--|--------|---------|
| | | Number | Percent |
| ASLS | American Sign Language Studies | 10 | 0% |
| SFTY | Safety and Health Technology | 10 | 0% |
| CMRP | Computer Repair | 9 | 0% |
| ESBI | Electronics Servicing Technology-Biomedical Equipment Repair | 8 | 0% |
| LEGS | Legal Secretary | 7 | 0% |
| HORT | Horticulture | 3 | 0% |
| DNHY | Dental Hygiene | 1 | 0% |
| HSEM | Homeland Security -Certificate | 1 | 0% |
| OPHT | Ophthalmic Medical Assistant | 1 | 0% |
| RLST | Real Estate Agent | 1 | 0% |
| WSDE | Website Developer | 1 | 0% |
| BUTR | Business Training | 0 | 0% |
| CARP | Carpentry | 0 | 0% |
| CNA | Certified Nursing Assistant | 0 | 0% |
| CNMG | Construction Management | 0 | 0% |
| DNTE | Dental Laboratory Technology | 0 | 0% |
| ELRP | Electronics Repair | 0 | 0% |
| ESER | Electronics Servicing Technology-Electronics Repair | 0 | 0% |
| FDSV | Food Service Careers | 0 | 0% |
| MACH | Machine Tool Technology | 0 | 0% |
| PAST | Pastry Assistant- Certificate | 0 | 0% |
| Total | · | 5,377 | 100% |

^{*}Nursing has been split into Nursing (for those enrolled at Charity School of Nursing) and Pre-nursing

6/15/2007 Office of Institutional Research Page 10

College Wide Enrollment by Program

| Prefix | Program | Sun | nmer | Inc/ | Percent |
|--------------|--|-------------|--------------|-------------|-------------|
| | <u> </u> | 2007 | 2006 | Dec | Change |
| ACCT | Accounting | 191 | 134 | 57 | 43% |
| ADOT | Administrative Office Technology | 34 | 35 | -1 | -3% |
| ASLS ASLS | American Sign Language Interpreting American Sign Language Studies | 18 10 | 20 11 | -2 -1 | -10% -9% |
| BUAD | Business Administration | 415 | 286 | 129 | 45% |
| BUTR | Business Training | 0 | 0 | 0 | 0% |
| CADD | Commputer Aided Drafting & Design | 40 | 29 | 11 | 38% |
| CARP | Carpentry | 0 | 0 | 0 | 0% |
| CDYC | Care & Development of Young Children | 155 | 165 | -10 | -6% |
| CMIN | Computer Information Technology | 91 | 93 | -2 | -2% |
| CMRP | Computer Repair | 9 | 4 | 5 | 125% |
| CNA CNET | Certified Nursing Assistant | 0 | 0 | 0 | 0% |
| CNET | Computer Network Technology Construction Management | 40 | 27 0 | 13 0 | 48% 0% |
| COAR | Construction Management Construction Technology-Architectural Engineering | 33 | 38 | -5 | -13% |
| COCE | Construction Technology-Civil Engineering Technology | 13 | 9 | 4 | 44% |
| COCM | Construction Technology-Construction Management | 13 | 11 | 2 | 18% |
| CRJU | Criminal Justice | 183 | 128 | 55 | 43% |
| CULA | Culinary Arts | 68 | 60 | 8 | 13% |
| DIET | Dietetic Technician | 19 | 12 | 7 | 58% |
| DMSU | Diagnostic Medical Sonography | 52 | 41 | 11 | 27% |
| DNHY DNTE | Dental Hygiene | 1 | 1 | 0 | 0% |
| ELCO | Dental Laboratory Technology Electrical Construction Technology | 0 15 | 3 | 0 12 | 0% 0% |
| ELET | Electrical - Electronics Engineering Technology | 43 | 31 | 12 | 39% |
| ELRP | Electronics Repair | 0 | 0 | 0 | 0% |
| EMTE | Emergency Medical Technology | 74 | 39 | 35 | 90% |
| ESBI | Electronics Servicing Technology-Biomedical Equipment Repair | 8 | 12 | -4 | -33% |
| ESCR | Electronics Servicing Technology-Computer Repair | 11 | 7 | 4 | 57% |
| ESER | Electronics Servicing Technology-Electronics Repair | 0 | 1 | -1 | -100% |
| ESLN | English as a Second Language | 55 | 47 | 8 | 17% |
| FDSV | Food Service Careers | 0 | 0 | 0 | 0% |
| FNAR FPTC | Fine Arts Fire Protection Technology | 41 28 | 26 13 | 15 15 | 58% 115% |
| FSED | Funeral Service Education | 29 | 42 | -13 | -31% |
| GSCI | General Science | 184 | 119 | 65 | 55% |
| GSTD | General Studies | 667 | 653 | 14 | 2% |
| HEIT | Health Information Technology | 42 | 41 | 1 | 2% |
| HORT | Horticulture | 3 | 13 | -10 | -77% |
| HOST | Hospitality | 24 | 21 | 3 | 14% |
| HSEM | Homeland Security -Certificate | 1 | | N/A | N/A |
| INTD LEGS | Interior Design | 38 | 32 10 | -3 | 19% |
| MACH | Legal Secretary Machine Tool Technology | 7 | | -3 -1 | -30% 0% |
| MEDC | Medical Coding | 43 | 31 | 12 | 39% |
| MLTS | Medical Laboratory Technician | 41 | 33 | 8 | |
| MNGT | Management | 96 | 74 | 22 | 30% |
| MOVH | Motor Vehicle Technology | 61 | 46 | 15 | 33% |
| MSTH | Massage Therapy | 25 | | 6 | 32% |
| MUSC | Music | 25 | 18 | 7 | 39% |
| NUMT | Nuclear Medicine Technology | 16 | | -5 | -24% |
| NURS NURS | Pre-Nursing Nursing | 1,370 34 | 1,103 686 | 267 -652 | 24% -95% |
| OCTA | Occupational Therapy Assistant | 23 | 16 | -652 7 | -95% 44% |
| OPHT | Ophthalmic Medical Assistant | 1 | 5 | -4 | -80% |
| PAST | Pastry Assistant- Certificate | 0 | 3 | -3 | -100% |
| PFMA | Performance and Media Arts | 64 | 41 | 23 | |
| PHAR | Pharmacy Technician | 78 | | 40 | 105% |
| PRNU | Practical Nursing | 166 | | 48 | 41% |
| PTAP | Physical Therapist Assistant | 113 | | 25 | 28% |
| RADT | Radiologic Technology | 309 | | 9 | 3% |
| RATH RLST | Radiation Therapy -Certificate Real Estate Agent | 16 1 | 10 | 6 N/A | 60% N/A |
| RSPT | Respiratory Care Technology | 76 | 50 | 26 | 52% |
| SFTY | Safety and Health Technology | 10 | 4 | 6 | 150% |
| SURG | Surgical Technology | 83 | | 28 | 51% |
| VETT | Veterinary Technology | 39 | 31 | 8 | |
| VISC | Visual Communications | 31 | 29 | 2 | 7% |
| WSDE | Website Developer | 1 | | N/A | |
| | Total | 5,377 | 5,034 | 343 | 7% |

City Park Campus Enrollment by Program

| Prefix | Program | | nmer | Inc/ | Percent |
|--------------|---|-----------|-----------|-------------------|--------------------|
| 1007 | | 2007 | 2006 | Dec | Change |
| ACCT ADOT | Accounting Administrative Office Technology | 104 20 | 71 26 | 33 | 46% |
| ASLS | Administrative Office Technology American Sign Language Interpreting | 16 | 15 | - <u>6</u> | -23% 7% |
| ASLS | American Sign Language Studies | 6 | 9 | -3 | -33% |
| BUAD | Business Administration | 271 | 178 | 93 | 52% |
| BUTR | Business Training | 0 | 0 | 0 | 0% |
| CADD | Commputer Aided Drafting & Design | 20 | 14 | 6 | 43% |
| CARP | Carpentry | 0 | 0 | 0 | 0% |
| CDYC CMIN | Care & Development of Young Children | 87 53 | 79 59 | -6 | 10% -10% |
| CMRP | Computer Information Technology Computer Repair | 8 | 4 | 4 | 100% |
| CNA | Certified Nursing Assistant | 0 | 0 | 0 | 0% |
| CNET | Computer Network Technology | 28 | 22 | 6 | 27% |
| CNMG | Construction Management | 0 | 0 | 0 | 0% |
| COAR | Construction Technology-Architectural Engineering | 21 | 29 | -8 | -28% |
| COCE | Construction Technology-Civil Engineering Technology | 10 | 8 | 2 | 25% |
| COCM CRJU | Construction Technology-Construction Management | 11 97 | 9 | 2 36 | 22% 59% |
| CULA | Criminal Justice Culinary Arts | 65 | 61 58 | 7 | 12% |
| DIET | Dietetic Technician | 16 | 9 | 7 | 78% |
| DMSU | Diagnostic Medical Sonography | 39 | 29 | 10 | 34% |
| DNHY | Dental Hygiene | 0 | 0 | 0 | 0% |
| DNTE | Dental Laboratory Technology | 0 | 0 | 0 | 0% |
| ELCO | Electrical Construction Technology | 12 | 3 | 9 | 300% |
| ELET | Electrical - Electronics Engineering Technology | 32 | 23 | 9 | 39% |
| ELRP EMTE | Electronics Repair Emergency Medical Technology | 0 69 | 0 34 | 0 35 | 0% 103% |
| ESBI | Electronics Servicing Technology-Biomedical Equipment Repair | 7 | 8 | -1 | -13% |
| ESCR | Electronics Servicing Technology-Computer Repair | 5 | 4 | 1 | 25% |
| ESER | Electronics Servicing Technology-Electronics Repair | 0 | 1 | -1 | -100% |
| ESLN | English as a Second Language | 54 | 47 | 7 | 15% |
| FDSV | Food Service Careers | 0 | 0 | 0 | 0% |
| FNAR | Fine Arts | 20 | 10 | 10 | 100% |
| FPTC FSED | Fire Protection Technology Funeral Service Education | 27 22 | 10 25 | -3 | 170% -12% |
| GSCI | General Science | 128 | 78 | 50 | 64% |
| GSTD | General Studies | 341 | 342 | -1 | 0% |
| HEIT | Health Information Technology | 33 | 33 | 0 | 0% |
| HORT | Horticulture | 3 | 11 | -8 | -73% |
| HOSM | Hospitality Management | 23 | 20 | 3 | 15% |
| HSEM | Homeland Security -Certificate | 0 | | N/A | N/A |
| INTD | Interior Design | 34 | 24 | 10 | 42% |
| LEGS MACH | Legal Secretary Machine Tool Technology | 5 0 | 7 | -2 -1 | -29% 0% |
| MEDC | Medical Coding | 36 | 22 | 14 | |
| MLTS | Medical Laboratory Technician | 30 | 18 | 12 | 67% |
| MNGT | Management | 64 | 51 | 13 | |
| MOVH | Motor Vehicle Technology | 54 | 40 | 14 | 35% |
| MSTH | Massage Therapy | 6 | 1 | 5 | 500% |
| MUSC | Music | 17 | 12 | 5 | 42% |
| NUMT NURS | Nuclear Medicine Technology Pre-Nursing | 13 754 | 15 549 | -2 205 | -13% 37% |
| OCTA | Occupational Therapy Assistant | 21 | 13 | 205 8 | |
| OPHT | Ophthalmic Medical Assistant | 1 | 5 | -4 | -80% |
| PAST | Pastry Assistant- Certificate | 0 | 3 | -3 | -100% |
| PFMA | Performance and Media Arts | 45 | 26 | 19 | 73% |
| PHAR | Pharmacy Technician | 54 | 21 | 33 | 157% |
| PRNU | Practical Nursing | 30 | 31 | -1 | -3% |
| PTAP | Physical Therapist Assistant | 80 | 60 105 | 20 | 33% |
| RADT RATH | Radiologic Technology Radiation Therapy -Certificate | 208 12 | 195 7 | 13 5 | |
| RLST | Real Estate Agent | 12 | / | N/A | N/A |
| RSPT | Respiratory Care Technology | 60 | 39 | 21 | 54% |
| SFTY | Safety and Health Technology | 9 | 4 | 5 | 125% |
| SURG | Surgical Technology | 63 | 35 | 28 | 80% |
| VETT | Veterinary Technology | 27 | 26 | 1 | 4% |
| VISC | Visual Communications | 17 | 21 | -4 | -19% |
| WSDE | Website Developer Total | 2 200 | 2 555 | N/A 735 | N/A 29 % |
| | I Viai | 3,290 | 2,555 | 135 | 29% |

| Prefix | Program | Sun | nmer | Inc/ | Percent |
|--------------|---|-------|---|----------|--------------|
| TICHA | riogram | 2006 | | Dec | Change |
| ACCT | Accounting | 76 | 56 | 20 | 36% |
| ADOT | Administrative Office Technology | 13 | _ | 4 | 44% |
| ASLS | American Sign Language Studies | 4 | 1 | 3 | 300% |
| ASLS BUAD | American Sign Language Interpreting Business Administration | 1 | 1 | 0 | 0% |
| BUTR | Business Administration Business Training | 99 | 84 0 | 15 0 | 18% 0% |
| CADD | Commputer Aided Drafting & Design | 16 | | 5 | 45% |
| CARP | Carpentry | 0 | | 0 | 0% |
| CDYC | Care & Development of Young Children | 47 | 63 | -16 | -25% |
| CMIN | Computer Information Technology | 30 | 24 | 6 | 25% |
| CMRP | Computer Repair | 0 | 0 | 0 | 0% |
| CNA | Certified Nursing Assistant | 0 | 0 | 0 | 0% |
| CNET CNMG | Computer Network Technology Construction Management | 9 | 3 | 6 | 200% 0% |
| COAR | Construction Management Construction Technology-Architectural Engineering | 11 | 4 | 7 | 175% |
| COCE | Construction Technology-Civil Engineering Technology | 3 | 1 | 2 | 200% |
| COCM | Construction Technology-Construction Management | 0 | 2 | -2 | 0% |
| CRJU | Criminal Justice | 73 | 56 | 17 | 30% |
| CULA | Culinary Arts | 1 | 1 | 0 | 0% |
| DIET | Dietetic Technician | 3 | 2 | 1 | 50% |
| DMSU | Diagnostic Medical Sonography | 8 | | 3 | 60% |
| DNHY DNTE | Dental Hygiene | 1 | 1 0 | 0 | 0% 0% |
| ELCO | Dental Laboratory Technology Electrical Construction Technology | 3 | | 3 | 0% |
| ELET | Electrical Constitution Technology Electrical - Electronics Engineering Technology | 9 | 4 | 5 | 125% |
| ELRP | Electronics Repair | 0 | 0 | 0 | 0% |
| EMTE | Emergency Medical Technology | 4 | | 0 | 0% |
| ESBI | Electronics Servicing Technology-Biomedical Equipment Repair | 0 | 3 | -3 | 0% |
| ESCR | Electronics Servicing Technology-Computer Repair | 5 | 3 | 2 | 67% |
| ESER | Electronics Servicing Technology-Electronics Repair | 0 | 0 | 0 | 0% |
| ESLN | English as a Second Language | 0 | 0 | 0 | 0% |
| FDSV FNAR | Food Service Careers | 0 | 0 | 0 | 0% |
| FPTC | Fine Arts Fire Protection Technology | 17 | 16 2 | 1 -1 | 6% 0% |
| FSED | Funeral Service Education | 5 | 15 | -10 | -67% |
| GSCI | General Science | 48 | _ | 11 | 30% |
| GSTD | General Studies | 254 | 239 | 15 | 6% |
| HEIT | Health Information Technology | 8 | 7 | 1 | 14% |
| HORT | Horticulture | 0 | 0 | 0 | 0% |
| HOST | Hospitality | 1 | 1 | 0 | 0% |
| HSEM | Homeland Security -Certificate | 1 | F | N/A | N/A |
| INTD LEGS | Interior Design Legal Secretary | 2 | 5 3 | -3 -1 | -60% -33% |
| MACH | Machine Tool Technology | 0 | | 0 | |
| MEDC | Medical Coding | 7 | 7 | 0 | 0% |
| MLTS | Medical Laboratory Technician | 9 | | 1 | 13% |
| MNGT | Management | 28 | 18 | 10 | 56% |
| MOVH | Motor Vehicle Technology | 4 | | 0 | 0% |
| MSTH | Massage Therapy | 19 | | 3 | 19% |
| MUSC | Music Nuclear Medicine Technology | 5 | | 2 | 67% |
| NUMT NURS | Pre-Nursing | 497 | 0 394 | 103 | 0% 26% |
| OCTA | Occupational Therapy Assistant | 1 | 394 | -2 | -67% |
| OPHT | Ophthalmic Medical Assistant | 0 | 0 | 0 | 0% |
| PAST | Pastry Assistant- Certificate | 0 | 0 | 0 | 0% |
| PFMA | Performance and Media Arts | 14 | | 2 | 17% |
| PHAR | Pharmacy Technician | 20 | | 5 | 33% |
| PRNU | Practical Nursing | 29 | | 11 | 61% |
| PTAP | Physical Therapist Assistant | 29 | | 12 | 71% |
| RADT RATH | Radiologic Technology Radiation Therapy -Certificate | 69 | | 1 0 | 1% 0% |
| RLST | Real Estate Agent | 0 | | N/A | N/A |
| RSPT | Respiratory Care Technology | 10 | ,,,,,,,,,,,,,,,,,,,,,,,,,,,,,,,,,,,,,,, | 3 | 43% |
| SFTY | Safety and Health Technology | 1 | 0 | 1 | 0% |
| SURG | Surgical Technology | 12 | 11 | 1 | 9% |
| VETT | Veterinary Technology | 9 | | 8 | 0% |
| VISC | Visual Communications | 8 | | 1 | 14% |
| WSDE | Website Developer | 0 | | N/A | N/A |
| | Total | 1,529 | 1,274 | 255 | 20% |

Charity Campus Enrollment by Program

| Prefix | Program | Summer | | Inc/ | Percent |
|--------|-----------------------------|--------|------|------|---------|
| | | 2007 | 2006 | Dec | Change |
| CNA | Certified Nursing Assistant | 0 | 0 | 0 | 0% |
| NURS | Nursing | 34 | 686 | -652 | -95% |
| PRNU | Practical Nursing | 104 | 63 | 41 | 65% |
| | Total | 138 | 749 | -611 | -82% |

Northshore Site Enrollment by Program

| COCT | Prefix | Program | Sun | Summer Inc/ | | Percent |
|--|--------|---|-----|-------------|----|---------|
| ACCT | 110111 | • 3 | | | | |
| ADDIT | ACCT | Accounting | | | | |
| ASLS American Sign Language Budles 0 1 4 -3 -75% ASLS American Sign Language Studies 0 1 -1 100% BUAD Business Administration 45 24 21 88% BUTR Business Training 0 </td <td></td> <td>ů</td> <td></td> <td></td> <td></td> <td></td> | | ů | | | | |
| ASLS | | | 1 | | -3 | |
| BUTR Business Administration 45 24 21 88% BUTR Business Training 0 0 0 0 0 0 0 0 0 | | | | 1 | | |
| BUTR Business Training | | 0 0 0 | | 24 | 21 | |
| CADD Commputer Aided Drafting & Design 4 4 0 0% | | | | | | |
| CARP CMIN Computer Information Technology 8 10 -2 20% CMRP Computer Repair 1 0 1 0% CNA Certified Nursing Assistant 0 0 0 0 0 CNAT Computer Network Technology 3 2 1 50% CNMG Construction Management 0 0 0 0% COCR Construction Technology-Architectural Engineering 1 5 -4 80% COCE Construction Technology-Construction Management 2 0 2 0% COCM Construction Technology-Construction Management 2 0 2 0% COULA Culinary Arts 13 11 2 18% CILLA Culinary Arts 2 1 1 100% DIET Dietetic Technician 0 1 -1 100% DINED Dental Laboratory Technology 0 0 0 0 0 | | ů | 4 | 4 | 0 | 0% |
| CMIN Computer Information Technology 8 10 -2 -20% CMRP Computer Repair 1 0 0 0 0 CNA Certified Nursing Assistant 0 0 0 0 0 CNET Computer Network Technology 3 2 1 50% CNMG Construction Technology-Architectural Engineering 1 5 -4 -80% COCE Construction Technology-Cvil Engineering Technology 0 0 0 0% COCM Construction Technology-Cvil Engineering Technology 0 0 0 0% COCM Construction Technology-Cvil Engineering Technology 0 0 0 0% COULA Culinary Arts 2 1 1 10% 1 1 100% CULA Culinary Arts 2 1 1 100% 1 1 1100% MSU Disiponstic Medical Sonography 5 7 7 2 2 2 </td <td></td> <td>i ü</td> <td></td> <td></td> <td></td> <td></td> | | i ü | | | | |
| CMRP Computer Repair 1 0 1 0% CNA Certified Nursing Assistant 0 0 0 0% CNET Computer Network Technology 3 2 1 50% COMR Construction Technology-Architectural Engineering 1 5 4 -80% COCE Construction Technology-Construction Management 2 0 0 0% COCM Construction Technology-Construction Management 2 0 2 0% COCM Construction Technology-Construction Management 2 0 0 0% COULA Culinary Arts 2 1 1 100% DIET Dietetic Technician 0 1 -1 100% DIET Dietetic Technician 0 1 -1 100% DNHY Dental Hygiene 0 0 0 0 0 0 0% DNTE Dental Laboratory Technology 0 0 0 0 | | | | | | |
| CNA Certified Nursing Assistant 0 0 0 0 CNET Computer Network Technology 3 2 1 50% CNMG Construction Management 0 0 0 0% COCE Construction Technology-Civil Engineering Technology 0 0 0 0% COCM Construction Technology-Civil Engineering Technology 0 0 0 0% COCM Construction Technology-Construction Management 2 0 2 0% CRJU Criminal Justice 13 11 2 18% CULA Culinary Arts 2 1 1 100% DIET Dietetic Technician 0 1 1 1100% DIST Dietetic Technician 0 1 1 1100% DNTE Dental Laboratory Technology 0 0 0 0 0 0 0 0 0 0 0 0 0 0 0 0 <td></td> <td></td> <td></td> <td></td> <td></td> <td></td> | | | | | | |
| CNET Computer Network Technology 3 2 1 50% CNMG Construction Management 0 0 0 0 COCR Construction Technology-Architectural Engineering 1 5 4 -80% COCE Construction Technology-Construction Management 2 0 0 0 0 COCM Construction Technology-Construction Management 2 0 2 0% COLLA Culinary Arts 2 1 1 100% DIET Dieteit Technician 0 1 -1 100% DIET Dieteit Technician 0 1 -1 100% DMSU Diagnostic Medical Sonography 5 7 -2 -29% DNTE Dental Laboratory Technology 0 | | | | | | |
| CNMG Construction Management 0 0 0 0% COAR Construction Technology-Architectural Engineering 1 5 -4 -60% COCE Construction Technology-Civil Engineering Technology 0 0 0 0 COCM Construction Technology-Construction Management 2 0 2 0% CCRJU Criminal Justice 13 11 2 18% CULA Culinary Arts 2 1 1 100% DIET Dietetic Technician 0 1 -1 100% DIST Dietetic Technician 0 1 -1 100% DNSU Diagnostic Medical Sonography 5 7 7 2 229% DNHY Dental Hygiene 0 | | | | | | |
| COAR Construction Technology-Civil Engineering 1 5 -4 -80% COCE COCE Construction Technology-Civil Engineering Technology 0 0 0 % COCM Construction Technology-Construction Management 2 0 2 0% CRJU Criminal Justice 13 11 2 18% CULA Culinary Arts 2 1 1 100% DIET Dietetic Technician 0 1 -1 100% DMSU Diagnostic Medical Sonography 5 7 -2 2.29% DNHY Dental Hygiene 0 0 0 0 0 DNTE Dental Laboratory Technology 0 0 0 0 0 ELCO Electrical Construction Technology 0 0 0 0 0 ELCO Electrical Construction Technology 2 4 -2 -50% ELRT Electronics Servicing Technology 0 0 0 0 | | | | | | |
| COCE Construction Technology-Construction Management 0 0 0% COCM Construction Technology-Construction Management 2 0 2 0% COLM Construction Technology-Construction Management 13 11 2 18% CULA Culinary Arts 2 1 1 100% DIET Dieteit Technician 0 1 -1 100% DISTD Dieteit Technician 0 0 1 -1 100% DNTE Dieteit Payling 5 7 -2 29% DNTY Dental Hygiene 0 0 0 0 0 ECD Early Childhood Education 21 23 -2 -9% ELCT Electronics Servicing Technology 0 0 0 0 0% ELET Electronics Repair 0 0 0 0 0 0 0 EMP Electronics Servicing Technology-Electronics Repair 1 1 | | Construction Technology-Architectural Engineering | | | | |
| COCM Construction Technology-Construction Management 2 0 2 0% CRJU Criminal Justice 13 11 2 18% CULA Culinary Arts 2 1 1 100% DIET Dietetic Technician 0 1 -1 -100% DMSU Diagnostic Medical Sonography 5 7 -2 -29% DNHY Dental Hygiene 0 0 0 0 0 0 DNTE Dental Laboratory Technology 0< | | | | | | |
| CRUU Criminal Justice 13 11 2 18% CULA Culinary Arts 2 1 1 100% DMSU Dietetic Technician 0 1 -1 100% DMSU Diagnostic Medical Sonography 5 7 -2 -29% DNTP Dental Hygiene 0 0 0 0 0 DNTE Dental Laboratory Technology 0 0 0 0 0 0 ECCD Elarly Childhood Education 21 23 -2 -9% ELCO Electrical Construction Technology 0 </td <td></td> <td></td> <td></td> <td></td> <td></td> <td></td> | | | | | | |
| CULA Culinary Arts 2 1 1 100% DIET Dieteitc Technician 0 1 -1 -100% DMSU Diagnostic Medical Sonography 5 7 -2 -29% DNHY Dental Hygiene 0 0 0 0 0 0 DNTE Dental Laboratory Technology 0 <t< td=""><td></td><td></td><td></td><td></td><td></td><td></td></t<> | | | | | | |
| Dietetic Technician | | | | | | |
| DMSU Diagnostic Medical Sonography 5 7 -2 -29% DNTY Dental Hygiene 0 | | | | | | |
| DNHY Dental Hygiene 0 0 0% DNTE Dental Laboratory Technology 0 0 0 0% ECED Early Childhood Education 21 23 -2 -9% ELCO Electrical Construction Technology 0 0 0 0 0% ELET Electronics Repair 0 0 0 0 0% EMTE Emergency Medical Technology 1 1 0 0% ESBI Electronics Servicing Technology-Biomedical Equipment Repair 1 1 0 0% ESCR Electronics Servicing Technology-Computer Repair 1 0 1 0 0% ESER Electronics Servicing Technology-Electronics Repair 0 | | | | | | |
| DNTE Dental Laboratory Technology 0 0 0 0 0 0 0 0 0 | | | | | | |
| ECED Early Childhood Éducation 21 23 -2 -9% ELCO Electrical Construction Technology 0 <t< td=""><td></td><td></td><td></td><td></td><td></td><td></td></t<> | | | | | | |
| ELCO Electrical Construction Technology 0 0 0% ELET Electroical - Electronics Engineering Technology 2 4 -2 -50% ELRP Electronics Repair 0 0 0 0 0% EMTE Emergency Medical Technology 1 1 0 0% ESBI Electronics Servicing Technology-Biomedical Equipment Repair 1 1 0 0% ESCR Electronics Servicing Technology-Computer Repair 1 0 1 0% ESER Electronics Servicing Technology-Computer Repair 0 0 0 0 0 ESER Electronics Servicing Technology-Computer Repair 1 0 1 0% ESER Electronics Servicing Technology-Computer Repair 1 0 1 0 | | | | | | |
| ELET Electrical - Electronics Engineering Technology 2 4 -2 -50% ELRP Electronics Repair 0 0 0 0 0 EMTE Emergency Medical Technology 1 1 0 0 % ESBI Electronics Servicing Technology-Biomedical Equipment Repair 1 1 0 0 % ESCR Electronics Servicing Technology-Computer Repair 1 0 1 0% ESER Electronics Servicing Technology-Computer Repair 0 <td></td> <td></td> <td></td> <td></td> <td></td> <td></td> | | | | | | |
| ELRP Electronics Repair 0 0 0% EMTE Emergency Medical Technology 1 1 0 0% ESBI Electronics Servicing Technology-Biomedical Equipment Repair 1 1 0 0% ESCR Electronics Servicing Technology-Computer Repair 1 0 1 0% ESER Electronics Servicing Technology-Electronics Repair 0 0 0 0% ESLN English as a Second Language 1 0 1 0% FDSV Food Service Careers 0 0 0 0% FNAR Fine Arts 4 0 4 0% FPTC Fire Protection Technology 0 1 -1 -100% FSED Funeral Service Education 2 2 0 0% GSCI General Studies 72 72 0 0% GSTD General Studies 72 72 0 0% HORT Horticulture 0 | | | | | | |
| EMTE Emergency Medical Technology 1 1 0 0% ESBI Electronics Servicing Technology-Computer Repair 1 1 0 0% ESCR Electronics Servicing Technology-Computer Repair 1 0 1 0% ESER Electronics Servicing Technology-Electronics Repair 0 0 0 0 0% ESLN English as a Second Language 1 0 1 0% FDSV Food Service Careers 0 0 0 0 0% FNAR Fine Arts 4 0 4 0% FPTC Fire Protection Technology 0 1 -1 -100% FSED Funeral Service Education 2 2 2 0 0% GSCI General Studies 72 72 0 0% GSTD General Studies 72 72 0 0% HEIT Health Information Technology 1 1 1 0 0 <td></td> <td></td> <td></td> <td></td> <td></td> <td></td> | | | | | | |
| ESBI Electronics Servicing Technology-Biomedical Equipment Repair 1 1 0 0% | | | | | | |
| ESCR Electronics Servicing Technology-Computer Repair 1 0 1 0% ESER Electronics Servicing Technology-Electronics Repair 0 0 0 0% ESLN English as a Second Language 1 0 1 0% FDSV Food Service Careers 0 0 0 0 0% FNAR Fine Arts 4 0 4 0% FNAR Fine Arts 4 0 4 0% FPTC Fire Protection Technology 0 1 -1 -100% FSED Funeral Service Education 2 2 2 0 0% GSCI General Science 8 4 4 100% GSTD General Studies 72 72 0 0% HEIT Health Information Technology 1 1 0 0 0 HOST Hospitality 0 0 0 0 0 0 0 <t< td=""><td></td><td></td><td></td><td></td><td></td><td></td></t<> | | | | | | |
| ESER Electronics Servicing Technology-Electronics Repair 0 0 0% ESLN English as a Second Language 1 0 1 0% FDSV Food Service Careers 0 0 0 0 0% FNAR Fine Arts 4 0 4 0% FPTC Fire Protection Technology 0 1 -1 -100% FSED Funeral Service Education 2 2 2 0 0% GSCI General Studies 72 72 0 0% GSTD General Studies 72 72 0 0% HOIT Health Information Technology 1 1 0 0% HOST Hospitality 0 0 2 -2 -100% HOST Hospitality 0 0 0 0 0 0 INTD Interior Design 2 3 -1 -33% 1 -33% LEGS< | | | | | | |
| ESLN English as a Second Language 1 0 1 0% FDSV Food Service Careers 0 0 0 0% FDSV Food Service Careers 0 0 0 0% FNAR Fine Arts 4 0 4 0% FPTC Fire Protection Technology 0 1 -1 -100% FSED Funeral Service Education 2 2 2 0 0% GSCI General Science 8 4 4 100% GSTD General Studies 72 72 0 0% HEIT Health Information Technology 1 1 0 0% HOST Horticulture 0 2 -2 -100% HOST Hospitality 0 0 0 0 0 INTD Interior Design 2 3 -1 -33% LEGS Legal Secretary 0 0 0 0< | | | | | | |
| FDSV Food Service Careers 0 0 0 0% FNAR Fine Arts 4 0 4 0% FPTC Fire Protection Technology 0 1 -1 -100% FSED Funeral Service Education 2 2 0 0% GSCI General Science 8 4 4 100% GSTD General Studies 72 72 0 0% GSTD General Studies 72 72 0 0% HEIT Health Information Technology 1 1 0 0% HOST Hospitality 0 0 0 0 0 HOST Hospitality 0 0 0 0 0 0 0 INTD Interior Design 2 3 -1 -33% LEGS Legal Secretary 0 0 0 0 0 0 0 0 0 0 0 0 <td></td> <td></td> <td></td> <td></td> <td></td> <td></td> | | | | | | |
| FNAR Fine Arts 4 0 4 0% FPTC Fire Protection Technology 0 1 -1 -100% FSED Funeral Service Education 2 2 0 0% GSCI General Science 8 4 4 100% GSTD General Studies 72 72 0 0% HEIT Health Information Technology 1 1 1 0 0% HOST Horticulture 0 2 -2 -100% HOST Hospitality 0 0 0 0 INTD Interior Design 2 3 -1 -33% LEGS Legal Secretary 0 0 0 0 0 MACH Machine Tool Technology 0 0 0 0 0 MEDC Medical Laboratory Technician 2 7 -5 -71% MNGT Management 4 5 -1 | | | | | | |
| FPTC Fire Protection Technology 0 1 -1 -100% FSED Funeral Service Education 2 2 0 0% GSCI General Science 8 4 4 100% GSTD General Studies 72 72 0 0% HEIT Health Information Technology 1 1 1 0 0% HORT Horticulture 0 2 -2 -100% HOST Hospitality 0 0 0 0 0 INTD Interior Design 2 3 -1 -33% LEGS Legal Secretary 0 0 0 0 0 0 0 MACH Machine Tool Technology 0 | | | | | | |
| FSED Funeral Service Education 2 2 0 0% GSCI General Science 8 4 4 100% GSTD General Studies 72 72 0 0% HEIT Health Information Technology 1 1 0 0% HORT Horticulture 0 2 -2 -100% HOST Hospitality 0 0 0 0 0 INTD Interior Design 2 3 -1 -33% LEGS Legal Secretary 0 0 0 0 0 MEDC Medical Coding 0 | | | | | | |
| GSCI General Science 8 4 4 100% GSTD General Studies 72 72 0 0% HEIT Health Information Technology 1 1 0 0% HORT Horticulture 0 2 -2 -100% HOST Hospitality 0 0 0 0 INTD Interior Design 2 3 -1 -33% LEGS Legal Secretary 0 0 0 0 0 MACH Machine Tool Technology 0 0 0 0 0 MEDC Medical Coding 0 2 -2 -100% MLTS Medical Laboratory Technician 2 7 -5 -71% MNGT Management 4 5 -1 -20% MOVH Motor Vehicle Technology 3 2 1 50% MSTH Massage Therapy 0 2 -2 -100% <td></td> <td></td> <td></td> <td></td> <td></td> <td></td> | | | | | | |
| GSTD General Studies 72 72 0 0% HEIT Health Information Technology 1 1 0 0% HORT Horticulture 0 2 -2 -100% HOST Hospitality 0 0 0 0 INTD Interior Design 2 3 -1 -33% LEGS Legal Secretary 0 0 0 0 0% MACH Machine Tool Technology 0 0 0 0 0 0% MEDC Medical Coding 0 2 -2 -100% MLTS Medical Laboratory Technician 2 7 -5 -71% MNGT Management 4 5 -1 -20% MOVH Motor Vehicle Technology 3 2 1 50% MUSC Music 3 3 0 0% NUMT Nuclear Medicine Technology 2 6 -4 | | | | | | |
| HEIT Health Information Technology 1 1 0 0% HORT Horticulture 0 2 -2 -100% HOST Hospitality 0 0 0 0 INTD Interior Design 2 3 -1 -33% LEGS Legal Secretary 0 0 0 0 0 MACH Machine Tool Technology 0 0 0 0 0 MEDC Medical Coding 0 2 -2 -100% MLTS Medical Laboratory Technician 2 7 -5 -71% MNGT Management 4 5 -1 -20% MOVH Motor Vehicle Technology 3 2 1 50% MUSC Music 3 3 0 0% NUMT Nuclear Medicine Technology 2 6 -4 -67% NURS Pre-Nursing 119 160 -41 -26% <td></td> <td></td> <td></td> <td></td> <td></td> <td></td> | | | | | | |
| HORT Horticulture 0 2 -2 -100% HOST Hospitality 0 0 0 0% INTD Interior Design 2 3 -1 -33% LEGS Legal Secretary 0 0 0 0 0% MACH Machine Tool Technology 0 0 0 0 0% MEDC Medical Coding 0 2 -2 -100% MLTS Medical Laboratory Technician 2 7 -5 -71% MNGT Management 4 5 -1 -20% MOVH Motor Vehicle Technology 3 2 1 50% MSTH Massage Therapy 0 2 -2 -100% MUSC Music 3 3 3 0 0% NUMT Nuclear Medicine Technology 2 6 -4 -67% NURS Pre-Nursing 119 160 -41 | | | | | | |
| HOST Hospitality 0 0 0% INTD Interior Design 2 3 -1 -33% LEGS Legal Secretary 0 0 0 0% MACH Machine Tool Technology 0 0 0 0% MEDC Medical Coding 0 2 -2 -100% MLTS Medical Laboratory Technician 2 7 -5 -71% MNGT Management 4 5 -1 -20% MOVH Motor Vehicle Technology 3 2 1 50% MSTH Massage Therapy 0 2 -2 -100% MUSC Music 3 3 3 0 0% NUMT Nuclear Medicine Technology 2 6 -4 -67% NURS Pre-Nursing 119 160 -41 -26% OCTA Occupational Therapy Assistant 1 0 1 0% | | Horticulture | | | | |
| INTD Interior Design 2 3 -1 -33% LEGS Legal Secretary 0 0 0 0% MACH Machine Tool Technology 0 0 0 0% MEDC Medical Coding 0 2 -2 -100% MLTS Medical Laboratory Technician 2 7 -5 -71% MNGT Management 4 5 -1 -20% MOVH Motor Vehicle Technology 3 2 1 50% MSTH Massage Therapy 0 2 -2 -100% MUSC Music 3 3 3 0 0% NUMT Nuclear Medicine Technology 2 6 -4 -67% NURS Pre-Nursing 119 160 -41 -26% OCTA Occupational Therapy Assistant 1 0 1 0% | | | | | | |
| LEGS Legal Secretary 0 0 0 0% MACH Machine Tool Technology 0 0 0 0% MEDC Medical Coding 0 2 -2 -100% MLTS Medical Laboratory Technician 2 7 -5 -71% MNGT Management 4 5 -1 -20% MOVH Motor Vehicle Technology 3 2 1 50% MSTH Massage Therapy 0 2 -2 -100% MUSC Music 3 3 3 0 0% NUMT Nuclear Medicine Technology 2 6 -4 -67% NURS Pre-Nursing 119 160 -41 -26% OCTA Occupational Therapy Assistant 1 0 1 0% | | | | | | |
| MACH Machine Tool Technology 0 0 0 0 0% MEDC Medical Coding 0 2 -2 -100% MLTS Medical Laboratory Technician 2 7 -5 -71% MNGT Management 4 5 -1 -20% MOVH Motor Vehicle Technology 3 2 1 50% MSTH Massage Therapy 0 2 -2 -100% MUSC Music 3 3 3 0 0% NUMT Nuclear Medicine Technology 2 6 -4 -67% NURS Pre-Nursing 119 160 -41 -26% OCTA Occupational Therapy Assistant 1 0 1 0% | | | | | | |
| MEDC Medical Coding 0 2 -2 -100% MLTS Medical Laboratory Technician 2 7 -5 -71% MNGT Management 4 5 -1 -20% MOVH Motor Vehicle Technology 3 2 1 50% MSTH Massage Therapy 0 2 -2 -100% MUSC Music 3 3 3 0 0% NUMT Nuclear Medicine Technology 2 6 -4 -67% NURS Pre-Nursing 119 160 -41 -26% OCTA Occupational Therapy Assistant 1 0 1 0% | | · · | | | | |
| MLTS Medical Laboratory Technician 2 7 -5 -71% MNGT Management 4 5 -1 -20% MOVH Motor Vehicle Technology 3 2 1 50% MSTH Massage Therapy 0 2 -2 -100% MUSC Music 3 3 0 0% NUMT Nuclear Medicine Technology 2 6 -4 -67% NURS Pre-Nursing 119 160 -41 -26% OCTA Occupational Therapy Assistant 1 0 1 0% | | | | | | |
| MNGT Management 4 5 -1 -20% MOVH Motor Vehicle Technology 3 2 1 50% MSTH Massage Therapy 0 2 -2 -100% MUSC Music 3 3 0 0% NUMT Nuclear Medicine Technology 2 6 -4 -67% NURS Pre-Nursing 119 160 -41 -26% OCTA Occupational Therapy Assistant 1 0 1 0% | | 0 | ŭ | | | |
| MOVH Motor Vehicle Technology 3 2 1 50% MSTH Massage Therapy 0 2 -2 -100% MUSC Music 3 3 0 0% NUMT Nuclear Medicine Technology 2 6 -4 -67% NURS Pre-Nursing 119 160 -41 -26% OCTA Occupational Therapy Assistant 1 0 1 0% | | | | | | |
| MSTH Massage Therapy 0 2 -2 -100% MUSC Music 3 3 0 0% NUMT Nuclear Medicine Technology 2 6 -4 -67% NURS Pre-Nursing 119 160 -41 -26% OCTA Occupational Therapy Assistant 1 0 1 0% | | | | | | |
| MUSC Music 3 3 0 0% NUMT Nuclear Medicine Technology 2 6 -4 -67% NURS Pre-Nursing 119 160 -41 -26% OCTA Occupational Therapy Assistant 1 0 1 0% | | | | 2 | | |
| NUMT Nuclear Medicine Technology 2 6 -4 -67% NURS Pre-Nursing 119 160 -41 -26% OCTA Occupational Therapy Assistant 1 0 1 0% | | | | | | |
| NURS Pre-Nursing 119 160 -41 -26% OCTA Occupational Therapy Assistant 1 0 1 0% | | | 2 | | | |
| OCTA Occupational Therapy Assistant 1 0 1 0% | | | | | | |
| | | | | | | |
| | OPHT | Ophthalmic Medical Assistant | 0 | | 0 | |

Northshore Site Enrollment by Program (continued)

| Prefix | Program | Sun | nmer | Inc/ | Percent |
|--------|--------------------------------|------|------|------|---------|
| | | 2007 | 2006 | Dec | Change |
| PAST | Pastry Assistant- Certificate | 0 | 0 | 0 | 0% |
| PFMA | Performance and Media Arts | 5 | 3 | 2 | 67% |
| PHAR | Pharmacy Technician | 4 | 2 | 2 | 100% |
| PRNU | Practical Nursing | 3 | 6 | -3 | -50% |
| PTAP | Physical Therapist Assistant | 4 | 11 | -7 | -64% |
| RADT | Radiologic Technology | 32 | 37 | -5 | -14% |
| RATH | Radiation Therapy -Certificate | 2 | 1 | 1 | 100% |
| RLST | Real Estate Agent | 0 | | 0 | 0% |
| RSPT | Respiratory Care Technology | 6 | 4 | 2 | 50% |
| SFTY | Safety and Health Technology | 0 | 0 | 0 | 0% |
| SURG | Surgical Technology | 8 | 9 | -1 | -11% |
| VETT | Veterinary Technology | 3 | 4 | -1 | -25% |
| VISC | Visual Communications | 6 | 1 | 5 | 500% |
| | Total | 420 | 456 | -36 | -8% |

Top 50 "Feeder" High Schools

| Rank | School | Number | Percent | Number | Percent | Inc/Dec | % Change |
|------|---------------------------------|----------|----------|---------|----------|---------|------------|
| | | 20 | 07 | 20 | 06 | | |
| | TOTAL First Time Freshmen | 332 | | 218 | | 114 | 52% |
| 1 | Lw Higgins | 11 | 3% | 5 | 2% | 6 | 120% |
| | Destrehan | 8 | 2% | 4 | 1% | 4 | 100% |
| _ | West Jefferson | 8 | 2% | 2 | 1% | 6 | 300% |
| | John Ehret | 7 | 2% | 7 | 2% | 0 | 0% |
| | Mcdonogh 35 Senior | 7 | 2% | 5 | 2% | 2 | 40% |
| | O Perry Walker Senior | 7 | 2% | 5 | 2% | 2 | 40% |
| | Covington | 5 | 2% | 3 | | 2 | 67% |
| | Fontainebleau | 5 | 2% | 1 | 0% | 4 | 400% |
| | Warren Easton Fundamental | 5 | 2% | 2 | 1% | 3 | 150% |
| | Archbishop Chapelle | 4 | 1% | 1 | 0% | 3 | 300% |
| | Belle Chasse | 4 | 1% | 2 | 1% | 2 | 100% |
| | Northshore | 4 | 1% | 1 | 0% | 3 | 300% |
| | Riverdale | 4 | 1% | 3 | | 1 | 33% |
| | Walter L Cohen | 4 | 1% | 2 | 1% | 2 | 100% |
| | Alcee Fortier Archbishop Rummel | 3 | 1% | 2 | 1% 0% | 1 | 50% |
| | Fisher Middle | 3 | 1% 1% | 0 | 0% | 3 | 0% |
| | Grace King | 3 | 1% | 3 | 1% | 0 | 200% 0% |
| | John Mcdonogh Senior | 3 | 1% | 3 | 1% | 0 | 0% |
| | Mandeville | 3 | 1% | 4 | 1% | -1 | -25% |
| | Pearl River | 3 | 1% | 1 | 0% | 2 | 200% |
| | Pope John Paul II High School | 3 | 1% | 0 | 0% | 3 | 0% |
| | Slidell | 3 | 1% | 4 | 1% | -1 | -25% |
| | St Paul School | 3 | 1% | 1 | 0% | 2 | 200% |
| | Alfred T Bonnabel | 2 | 1% | 4 | 1% | -2 | -50% |
| | Booker T Washington | 2 | 1% | 1 | 0% | 1 | 100% |
| | Cabrini | 2 | 1% | 3 | | -1 | -33% |
| | Cresent City Baptist HS | 2 | 1% | 1 | 0% | 1 | 0% |
| 29 | De la Salle | 2 | 1% | 1 | 0% | 1 | 100% |
| | East Jefferson | 2 | 1% | 2 | 1% | 0 | 0% |
| | East Saint John | 2 | 1% | 4 | 1% | -2 | 0% |
| | Franklinton HS | 2 | 1% | 1 | 0% | 1 | 100% |
| 33 | FT Nicholls | 2 | 1% | 0 | 0% | 2 | 0% |
| 34 | Hahnville | 2 | 1% | 4 | 1% | -2 | 0% |
| 35 | Hammond | 2 | 1% | 0 | 0% | 2 | 0% |
| 36 | Immaculata | 2 | 1% | 1 | 0% | 1 | 100% |
| 37 | John F Kennedy Senior | 2 | 1% | 5 | | -3 | -60% |
| | JS Clark Senior | 2 | 1% | 1 | 0% | 1 | 100% |
| | Kentwood High | 2 | 1% | 0 | 0% | 2 | 0% |
| | Le Rabouin Voc | 2 | 1% | 4 | | -2 | -50% |
| | Marion Abramson | 2 | 1% | 5 | | -3 | -60% |
| | Mcmain Magnet | 2 | 1% | 1 | | 1 | 100% |
| | Pine High School | 2 | 1% | 2 | 1% | 0 | 0% |
| | Ridgewood Prepartory School | 2 | 1% | 0 | | 2 | 0% |
| | St Augustine | 2 | 1% | 1 | 0% | 1 | 100% |
| | Andrew Jackson Fundamental | 1 | 0% | 3 | | -2 | -67% |
| | Bogalusa Hs West | 1 | 0% | 2 | 1% | -1 | -50% |
| | Fredrick A Douglass Senior | 1 | 0% | 2 | 1% | -1 | -50% |
| 50 | Edna Karr Magnet | 1 | 0% | 1 | 0% | 0 | |
| | GED | 67 | 20% | 39 | | 28 | |
| | Foreign High School | 17 | 5% | 13 | | 4 | 31% |
| | Non-High School Grads | 0 | 0% | 0 | 0% | 0 | 0% |
| | Out of State Unknown | 10 26 | 3% | 5 13 | | 5 13 | |
| | UHKHUWH | ∠6 | 8% | 13 | 4% | 13 | 100% |

Enrollment by Zip Code

| | Summer | | | Summer | | | % |
|--------------------------------|----------|------|---------|--------|---------|---------|--------|
| | Zip Code | 2007 | Percent | 2006 | Percent | Inc/Dec | Change |
| Metairie S of I-10 | 70001 | 187 | 5% | 160 | 4% | 27 | 17% |
| Metairie | 70002 | 85 | 2% | 68 | 2% | 17 | 25% |
| West Metairie | 70003 | 165 | 4% | 168 | 4% | -3 | -2% |
| Old Metairie-Bucktown | 70005 | 88 | 2% | 82 | 2% | 6 | 7% |
| Metairie Clearview N of I-10 | 70006 | 58 | 1% | 43 | 1% | 15 | 35% |
| Belle Chasse | 70037 | 76 | 2% | 73 | 2% | 3 | 4% |
| Chalmette | 70043 | 18 | 0% | 24 | 1% | -6 | -25% |
| Gretna | 70053 | 73 | 2% | 88 | 2% | -15 | -17% |
| Gretna/S of Whitney | 70056 | 256 | 6% | 238 | 6% | 18 | 8% |
| Harvey | 70058 | 300 | 7% | 287 | 7% | 13 | 5% |
| South Kenner | 70062 | 69 | 2% | 84 | 2% | -15 | -18% |
| North Kenner | 70065 | 228 | 6% | 256 | 6% | -28 | -11% |
| LaPlace | 70068 | 136 | 3% | 108 | 3% | 28 | 26% |
| Marrero | 70072 | 358 | 9% | 348 | 8% | 10 | 3% |
| Westwego | 70094 | 179 | 4% | 165 | 4% | 14 | 8% |
| Algiers | 70114 | 178 | 4% | 149 | 4% | 29 | 19% |
| Uptown | 70115 | 104 | 3% | 84 | 2% | 20 | 24% |
| French Quarter-Marigny | 70116 | 45 | 1% | 42 | 1% | 3 | 7% |
| Bywater/Lower 9th Ward | 70117 | 65 | 2% | 49 | 1% | 16 | 33% |
| Carrollton/Riverbend | 70118 | 93 | 2% | 68 | 2% | 25 | 37% |
| Mid City | 70119 | 131 | 3% | 83 | 2% | 48 | 58% |
| N.O. Postal Box Zone | 70121 | 57 | 1% | 58 | 1% | -1 | -2% |
| Lakefront/Gentilly | 70122 | 99 | 2% | 65 | 2% | 34 | 52% |
| Harahan-Jefferson | 70123 | 120 | 3% | 124 | 3% | -4 | -3% |
| Lakefront/Lakeview | 70124 | 32 | 1% | 23 | 1% | 9 | 39% |
| Broadmoor | 70125 | 34 | 1% | 30 | 1% | 4 | 13% |
| N.O. East Crowder | 70126 | 63 | 2% | 31 | 1% | 32 | 103% |
| N.O. East Crowder to Wright Rd | 70127 | 82 | 2% | 35 | 1% | 47 | 134% |
| N.O. East Wright Rd to I-510 | 70128 | 71 | 2% | 29 | 1% | 42 | 145% |
| N.O. East Past I-510 | 70129 | 46 | 1% | 28 | 1% | 18 | 64% |
| N.O. CBD-Lwr Garden District | 70130 | 43 | 1% | 49 | 1% | -6 | -12% |
| Lower Coast Algiers | 70131 | 197 | 5% | 177 | 4% | 20 | 11% |
| Slidell | 70458 | 143 | 3% | 112 | 3% | 31 | 28% |
| Slidell | 70460 | 100 | 2% | 122 | 3% | -22 | -18% |
| Slidell | 70461 | 122 | 3% | 107 | 3% | 15 | 14% |
| Subtotal | | 4101 | 76% | 3657 | 68% | 444 | 12% |
| Other Louisiana | | 1205 | 22% | 1251 | 23% | -46 | -4% |
| Total Louisiana | | 5306 | 99% | 4908 | 91% | 398 | |
| Out-of-State | | 71 | 1% | 126 | 2% | -55 | -44% |
| Total | | 5377 | 100% | 5034 | 94% | 343 | 7% |