# **Delgado**Community College

Kenner

**Fall 2003** 



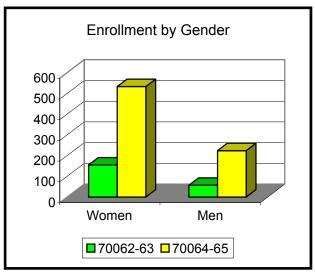
Published on October 21st, 2003 By The Office of Institutional Research

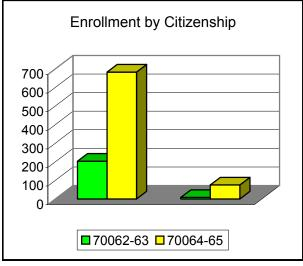
Table of Contents	page no.
Summary	1
Student Demographics by Zip Code Gender Ethnicity Citizenship	2
General Statistics by Zip Code Full-time/Part-time Status Degree Seeking	3
Enrollment by Age and Zip Code	4
Enrollment by Campus and Zip Code	5
Enrollment by Division and Zip Code	6
Admission Status & Classification Enrollment by Zip Code	7
Most Popular Majors	8
Program Enrollment by Zip Code	9

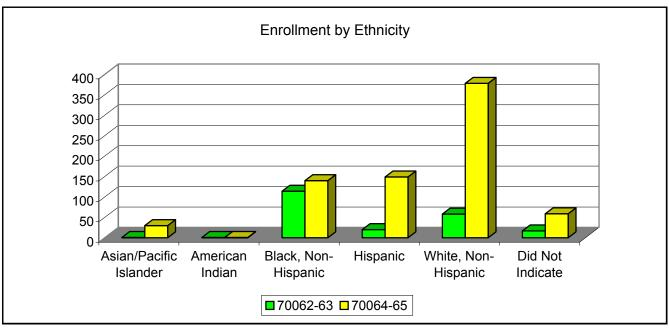
#### **Summary**

- 968 Delgado students live in Kenner zip codes 70062-63(211) and 700064-65(757)
- 95.4% attend City Park campus with 17.8% of them in the Science & Math Division.
- Students from these zip codes account for 9,316 credit hours.
- 45.0% are Caucasian, 26.2% are Black and 17.5% are Hispanic.
- 55.9% of students in the Kenner zip codes are freshmen.
- 56.5% are part-time and 90.5% are seeking degrees.
- 71.9% are under the age of 30.
- 71.1% are women.

# Student Demographics by Zip Code

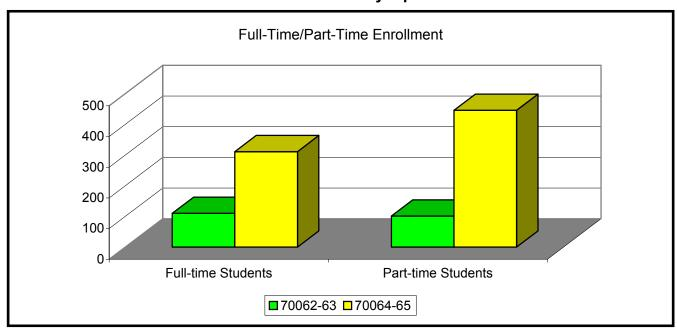


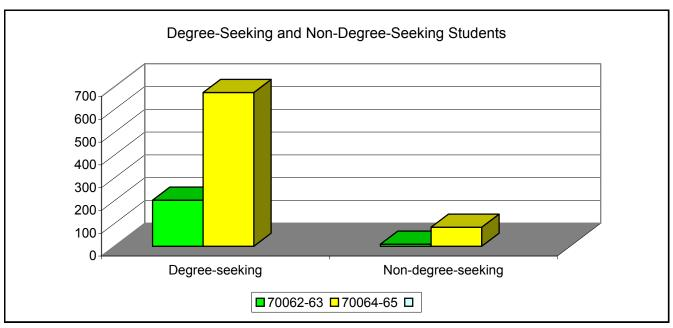




		Fall 2003												
Kenner Zip Code	700	62-63			700	64-65			All	Zips				
	No.	Percent			No.	Percent			No.	Percent				
Women	155	73.5%			533	70.4%			688	71.1%				
Men	57	27.0%			224	29.6%			281	29.0%				
Asian/Pacific Islander	1	0.5%			30	4.0%			31	3.2%				
American Indian	1	0.5%			1	0.1%			2	0.2%				
Black, Non-Hispanic	114	54.0%			140	18.5%			254	26.2%				
Hispanic	20	9.5%			149	19.7%			169	17.5%				
White, Non-Hispanic	58	27.5%			378	49.9%			436	45.0%				
Did Not Indicate	17	8.1%			59	7.8%			76	7.9%				
U.S. Citizens	203	96.2%			682	90.1%			885	91.4%				
Not U.S. Citizens	8	3.8%			75	9.9%			83	8.6%				
Total	211				757				968					

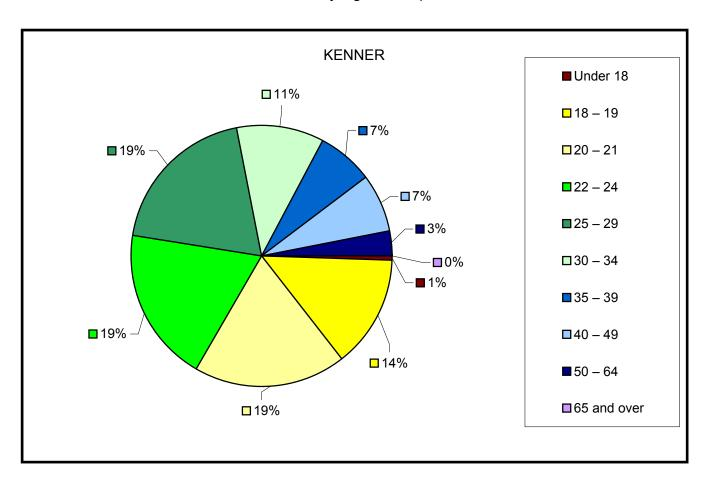
#### **General Statistics by Zip Code**





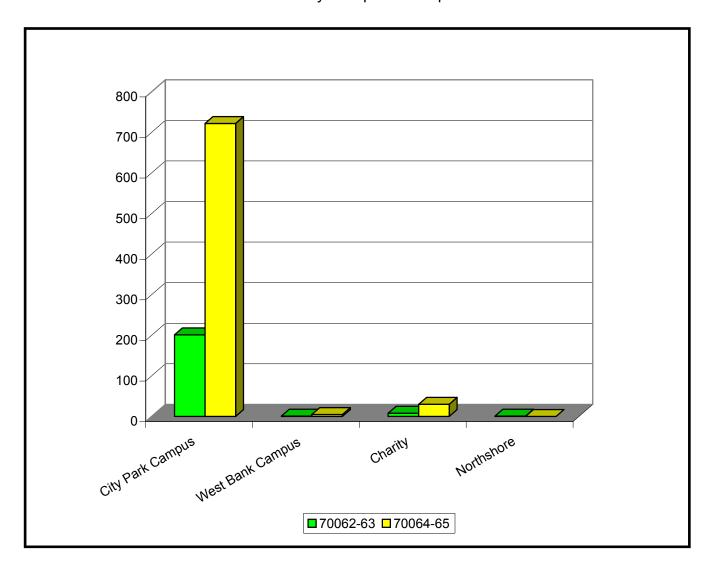
				Fal	2003			
Kenner Zip Code	700	70062-63		70064-65			All	Zips
	No.	Percent		No.	Percent		No.	Percent
Total Credit Enrollment	2119			7197			9316	
Full-time Students	110	52.1%		311	41.1%		421	43.5%
Part-time Students	101	47.9%		446	58.9%		547	56.5%
Degree-seeking	202	95.7%		674	89.0%		876	90.5%
Non-degree-seeking	9	4.3%		83	11.0%		92	9.5%
Total	211			757			968	·

# Enrollment by Age and Zip Code



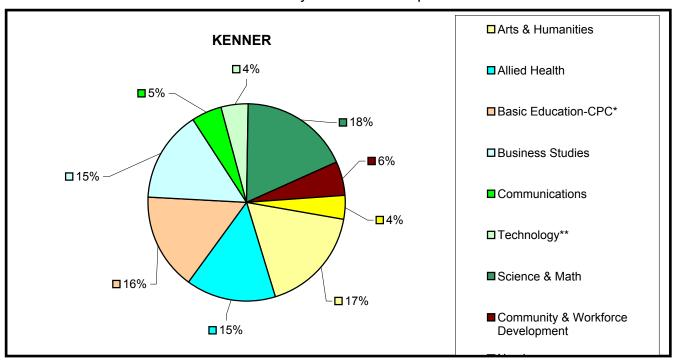
				Fal	1 2003				
Kenner Zip Code	700	62-63	70064-65			A		All Zips	
Age	No.	Percent		No.	Percent		No.	Percent	
Under 18	2	0.9%		3	0.4%		5	0.5%	
18 – 19	32	15.2%		104	13.7%		136	14.0%	
20 – 21	40	19.0%		141	18.6%		181	18.7%	
22 – 24	32	15.2%		155	20.5%		187	19.3%	
25 – 29	39	18.5%		148	19.6%		187	19.3%	
30 – 34	21	10.0%		83	11.0%		104	10.7%	
35 – 39	18	8.5%		51	6.7%		69	7.1%	
40 – 49	22	10.4%		47	6.2%		69	7.1%	
50 – 64	5	2.4%		24	3.2%		29	3.0%	
65 and over	0	0.0%		1	0.1%		1	0.1%	
Total	211			757			968		

# Enrollment by Campus and Zip Code



		Fall 2003										
Kenner Zip Code	700	70062-63 70064-65							All	Zips		
Campus	No.	Percent			No.	Percent			No.	Percent		
City Park Campus	201	95.3%			722	95.4%			923	95.4%		
West Bank Campus	1	0.5%			5	0.7%			6	0.6%		
Charity	8	3.8%			30	4.0%			38	3.9%		
Northshore	1	0.5%			0	0.0%			1	0.1%		
Total	211				757				968			

#### Enrollment by Division and Zip Code



		Fall 2003									
Kenner Zip Code	700	62-63			700	64-65			All	Zips	
City Park - (blue)	No.	Percent			No.	Percent			No.	Percent	
Arts & Humanities	31	15.4%			137	19.0%			168	17.4%	
Allied Health	38	18.9%			103	14.3%			141	14.6%	
Basic Education-CPC*	44	21.9%			110	15.2%			154	15.9%	
Business Studies	28	13.9%			116	16.1%			144	14.9%	
Communications	6	3.0%			42	5.8%			48	5.0%	
Community & Workforce											
Development	17	8.5%			37	5.1%			54	5.6%	
Technology**	4	2.0%			38	5.3%			42	4.3%	
Science & Math	33	16.4%			139	19.3%			172	17.8%	
Campus Total	201	95.3%			722	95.4%			923	95.4%	
West Bank - (red)											
Arts & Sciences	0	0.0%			4	0.0%			4	0.4%	
Business & Technology	0	0.0%			1	0.0%			1	0.1%	
Basic Education-WBC	1	100.0%			0	0.0%			1	0.1%	
Campus Total	1	0.5%			5	0.7%			6	0.6%	
Nursing (yellow)	8	3.8%			30	4.0%			38	3.9%	
Northshore Site***											
Covington	0	0.0%			0	0.0%			0	0.0%	
Slidell	1	100.0%			0	0.0%			1	0.1%	
Site Total	1	0.5%			0	0.0%			1	0.1%	
College Total	211				757				968		

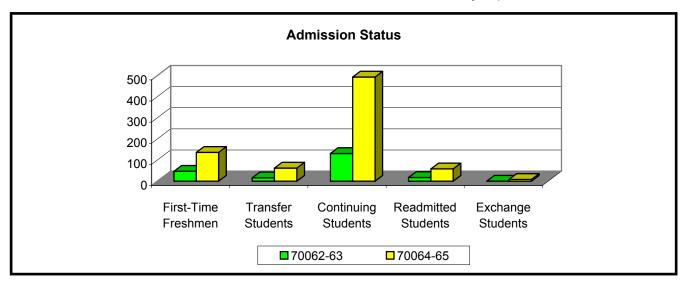
<sup>\*</sup>Basic Education contains non-degree seeking students.

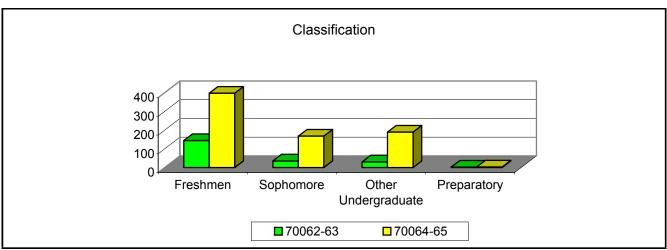
<sup>\*\*</sup>Technology Division was previously Occupational Studies. Programs previously under

Community & Workforce Development were moved to the Technology Division as of Fall 2003.

<sup>\*\*\*</sup>Northshore enrollments were previously reported as a part of City Park.

# Admission Status & Classification Enrollment by Zip Code

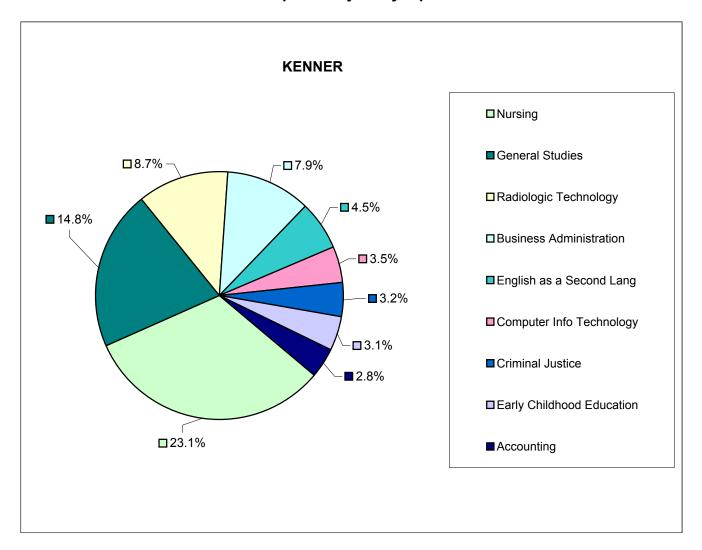




				Fal	2003				
Kenner Zip Code	700	62-63		70064-65			All	All Zips	
Admission Status	No.	Percent		No.	Percent		No.	Percent	
First-Time Freshmen	47	22.3%		136	18.0%		183	18.9%	
Transfer Students	16	7.6%		62	8.2%		78	8.1%	
Continuing Students	131	62.1%		493	65.1%		624	64.5%	
Readmitted Students	17	8.1%		58	7.7%		75	7.7%	
Exchange Students	0	0.0%		8	1.1%		8	0.8%	
Total	211			757			968		

				Fal	2003		
Kenner Zip Code	700	70062-63		70064-65		All	Zips
Classification	No.	Percent		No.	Percent	No.	Percent
Freshmen	144	68.2%		397	52.4%	541	55.9%
Sophomore	35	16.6%		168	22.2%	203	21.0%
Other Undergraduate	30	14.2%		189	25.0%	219	22.6%
Preparatory	2	0.9%		3	0.4%	5	0.5%
Total	211			757		968	

# **Most Popular Majors by Zip Code**



			Fa	II 2003		
Kenner Zip Code	70062-63		70	064-65	Α	II Zips
Program	No.	Percent	No.	Percent	No.	Percent
Nursing	45	21.3%	179	23.6%	224	23.1%
General Studies	29	13.7%	114	15.1%	143	14.8%
Radiologic Technology	17	8.1%	67	8.9%	84	8.7%
Business Administration	21	10.0%	55	7.3%	76	7.9%
English as a Second Lang	6	2.8%	38	5.0%	44	4.5%
Computer Info Technology	6	2.8%	28	3.7%	34	3.5%
Criminal Justice	6	2.8%	25	3.3%	31	3.2%
Early Childhood Education	8	3.8%	22	2.9%	30	3.1%
Accounting	5	2.4%	22	2.9%	27	2.8%
Physical Therapist Assisting	9	4.3%	9	1.2%	18	1.9%

# **Program Enrollment by Zip Code**

			Fa	II 2003		
Kenner Zip Code	700	62-63	700	64-65	A	l Zips
Program	No.	Percent	No.	Percent	No.	Percent
Accounting	5	2.4%	22	2.9%	27	2.8%
Administrative Office Technology			7	0.9%	7	0.7%
Air Conditioning & Refrigeration	1	0.5%			1	0.1%
American Sign Language	1	0.5%	2	0.3%	3	0.3%
Business Administration	21	10.0%	55	7.3%	76	7.9%
Business Training					0	0.0%
Carpentry	1	0.5%			1	0.1%
Computer Info Technology	6		28	3.7%	34	3.5%
Computer Repair	1	0.5%			1	0.1%
CNA					0	0.0%
Computer Networking Tech	3	1.4%	8	1.1%	11	1.1%
Construction Management					0	0.0%
CET - Architechural Tech.			4	0.5%	4	0.4%
CET - Civil Engr Technology	1	0.5%	6	0.8%	7	0.7%
CET - Construction Mgt			1	0.1%	1	0.1%
Criminal Justice	6	2.8%	25	3.3%	31	3.2%
Culinary Arts	2	0.9%	6	0.8%	8	0.8%
Dietetic Technican	2	0.9%	2	0.3%	4	0.4%
Diagnostic Medical Sonography	2	0.9%	9	1.2%	11	1.1%
Dental Hygiene					0	0.0%
Dental Lab Technology			2	0.3%	2	0.2%
Drafting					0	0.0%
Early Childhood Education	8	3.8%	22	2.9%	30	3.1%
Educational Interpreting			4	0.5%	4	0.4%
Electrical Construction					0	0.0%
Elec Electronics Engr Tech			8	1.1%	8	0.8%
Electronics Repair					0	0.0%
Emergency Med Tech			4	0.5%	4	0.4%
EST - Biomedical Equip Repair			3	0.4%	3	0.3%
EST - Computer Repair			2	0.3%	2	0.2%
EST-Electnonics Repair	1	0.5%	2	0.3%	3	0.3%
English as a Second Lang	6	2.8%	38	5.0%	44	4.5%
Food Service Careers			1	0.1%	1	0.1%
Fine Arts			9	1.2%	9	0.9%
Fire Protection Technology			1	0.1%	1	0.1%
Funeral Service Education	1	0.5%	2	0.3%	3	0.3%
General Science	2	0.9%	15	2.0%	17	1.8%
General Studies	29	13.7%	114	15.1%	143	14.8%

# Program Enrollment by Zip Code(cont.)

			Fa	II 2003		
Kenner Zip Code	700	062-63	700	)64-65	A	l Zips
Program	No.	Percent	No.	Percent	No.	Percent
Health Information Technology	7	3.3%	7	0.9%	14	1.4%
Horticulture Technology			3	0.4%	3	0.3%
Hospitality	1	0.5%	5	0.7%	6	0.6%
Interior Design	3	1.4%	6	0.8%	9	0.9%
Industrial Technology - Drafting			3	0.4%	3	0.3%
Ind Tech - Manufacturing					0	0.0%
Legal Secretary			3	0.4%	3	0.3%
Machine Tool Technology			2	0.3%	2	0.2%
Medical Lab Technician	4	1.9%	4	0.5%	8	0.8%
Management	2	0.9%	14	1.8%	16	1.7%
Motor Vehicle Technology	2	0.9%	6	0.8%	8	0.8%
Massage Therapy					0	0.0%
Music	3	1.4%	3	0.4%	6	0.6%
Nuclear Medicine Technology			1	0.1%	1	0.1%
Nursing	45	21.3%	179	23.6%	224	23.1%
Occupational Therapy Assistant	1	0.5%			1	0.1%
Ophthalmic Medical Assistant	1	0.5%			1	0.1%
Performance & Media Art	2	0.9%	9	1.2%	11	1.1%
Pharmacy Technican	5	2.4%	6	0.8%	11	1.1%
Pre-Nursing	2	0.9%	8	1.1%	10	1.0%
Practical Nursing	2	0.9%	6	0.8%	8	0.8%
Physical Therapist Assisting	9	4.3%	9	1.2%	18	1.9%
Radiologic Technology	17	8.1%	67	8.9%	84	8.7%
Respitory Care Technology	3	1.4%	8	1.1%	11	1.1%
Safety & Health Tech			1	0.1%	1	0.1%
Surgical Technology	3	1.4%	5	0.7%	8	0.8%