# Delgado Community College

New Orleans East

# Fall 2003

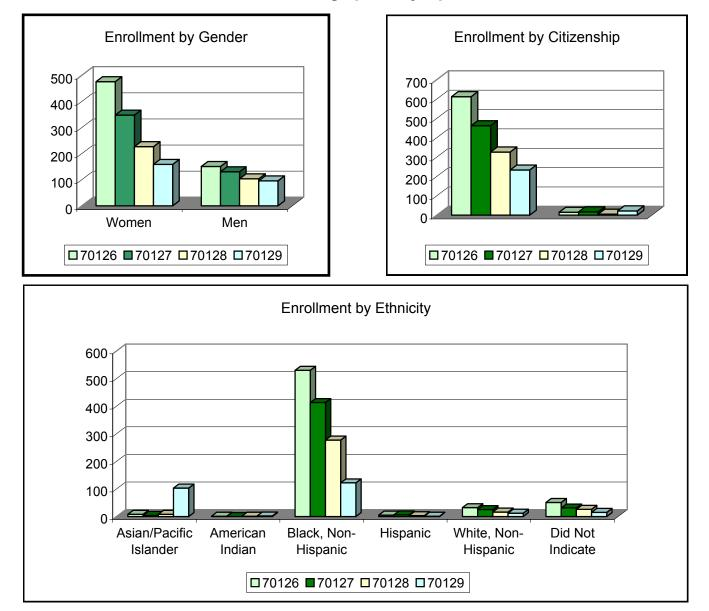


Published on September 22, 2003 By The Office of Institutional Research

### Summary

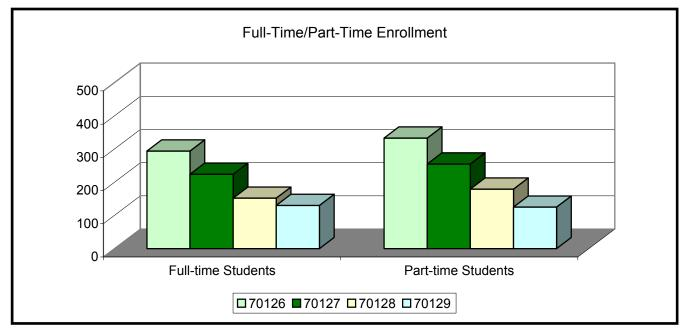
- 1692 Delgado students live in New Orleans East zip codes 70126(627), 70127(479), 70128(331) and 70129(255).
- 71.5% are women and 79.3% are African American.
- Students from these zip codes account for 16,733 enrollment credits.
- 52.7% are part-time and 93.4% are seeking degrees.
- 71.8% are under the age of 30.
- 94% attend City Park campus with 22.3% of them in the Basic Education Division.
- Almost 60% of students from these zip codes are freshmen

Table of Contents	page no.
Summary	
Student Demographics by Zip Code Gender Ethnicity Citizenship	1
General Statistics by Zip Code Full-time/Part-time Status Degree Seeking	2
Enrollment by Age and Zip Code	3
Enrollment by Campus and Zip Code	4
Enrollment by Division and Zip Code	5
Admission Status & Classification Enrollment by Zip Code	6
Most Popular Majors	7
Program Enrollment by Zip Code	8

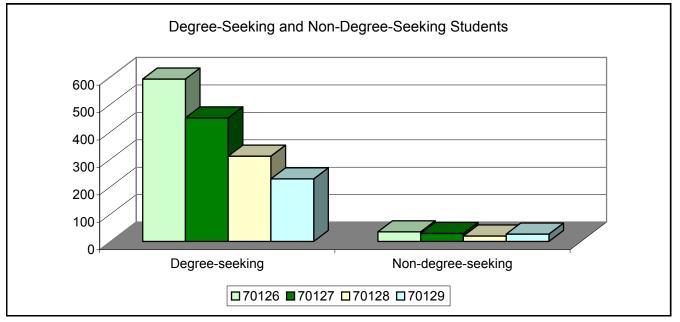


#### Student Demographics by Zip Code

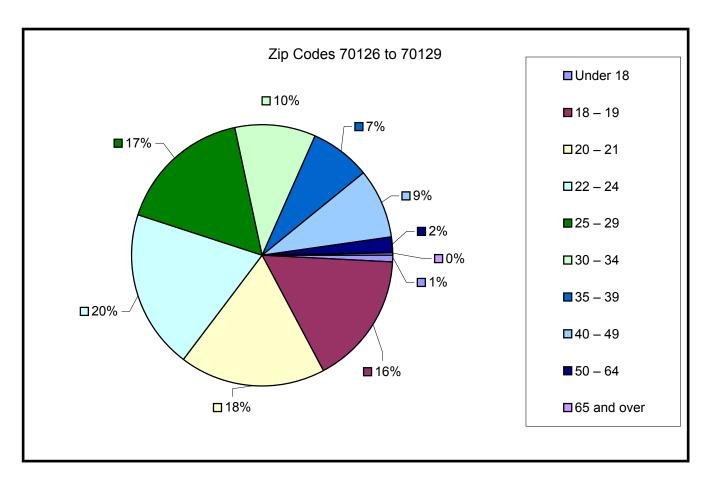
					Fall	2003				
N.O. East Zip Code	Zip Code 70126		7(	0127	70	0128	70	0129	All	Zips
	No.	Percent	No.	Percent	No.	Percent	No.	Percent	No.	Percent
Women	476	76%	348	73%	227	69%	159	62%	1210	71.5%
Men	151	24%	131	27%	104	31%	96	38%	482	28.5%
Asian/Pacific Islander	8	1%	4	1%	8	2%	103	40%	123	7.3%
American Indian	1	0%	0	0%	1	0%	2	1%	4	0.2%
Black, Non-Hispanic	530	85%	413	86%	277	84%	122	48%	1342	79.3%
Hispanic	5	1%	6	1%	3	1%	1	0%	15	0.9%
White, Non-Hispanic	32	5%	25	5%	16	5%	12	5%	85	5.0%
Did Not Indicate	51	8%	31	6%	26	8%	15	6%	123	7.3%
U.S. Citizens	612	98%	462	96%	326	98%	233	91%	1633	96.5%
Not U.S. Citizens	15	2%	17	4%	5	2%	22	9%	59	3.5%
Total	627		479		331		255		1692	



#### **General Statistics by Zip Code**



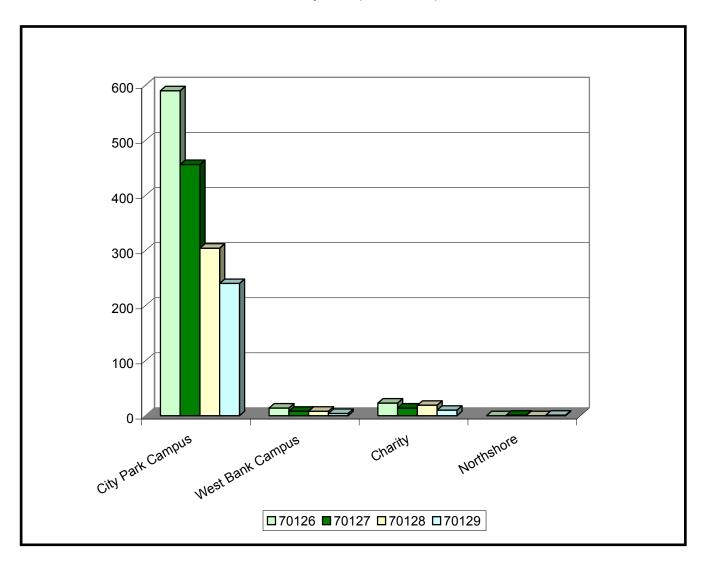
		Fall 2003													
N.O. East Zip Code	70	70126		70127		)128	70	0129	All	Zips					
	No.	Percent	No.	Percent	No.	Percent	No.	Percent	No.	Percent					
Total Credit Enrollment	6158		4694		3217		2664		16733						
Full-time Students	294	47%	224	47%	152	46%	130	51%	800	47.3%					
Part-time Students	333	53%	255	53%	179	54%	125	49%	892	52.7%					
Degree-seeking	592	94%	450	94%	311	94%	228	89%	1581	93.4%					
Non-degree-seeking	35	6%	29	6%	20	6%	27	11%	111	6.6%					
Total	627		479		331		255		1692						



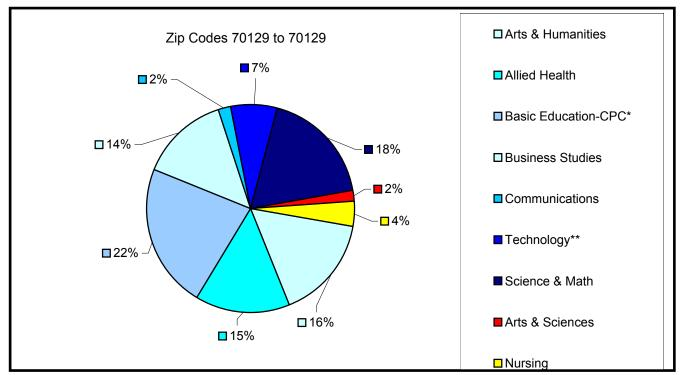
Enrollment by Age and Zip Code

					Fal	2003				
N.O. East Zip Code	7(	0126	7(	0127	70	0128	70	0129	All	Zips
Age	No.	Percent	No.	Percent	No.	Percent	No.	Percent	No.	Percent
Under 18	6	1%	3	1%	1	0%	5	2%	15	0.9%
18 – 19	105	22%	72	15%	62	19%	38	15%	277	16.4%
20 – 21	109	23%	81	17%	63	19%	51	20%	304	18.0%
22 – 24	113	24%	107	22%	54	16%	60	24%	334	19.7%
25 – 29	105	22%	79	16%	52	16%	48	19%	284	16.8%
30 – 34	62	13%	48	10%	35	11%	23	9%	168	9.9%
35 – 39	49	10%	43	9%	21	6%	13	5%	126	7.4%
40 – 49	66	14%	34	7%	31	9%	14	5%	145	8.6%
50 – 64	12	3%	11	2%	9	3%	2	1%	34	2.0%
65 and over	0	0%	1	0%	3	1%	1	0%	5	0.3%
Total	627		479		331		255		1692	

Enrollment by Campus and Zip Code



		Fall 2003										
N.O. East Zip Code	70	70126		0127	70	0128	7(	0129	All Zips			
Campus	No.	Percent	No.	Percent	No.	Percent	No.	Percent	No.	Percent		
City Park Campus	590	94%	456	95%	304	92%	240	94%	1590	94.0%		
West Bank Campus	14	2%	8	2%	8	2%	4	2%	34	2.0%		
Charity	23	4%	14	3%	19	6%	10	4%	66	3.9%		
Northshore	0	0%	1	0%	0	0%	1	0%	2	0.1%		
Total	627		479		331		255		1692			



#### Enrollment by Division and Zip Code

		Fall 2003											
N.O. East Zip Code	70	0126	7(	0127	7(	0128	7(	0129	Al	Zips			
City Park - (blue)	No.	Percent	No.	Percent	No.	Percent	No.	Percent	No.	Percent			
Arts & Humanities	104	18%	74		62	20%	30	13%	270	16.0%			
Allied Health	73	12%	73	16%	42	14%	60	25%	248	14.7%			
Basic Education-CPC*	146	25%	108	24%	76	25%	48	20%	378	22.3%			
Business Studies	100	17%	67	15%	39	13%	25	10%	231	13.7%			
Communications	5	1%	13	3%	5	2%	11	5%	34	2.0%			
Community & Workforce													
Development	3	1%	0	0%	0	0%	0	0%	3	0.2%			
Technology**	49	8%	24	5%	24	8%	25	10%	122	7.2%			
Science & Math	110	19%	97	21%	56	18%	41	17%	304	18.0%			
Campus Total	590	94%	456	95%	304	92%	240	94%	1590	94.0%			
West Bank - (red)													
Arts & Sciences	13	93%	4	50%	7	88%	2	50%	26	1.5%			
Business & Technology	1	7%	3	38%	0	0%	1	25%	5	0.3%			
Basic Education-WBC	0	0%	1	13%	1	13%	1	25%	3	0.2%			
Campus Total	14	2%	8	2%	8	2%	4	2%	34	2.0%			
Nursing (yellow)	23	4%	14	3%	19	6%	10	4%	66	3.9%			
Northshore Site***													
Covington	0	0%	0	0%	0	0%	0	0%	0	0.0%			
Slidell	0	0%	1	100%	0	0%	1	100%	2	0.1%			
Site Total	0	0%	1	0%	0	0%	1	0%	2	0.1%			
College Total	627		479		331		255		1692				


\*Basic Education contains non-degree seeking students.

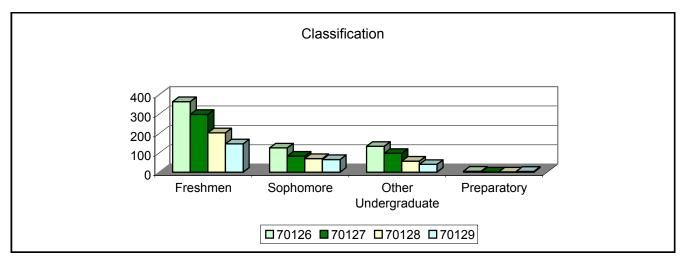
\*\*Technology Division was previously Occupational Studies. Programs previously under

Community & Workforce Development were moved to the Technology Division as of Fall 2003.

\*\*\*Northshore enrollments were previously reported as a part of City Park.

### Admission Status & Classification Enrollment by Zip Code



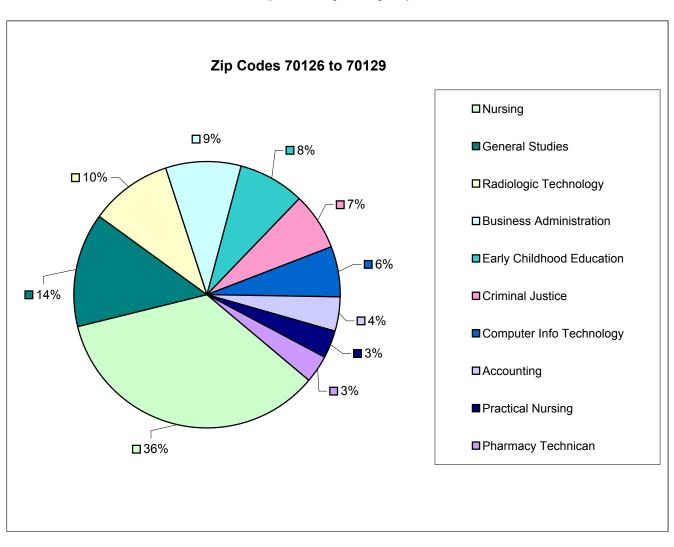


		Fall 2003												
N.O. East Zip Code	7(	70126		70127		0128	70	0129	All	Zips				
Admission Status*	No.	Percent	No.	Percent	No.	Percent	No.	Percent	No.	Percent				
First-Time Freshmen		0%		0%		0%		0%	0	0.0%				
Transfer Students		0%		0%		0%		0%	0	0.0%				
Continuing Students		0%		0%		0%		0%	0	0.0%				
Readmitted Students		0%		0%		0%		0%	0	0.0%				
Exchange Students		0%		0%		0%		0%	0	0.0%				
Total	0		0		0		0		0					

\* statistics not available

		Fall 2003										
N.O. East Zip Code	70	)126	7(	)127	70	)128	70	0129	All	Zips		
Classification	No.	Percent	No.	Percent	No.	Percent	No.	Percent	No.	Percent		
Freshmen	364	58%	298	62%	203	61%	146	57%	1011	59.8%		
Sophomore	125	20%	83	17%	70	21%	65	25%	343	20.3%		
Other Undergraduate	133	21%	97	20%	57	17%	40	16%	327	19.3%		
Preparatory	5	1%	1	0%	1	0%	4	2%	11	0.7%		
Total	627		479		331		255		1692			

September 26, 2003



# Most Popular Majors by Zip Code

					Fa	II 2003				
N.O. East Zip Code	7	70126		70127		70128		70129		ll Zips
Program	No.	Percent								
Nursing	145	23.1%	125	26.1%	87	26.1%	44	17.3%	401	23.7%
General Studies	60	9.6%	40	8.4%	31	9.3%	25	9.8%	156	9.2%
Radiologic Technology	31	4.9%	34	7.1%	24	7.2%	25	9.8%	114	6.7%
Business Administration	41	6.5%	34	7.1%	18	5.4%	13	5.1%	106	6.3%
Early Childhood Education	36	5.7%	22	4.6%	25	7.5%	8	3.1%	91	5.4%
Criminal Justice	33	5.3%	22	4.6%	17	5.1%	8	3.1%	80	4.7%
Computer Info Technology	24	3.8%	20	4.2%	17	5.1%	8	3.1%	69	4.1%
Accounting	23	3.7%	14	2.9%	7	2.1%	4	1.6%	48	2.8%
Practical Nursing	19	3.0%	9	1.9%	6	1.8%	5	2.0%	39	2.3%
Pharmacy Technican	13	2.1%	11	2.3%	4	1.2%	10	3.9%	38	2.2%

### Program Enrollment by Zip Code

[					Fa	II 2003				
N.O. East Zip Code	7	0126	7	0127	7	0128	7	0129	Α	l Zips
Program	No.	Percent								
Accounting	23	3.7%	14	2.9%	7	2.1%	4	1.6%	48	2.8%
Administrative Office Technology	9	1.4%	2	0.4%	1	0.3%	1	0.4%	13	0.8%
Air Conditioning & Refrigeration	1		1	0.2%	1				3	0.2%
American Sign Language			3	0.6%					3	0.2%
Business Administration	41	6.5%	34	7.1%	18	5.4%	13	5.1%	106	6.3%
Business Training									0	0.0%
Carpentry									0	0.0%
Computer Info Technology	24	3.8%	20	4.2%	17	5.1%	8	3.1%	69	4.1%
Computer Repair	3	0.5%	1	0.2%			1	0.4%	5	0.3%
CNA									0	0.0%
Computer Networking Tech	16	2.6%	7	1.5%	8	2.4%	5	2.0%	36	2.1%
Construction Management	1	0.2%							1	0.1%
CET - Architechural Tech.	6	1.0%	2	0.4%			1	0.4%	9	0.5%
CET - Civil Engr Technology	2	0.3%					1	0.4%	3	0.2%
CET - Construction Mgt			1	0.2%					1	0.1%
Criminal Justice	33	5.3%	22	4.6%	17	5.1%	8	3.1%	80	4.7%
Culinary Arts	10	1.6%	4	0.8%	4	1.2%	1	0.4%	19	1.1%
Dietetic Technican	2	0.3%							2	0.1%
Diagnostic Medical Sonography			1	0.2%	1	0.3%			2	0.1%
Dental Hygiene	1	0.2%					1	0.4%	2	0.1%
Dental Lab Technology	2	0.3%			1	0.3%	1	0.4%	4	0.2%
Drafting			2	0.4%			3	1.2%	5	0.3%
Early Childhood Education	36	5.7%	22	4.6%	25	7.5%	8	3.1%	91	5.4%
Educational Interpreting	1	0.2%	2	0.4%	2	0.6%	3	1.2%	8	0.5%
Electrical Construction	2	0.3%							2	0.1%
Elec Electronics Engr Tech	11	1.8%	5	1.0%	2	0.6%	4	1.6%	22	1.3%
Electronics Repair			1	0.2%	1	0.3%			2	0.1%
Emergency Med Tech	5	0.8%	5	1.0%					10	0.6%
EST - Biomedical Equip Repair	2	0.3%	2	0.4%			6	2.4%	10	0.6%
EST - Computer Repair					3	0.9%	1	0.4%	4	0.2%
EST-Electnonics Repair	2	0.3%			1	0.3%	1	0.4%	4	0.2%
English as a Second Lang	4		9	1.9%	3	0.9%	10	3.9%	26	1.5%
Food Service Careers							1	0.4%	1	0.1%
Fine Arts	2	0.3%	5	1.0%	3	0.9%	1	0.4%	11	0.7%
Fire Protection Technology	8	1.3%	7	1.5%	4	1.2%	4	1.6%	23	1.4%
Funeral Service Education	6	1.0%	5	1.0%	3	0.9%	3	1.2%	17	1.0%
General Science	11	1.8%	9	1.9%	5	1.5%	10	3.9%	35	2.1%
General Studies	60	9.6%	40	8.4%	31	9.3%	25	9.8%	156	9.2%

					Fa	II 2003				
N.O. East Zip Code	7	0126	7	0127	7	0128	7	0129	A	l Zips
Program	No.	Percent								
Health Information Technology	12	1.9%	10	2.1%	4	1.2%	5	2.0%	31	1.8%
Horticulture Technology							1	0.4%	1	0.1%
Hospitality	3	0.5%	7	1.5%			1	0.4%	11	0.7%
Interior Design	2	0.3%			2	0.6%	1	0.4%	5	0.3%
Industrial Technology - Drafting	3	0.5%	2	0.4%	2	0.6%	1	0.4%	8	0.5%
Ind Tech - Manufacturing									0	0.0%
Legal Secretary	5	0.8%	1	0.2%	2	0.6%	1	0.4%	9	0.5%
Machine Tool Technology	1	0.2%							1	0.1%
Medical Lab Technician	10	1.6%	4	0.8%	5	1.5%	7	2.7%	26	1.5%
Management	12	1.9%	7	1.5%	5	1.5%	4	1.6%	28	1.7%
Motor Vehicle Technology	3	0.5%	7	1.5%	4	1.2%	3	1.2%	17	1.0%
Massage Therapy									0	0.0%
Music	8	1.3%	3	0.6%	7	2.1%			18	1.1%
Nuclear Medicine Technology	1	0.2%	3	0.6%	1	0.3%	1	0.4%	6	0.4%
Nursing	139	22.2%	122	25.5%	85	25.5%	42	16.5%	388	22.9%
Occupational Therapy Assistant			1	0.2%			2	0.8%	3	0.2%
Ophthalmic Medical Assistant					1	0.3%			1	0.1%
Performance & Media Art	8	1.3%	5	1.0%	3	0.9%	2	0.8%	18	1.1%
Pharmacy Technican	13	2.1%	11	2.3%	4	1.2%	10	3.9%	38	2.2%
Pre-Nursing	6	1.0%	3	0.6%	2	0.6%	2	0.8%	13	0.8%
Practical Nursing	19	3.0%	9	1.9%	6	1.8%	5	2.0%	39	2.3%
Physical Therapist Assisting	10	1.6%	10	2.1%	6	1.8%	7	2.7%	33	2.0%
Radiologic Technology	31	4.9%	34	7.1%	24	7.2%	25	9.8%	114	6.7%
Respitory Care Technology	7	1.1%	6	1.3%	6	1.8%	3	1.2%	22	1.3%
Safety & Health Tech	1	0.2%			1	0.3%			2	0.1%
Surgical Technology	9	1.4%	8	1.7%	3	0.9%	7	2.7%	27	1.6%

# Program Enrollment by Zip Code(cont.)