

## Office of Research & Planning

## **Summer 2021 Semester**

## 7th-Day Enrollment Report

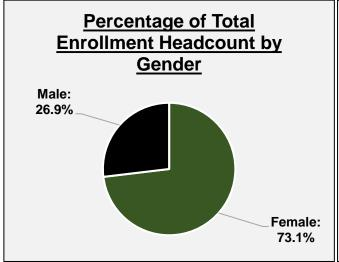


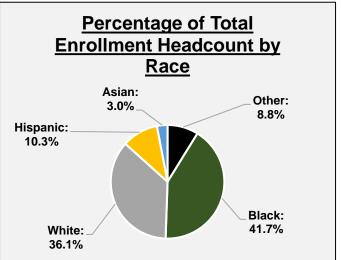
Source: 7th-Day Preliminary Census for Summer 2021 Semester

## **Table of Contents**

| Summer 202         | 21 Semester 7th-Day Enrollment Headcount by Race, Gender            | 2         |
|--------------------|---|-----------|
| Summer 202         | 21 Semester 7th-Day Enrollment Headcount by Age Group               | 3         |
| Summer 202         | 21 Semester 7th-Day Enrollment Headcount by Full-Time/Part-Time Sta | tus 4     |
| Summer 202<br>Site | 21 Semester 7th-Day Enrollment Headcount by Primary Campus/Instruc  | itional 5 |
| Summer 202         | 21 Semester 7th-Day Enrollment Headcount by Admission Status        | 6         |
| Summer 202         | 21 Semester 7th-Day Enrollment Headcount by Student Level           | 6         |
| Summer 202         | 21 Semester 7th-Day Enrollment by Course Location                   | 7         |
| Summer 202         | 21 Semester 7th-Day Course Seat Enrollment by Degree/Credential Tra | ck 7      |
| Summer 202         | 21 Semester 7th-Day Enrollment Headcount by Division                | 8         |
| Summer 202         | 21 Semester 7th-Day Enrollment Headcount, Top 20 Declared Majors    | 9         |
| Summer 202         | 21 Semester 7th-Day Enrollment Headcount by Declared Major          | 10        |

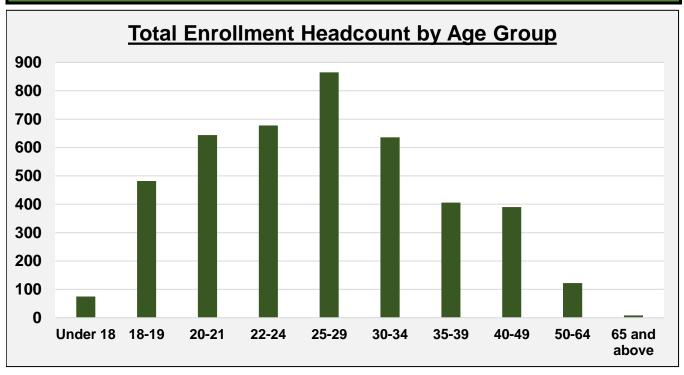
### Summer 2021 Semester 7th-Day Enrollment Headcount by Race, Gender





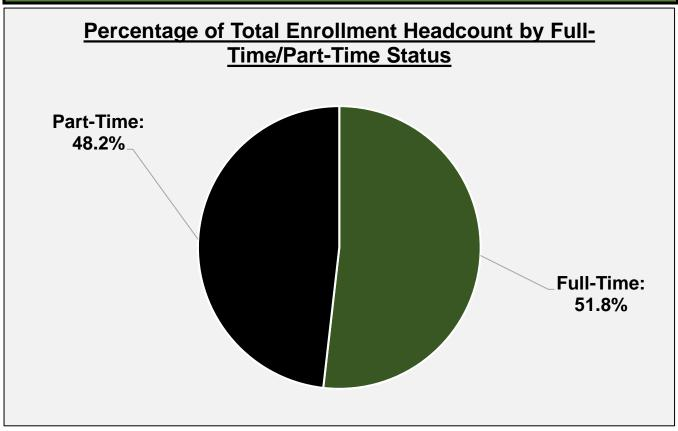
|                                  | Total |                   | Female           |                   | Male             |                   |
|----------------------------------|-------|-------------------|------------------|-------------------|------------------|-------------------|
| <u>Race</u>                      | Head- | % of Total        |                  | % of Total        |                  | % of Total        |
|                                  | count | <b>Enrollment</b> | <u>Headcount</u> | <u>Enrollment</u> | <u>Headcount</u> | <b>Enrollment</b> |
| Asian                            | 129   | 3.0%              | 80               | 1.9%              | 49               | 1.1%              |
| American Indian/Alaskan Native   | 16    | 0.4%              | 10               | 0.2%              | 6                | 0.1%              |
| Black                            | 1797  | 41.7%             | 1406             | 32.7%             | 391              | 9.1%              |
| Hispanic                         | 445   | 10.3%             | 319              | 7.4%              | 126              | 2.9%              |
| Native Hawaiian/Pacific Islander | 98    | 2.3%              | 69               | 1.6%              | 29               | 0.7%              |
| White                            | 1555  | 36.1%             | 1062             | 24.7%             | 493              | 11.4%             |
| Foreign/Nonresident Alien        | 44    | 1.0%              | 35               | 0.8%              | 9                | 0.2%              |
| Two or More Races                | 28    | 0.7%              | 21               | 0.5%              | 7                | 0.2%              |
| Race/Ethnicity Unknown           | 194   | 4.5%              | 146              | 3.4%              | 48               | 1.1%              |
| Total                            | 4306  | 100.0%            | 3148             | 73.1%             | 1158             | 26.9%             |

Summer 2021 Semester 7th-Day Enrollment Headcount by Age Group



|              | Head-        | % of Total        |
|--------------|--------------|-------------------|
| Age Group    | <u>count</u> | <u>Enrollment</u> |
| Under 18     | 75           | 1.7%              |
| 18-19        | 482          | 11.2%             |
| 20-21        | 644          | 15.0%             |
| 22-24        | 678          | 15.7%             |
| 25-29        | 865          | 20.1%             |
| 30-34        | 636          | 14.8%             |
| 35-39        | 406          | 9.4%              |
| 40-49        | 390          | 9.1%              |
| 50-64        | 122          | 2.8%              |
| 65 and above | 8            | 0.2%              |
| Total        | 4306         | 100.0%            |

## Summer 2021 Semester 7th-Day Enrollment Headcount by Full-Time/Part-Time Status

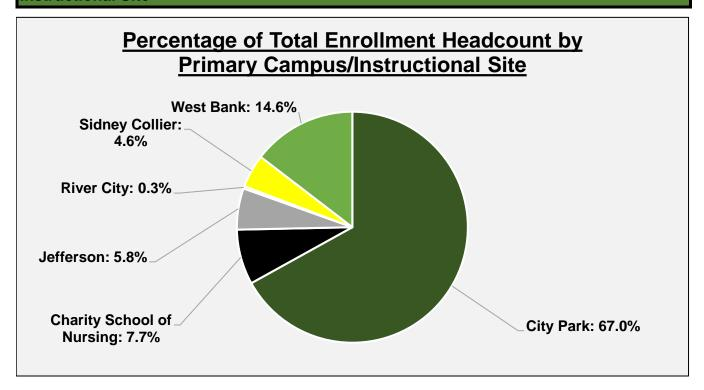


|                                    | Head-        | % of Total        |            | % of Total |
|------------------------------------|--------------|-------------------|------------|------------|
| <u>Status</u>                      | <u>count</u> | <u>Enrollment</u> | <u>SCH</u> | <u>SCH</u> |
| Full-Time* (6+ credit hours)       | 2231         | 51.8%             | 16494      | 72.8%      |
| Part-Time (5 credit hours or less) | 2075         | 48.2%             | 6174       | 27.2%      |
| Total                              | 4306         | 100.0%            | 22668      | 100.0%     |

<sup>\*</sup>Full-Time during a summer semester is considered to be six (6) credit hours, whereas during fall or spring semesters twelve (12) credit hours is considered full-time.

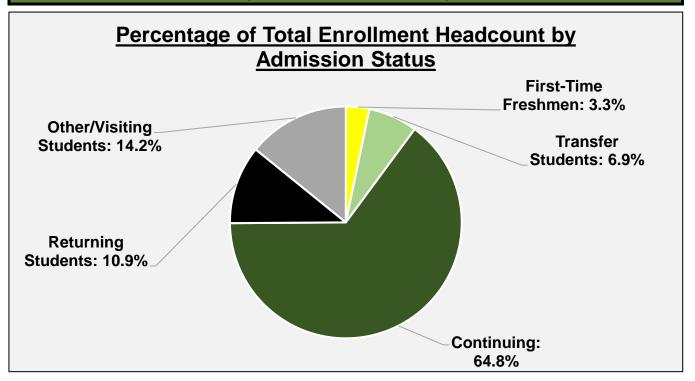
| Full-Time Equivalents (FTE) |                 |
|-----------------------------|-----------------|
| (Based on 6-Credit Hour     | Total SCH / 6 = |
| Measure for Summer          | 3778.0 FTE      |
| Semester)                   |                 |

# Summer 2021 Semester 7th-Day Enrollment Headcount by Primary Campus/Instructional Site



|                           | Head-        |            |
|---------------------------|--------------|------------|
| Campus/Instructional Site | <u>count</u> | % of Total |
| City Park                 | 2883         | 67.0%      |
| Charity School of Nursing | 332          | 7.7%       |
| Jefferson                 | 249          | 5.8%       |
| River City                | 14           | 0.3%       |
| Sidney Collier            | 200          | 4.6%       |
| West Bank                 | 628          | 14.6%      |
| Total                     | 4306         | 100%       |

### Summer 2021 Semester 7th-Day Enrollment Headcount by Admission Status



|                         | Head-        |            |
|-------------------------|--------------|------------|
| Admission Status        | <u>count</u> | % of Total |
| First-Time Freshmen     | 141          | 3.3%       |
| Transfer Students       | 295          | 6.9%       |
| Continuing Students     | 2789         | 64.8%      |
| Returning Students      | 471          | 10.9%      |
| Other/Visiting Students | 610          | 14.2%      |
| Total                   | 4306         | 100.0%     |

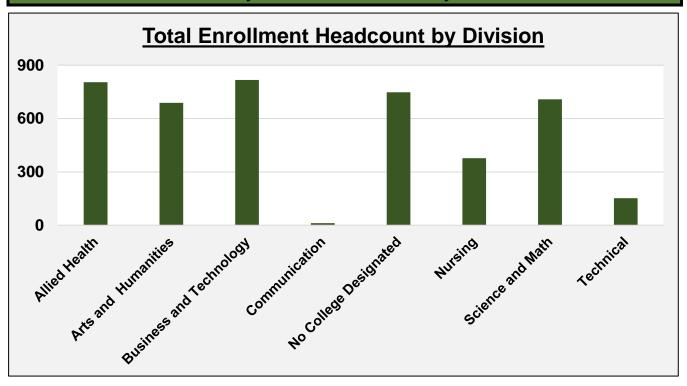
| Summer 2021 Semester 7th-Day Enrollment Headcount by Student Level |              |            |  |  |
|--|--------------|------------|--|--|
|  | <u>Head-</u> |            |  |  |
| Student Level  | <u>count</u> | % of Total |  |  |
| Freshman   | 1383         | 32.1%      |  |  |
| Sophomore  | 1008         | 23.4%      |  |  |
| Other Undergraduate  | 1859         | 43.2%      |  |  |
| Preparatory  | 56           | 1.3%       |  |  |
| Total  | 4306         | 100.0%     |  |  |

| Summer 2021 Semester 7th-Day Enrollment by Course Section Location* |              |                   |            |            |
|---|--------------|-------------------|------------|------------|
|   | <u>Head-</u> | % of Total        |            | % of Total |
| Campus/Instructional Site   | <u>count</u> | <u>Enrollment</u> | <u>SCH</u> | <u>SCH</u> |
| City Park   | 595          | 12.5%             | 2505       | 11.1%      |
| Charity School of Nursing   | 96           | 2.0%              | 388        | 1.7%       |
| Off-site  | 1            | 0.0%              | 2          | 0.0%       |
| Online  | 3704         | 77.8%             | 18310      | 80.8%      |
| Jefferson   | 112          | 2.4%              | 633        | 2.8%       |
| River City  | 6            | 0.1%              | 18         | 0.1%       |
| Sidney Collier  | 144          | 3.0%              | 581        | 2.6%       |
| West Bank   | 104          | 2.2%              | 231        | 1.0%       |
| Total   | 4762         | 100.0%            | 22668      | 100.0%     |

<sup>\*</sup>Counts the number of unique (unduplicated) students served at each campus/site. Therefore, the total is higher than overall college enrollment.

| Summer 2021 Semester 7th-Day Course Seat Enrollment by Degree/Credential Track |                       |            |  |
|--|-----------------------|------------|--|
| Degree/Credential Track  | <u>Head-</u><br>count | % of Total |  |
| Associate  | 2922                  | 67.9%      |  |
| Post-Associate Certificate   | 77                    | 1.8%       |  |
| Technical Diploma  | 216                   | 5.0%       |  |
| Certificate (of Technical Studies/<br>Applied Science/General Studies)         | 322                   | 7.5%       |  |
| Career and Technical Certificate (CTC)   | 21                    | 0.5%       |  |
| Non-Degree-Seeking   | 676                   | 15.7%      |  |
| Degree/Credential Track  |                       |            |  |
| Undecided  | 72                    | 1.7%       |  |
| Total  | 4306                  | 100.0%     |  |

### Summer 2021 Semester 7th-Day Enrollment Headcount by Division



| <u>Division</u>         | <u>Head-</u><br>count | % of Total<br>Enrollment |
|-------------------------|-----------------------|--------------------------|
| Allied Health           | 804                   | 18.7%                    |
| Arts and Humanities     | 688                   | 16.0%                    |
| Business and Technology | 817                   | 19.0%                    |
| Communication           | 12                    | 0.3%                     |
| No College Designated   | 748                   | 17.4%                    |
| Nursing                 | 377                   | 8.8%                     |
| Science and Math        | 708                   | 16.4%                    |
| Technical               | 152                   | 3.5%                     |
| Total                   | 4306                  | 100.0%                   |

| Summer 2021 Semester 7th-Day Enrollment, Top 20 |                  |                   |  |  |  |
|---|------------------|-------------------|--|--|--|
| Declared Majors*                                |                  |                   |  |  |  |
|   |                  | % of Total        |  |  |  |
| <u>Major</u>                                    | <u>Headcount</u> | <u>Enrollment</u> |  |  |  |
| 1. Nursing                                      | 929              | 21.6%             |  |  |  |
| 2. General Studies                              | 323              | 7.5%              |  |  |  |
| Radiologic Technology                           | 221              | 5.1%              |  |  |  |
| 4. Business & Management                        | 192              | 4.5%              |  |  |  |
| 5. Business Administration                      | 140              | 3.3%              |  |  |  |
| Practical Nursing                               | 135              | 3.1%              |  |  |  |
| 7. Accounting                                   | 126              | 2.9%              |  |  |  |
| 8. Criminal Justice                             | 81               | 1.9%              |  |  |  |
| 9. Louisiana Transfer Associate of Science      | 79               | 1.8%              |  |  |  |
| 10. Physical Therapist Assistant                | 78               | 1.8%              |  |  |  |
| 11. Louisiana Transfer Associate of Arts        | 76               | 1.8%              |  |  |  |
| 12. Computer Information Technology             | 73               | 1.7%              |  |  |  |
| 13. Surgical Technology                         | 63               | 1.5%              |  |  |  |
| 14. Care and Dev. of Young Children             | 55               | 1.3%              |  |  |  |
| 15. Medical Coding                              | 55               | 1.3%              |  |  |  |
| 16. Respiratory Care Technology                 | 51               | 1.2%              |  |  |  |
| 17. Veterinary Technology                       | 50               | 1.2%              |  |  |  |
| 18. Culinary Arts & Occupations                 | 45               | 1.0%              |  |  |  |
| 19. Occupational Therapy Assistant              | 42               | 1.0%              |  |  |  |
| 20. Diagnostic Medical Sonography               | 42               | 1.0%              |  |  |  |

<sup>\*</sup>Does not distinguish pre-majors from active majors.

| Major         CIP Code         Head-count Enrolln           Accounting         520302         126         2.99           American Sign Lang Interpreter         161603         12         0.39           Architectural Design Constr. Tech.         150101         23         0.59           AutoCAD         151301         5         0.19           Banking and Lending Assistant         520803         1         0.02           Barber-Styling         120402         25         0.69           Business & Management         520201         192         4.59           Business Administration         520101         140         3.39           Care and Dev. Of Young Children         190709         55         1.39           Certified Nursing Assistant         510902         3         0.19           Child Development Associate (CDA)         190709         2         0.05           Civil Constr. Appl. Engineering Tech.         150201         15         0.39           Cloud Computing         110902         5         0.19           Computer Electronics Service         470199         5         0.19           Computer Network Technology         110901         20         0.59                           |
|--|
| Major         CIP Code         count         Enrolln           Accounting         520302         126         2.99           American Sign Lang Interpreter         161603         12         0.39           Architectural Design Constr. Tech.         150101         23         0.59           AutoCAD         151301         5         0.19           Banking and Lending Assistant         520803         1         0.02           Barber-Styling         120402         25         0.69           Business & Management         520201         192         4.59           Business Administration         520101         140         3.39           Care and Dev. Of Young Children         190709         55         1.39           Certified Nursing Assistant         510902         3         0.19           Child Development Associate (CDA)         190709         2         0.05           Civil Constr. Appl. Engineering Tech.         150201         15         0.39           Cloud Computing         110902         5         0.19           Computer Electronics Service         470199         5         0.19           Computer Network Technology         110901         20         0.59                        |
| Accounting         520302         126         2.99           American Sign Lang Interpreter         161603         12         0.39           Architectural Design Constr. Tech.         150101         23         0.59           AutoCAD         151301         5         0.19           Banking and Lending Assistant         520803         1         0.02           Barber-Styling         120402         25         0.69           Business & Management         520201         192         4.59           Business Administration         520101         140         3.39           Care and Dev. Of Young Children         190709         55         1.39           Certified Nursing Assistant         510902         3         0.19           Child Development Associate (CDA)         190709         2         0.05           Civil Constr. Appl. Engineering Tech.         150201         15         0.39           Cloud Computing         110902         5         0.19           Computer Electronics Service         470199         5         0.19           Computer Information Technology         110301         73         1.79           Computer Network Technology         110901         20         0.59 </td |
| American Sign Lang Interpreter         161603         12         0.39           Architectural Design Constr. Tech.         150101         23         0.59           AutoCAD         151301         5         0.19           Banking and Lending Assistant         520803         1         0.02           Barber-Styling         120402         25         0.69           Business & Management         520201         192         4.59           Business Administration         520101         140         3.39           Care and Dev. Of Young Children         190709         55         1.39           Certified Nursing Assistant         510902         3         0.19           Child Development Associate (CDA)         190709         2         0.05           Civil Constr. Appl. Engineering Tech.         150201         15         0.39           Cloud Computing         110902         5         0.19           Computer Electronics Service         470199         5         0.19           Computer Information Technology         110301         73         1.79           Computer Network Technology         110901         20         0.59   |
| Architectural Design Constr. Tech.         150101         23         0.59           AutoCAD         151301         5         0.19           Banking and Lending Assistant         520803         1         0.02           Barber-Styling         120402         25         0.69           Business & Management         520201         192         4.59           Business Administration         520101         140         3.39           Care and Dev. Of Young Children         190709         55         1.39           Certified Nursing Assistant         510902         3         0.19           Child Development Associate (CDA)         190709         2         0.05           Civil Constr. Appl. Engineering Tech.         150201         15         0.39           Cloud Computing         110902         5         0.19           Computer Electronics Service         470199         5         0.19           Computer Information Technology         110301         73         1.79           Computer Network Technology         110901         20         0.59   |
| AutoCAD         151301         5         0.19           Banking and Lending Assistant         520803         1         0.02           Barber-Styling         120402         25         0.69           Business & Management         520201         192         4.59           Business Administration         520101         140         3.39           Care and Dev. Of Young Children         190709         55         1.39           Certified Nursing Assistant         510902         3         0.19           Child Development Associate (CDA)         190709         2         0.05           Civil Constr. Appl. Engineering Tech.         150201         15         0.39           Cloud Computing         110902         5         0.19           Computer Electronics Service         470199         5         0.19           Computer Information Technology         110301         73         1.79           Computer Network Technology         110901         20         0.59   |
| Banking and Lending Assistant         520803         1         0.02           Barber-Styling         120402         25         0.69           Business & Management         520201         192         4.59           Business Administration         520101         140         3.39           Care and Dev. Of Young Children         190709         55         1.39           Certified Nursing Assistant         510902         3         0.19           Child Development Associate (CDA)         190709         2         0.05           Civil Constr. Appl. Engineering Tech.         150201         15         0.39           Cloud Computing         110902         5         0.19           Computer Electronics Service         470199         5         0.19           Computer Information Technology         110301         73         1.79           Computer Network Technology         110901         20         0.59   |
| Barber-Styling         120402         25         0.69           Business & Management         520201         192         4.59           Business Administration         520101         140         3.39           Care and Dev. Of Young Children         190709         55         1.39           Certified Nursing Assistant         510902         3         0.19           Child Development Associate (CDA)         190709         2         0.05           Civil Constr. Appl. Engineering Tech.         150201         15         0.39           Cloud Computing         110902         5         0.19           Computer Electronics Service         470199         5         0.19           Computer Information Technology         110301         73         1.79           Computer Network Technology         110901         20         0.59   |
| Business & Management         520201         192         4.59           Business Administration         520101         140         3.39           Care and Dev. Of Young Children         190709         55         1.39           Certified Nursing Assistant         510902         3         0.19           Child Development Associate (CDA)         190709         2         0.05           Civil Constr. Appl. Engineering Tech.         150201         15         0.39           Cloud Computing         110902         5         0.19           Computer Electronics Service         470199         5         0.19           Computer Information Technology         110301         73         1.79           Computer Network Technology         110901         20         0.59   |
| Business Administration         520101         140         3.39           Care and Dev. Of Young Children         190709         55         1.39           Certified Nursing Assistant         510902         3         0.19           Child Development Associate (CDA)         190709         2         0.05           Civil Constr. Appl. Engineering Tech.         150201         15         0.39           Cloud Computing         110902         5         0.19           Computer Electronics Service         470199         5         0.19           Computer Information Technology         110301         73         1.79           Computer Network Technology         110901         20         0.59   |
| Care and Dev. Of Young Children         190709         55         1.39           Certified Nursing Assistant         510902         3         0.19           Child Development Associate (CDA)         190709         2         0.05           Civil Constr. Appl. Engineering Tech.         150201         15         0.39           Cloud Computing         110902         5         0.19           Computer Electronics Service         470199         5         0.19           Computer Information Technology         110301         73         1.79           Computer Network Technology         110901         20         0.59   |
| Certified Nursing Assistant         510902         3         0.19           Child Development Associate (CDA)         190709         2         0.05           Civil Constr. Appl. Engineering Tech.         150201         15         0.39           Cloud Computing         110902         5         0.19           Computer Electronics Service         470199         5         0.19           Computer Information Technology         110301         73         1.79           Computer Network Technology         110901         20         0.59  |
| Child Development Associate (CDA)         190709         2         0.05           Civil Constr. Appl. Engineering Tech.         150201         15         0.39           Cloud Computing         110902         5         0.19           Computer Electronics Service         470199         5         0.19           Computer Information Technology         110301         73         1.79           Computer Network Technology         110901         20         0.59  |
| Civil Constr. Appl. Engineering Tech.150201150.39Cloud Computing11090250.19Computer Electronics Service47019950.19Computer Information Technology110301731.79Computer Network Technology110901200.59   |
| Cloud Computing11090250.19Computer Electronics Service47019950.19Computer Information Technology110301731.79Computer Network Technology110901200.59  |
| Computer Electronics Service47019950.19Computer Information Technology110301731.79Computer Network Technology110901200.59  |
| Computer Information Technology110301731.79Computer Network Technology110901200.59   |
| Computer Network Technology 110901 20 0.59   |
| 0,   |
|  |
| Cosmetology 120401 40 0.99   |
| Criminal Justice         430107         81         1.99  |
| Culinary Arts & Occupation 120503 45 1.09  |
| Diagnostic Medical Sonography 510910 42 1.09   |
| Digital Photography 500605 6 0.19  |
| Draft & Design Technology 151301 11 0.39   |
| Electrical Technology 460302 29 0.79   |
| Electrical/Electronic Engineering Tech. 150303 23 0.59   |
| Electrocardiographic (EKG) Technician 510902 1 0.02  |
| Electronic Service Technology 470199 6 0.19  |
| EMT Basic 510904 4 0.19  |
| English as a Second Language - 4 0.19  |
| Entrepreneurship 520701 8 0.29   |
| Entry Level Pharmacy Tech 510805 1 0.02  |
| ESL - Non-Degree Seeking - 1 0.02  |
| Fire Science Technician 430201 2 0.05  |
| Fire Science Technology 430203 18 0.49   |
| Funeral Service 120302 6 0.19  |
| Funeral Service Education 120301 38 0.99   |
| General Studies 240102 323 7.5%  |
| Health Info Technology 510707 19 0.49  |
| Health Info Technology 510707 7 0.29   |
| Heating, Ventilation & A/C 470201 27 0.69  |
| Hospitality Management 520901 18 0.49  |
| Human Resources 521001 5 0.19  |
| Industrial Maintenance Technology 470303 1 0.02  |
| Information Security/Assurance 111003 2 0.05   |
| Instrumentation and Control 150404 17 0.49   |
| Logistics Technology 520203 4 0.19   |

| Summer 2021 Semester 7th-Day Enrollment Headcount by Declared |          |              |            |  |
|---|----------|--------------|------------|--|
| Major* (Continued)  |          |              |            |  |
|   |          | Head-        | % of Total |  |
| <u>Major</u>  | CIP Code | <u>count</u> | Enrollment |  |
| Louisiana Transfer Associate of Arts                          | 240199   | 76           | 1.8%       |  |
| Louisiana Transfer Associate of Science                       | 240199   | 79           | 1.8%       |  |
| Machine Tool Technology                                       | 480501   | 2            | 0.05%      |  |
| Massage Therapy   | 513501   | 13           | 0.3%       |  |
| Medical Coding  | 510707   | 55           | 1.3%       |  |
| Medical Lab Technician  | 511004   | 36           | 0.8%       |  |
| Motor Vehicle Technology                                      | 470604   | 26           | 0.6%       |  |
| Non Degree  | -        | 675          | 15.7%      |  |
| Nuclear Medicine Technology                                   | 510905   | 15           | 0.3%       |  |
|   | 513801/  |              |            |  |
| Nursing   | 510908   | 929          | 21.6%      |  |
| Occupational Therapy Asst                                     | 510803   | 42           | 1.0%       |  |
| Ophthalmic Medical Assistant                                  | 511803   | 1            | 0.02%      |  |
| Paralegal Studies   | 220302   | 3            | 0.1%       |  |
| Paramedic   | 510904   | 17           | 0.4%       |  |
| Pastry Arts   | 120501   | 8            | 0.2%       |  |
| Pharmacy Technician   | 510805   | 21           | 0.5%       |  |
| Physical Therapist Assistant                                  | 510806   | 78           | 1.8%       |  |
| Polysomnographic Technology                                   | 510917   | 10           | 0.2%       |  |
| Practical Nursing   | 513901   | 135          | 3.1%       |  |
| Radiation Therapy   | 510907   | 20           | 0.5%       |  |
| Radiologic Technology   | 510911   | 221          | 5.1%       |  |
| Real Estate   | 521501   | 13           | 0.3%       |  |
| Real Estate Sales Agent                                       | 521501   | 1            | 0.02%      |  |
| Residential Construction                                      | 460201   | 3            | 0.1%       |  |
| Respiratory Care Technology                                   | 510908   | 51           | 1.2%       |  |
| Science Laboratory Technology                                 | 410000   | 17           | 0.4%       |  |
| Surgical Technology   | 510909   | 63           | 1.5%       |  |
| Teaching (Gr 1-5)   | 130101   | 41           | 1.0%       |  |
| Undecided   | -        | 68           | 1.6%       |  |
| Veterinary Technology   | 18301    | 50           | 1.2%       |  |
| Visual Communication/Graphic Design                           | 500409   | 25           | 0.6%       |  |
| Water Quality/Wastewater                                      | 150506   | 1            | 0.02%      |  |
| Web Site Designer   | 110801   | 3            | 0.1%       |  |
| Welding   | 480508   | 2            | 0.05%      |  |
| Welding Technology  | 480508   | <br>15       | 0.3%       |  |
| Total College Enrollment                                      |          | 4306         | 100.0%     |  |

<sup>\*</sup>Does not distinguish pre-majors from active majors.

### **Suggested Citation**

7th-Day Enrollment Report, Summer 2021 Semester. Office of Research and Planning, Delgado Community College. July 2021.

### **Content Contact**

Shawn Loht, Ph.D. Research Manager, Office of Planning and Research sploht@dcc.edu

### Office Web Page

https://www.dcc.edu/administration/offices/research/institutional-research/default.aspx