

Graduate Follow-Up Survey

Fall 06 - Spring 07



Prepared by the Office of Institutional Research Feb-09

Table of Contents

page no.

Graduate Experiences	1
Non-Transferable Credit Hours	1
Reasons for Non-Transferable Credit Hours	1
Level of Satisfaction in relation to Field of Study	2
Employment Experiences	2
Reasons Graduates are not working in their Field of Study	3
Level of Job Preparedness	4
Educational Experience at Delgado	4
Wages of Graduates	6
Survey Results by Program Accounting Administrative Office Technology Business Administration Computer Aided Drafting Care & Development of Young Children Computer Information Technology Computer Network Technology Construction Technology - Architectural/Design Diagnostic Medical Sonography Funeral Service Technology General Studies Health Information Technology Interior Design Legal Secretary Management Motor Vehicle Technology Nuclear Medicine Technology Nursing Pharmacy Technician Radiologic Technology Respiratory Care Technology	7 9 11 13 15 17 19 21 23 25 27 29 30 32 34 36 38 39 40 41 42

Methodology

Graduates were surveyed six months after their graduation. Three survey mailings were distributed to graduates. Departments then followed up by phone.

Graduate Experiences

	Number	Percent
Total Respondents	294	27.7%
Total Graduates	1060	

After Graduation did you :	Yes	%	No	%	No Response	%
Continue your Education?	88	29.9%	199	67.7%	7	2.4%
Is your current major related to your						
major at Delgado?	71	80.7%	14	15.9%	3	3.4%

At what institution did you continue your education	1?
Delgado Community College	15
UNO	18
SUNO	7
Loyola University	5
Our Lady of Holy Cross College	5
LSU	5
Xavier	3
Other	26
No Response	4
Total	88

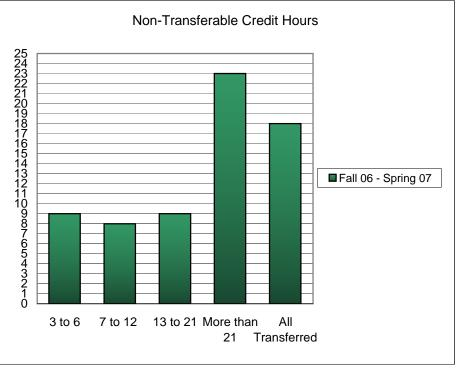


Number of Delgado Non-Developmental Credit Hours Unable to Transfer

3 to 6	9	13.4%
7 to 12	8	11.9%
13 to 21	9	13.4%
More than 21	23	34.3%
All Transferred	18	26.9%
Total	67	100.0%

Reasons Delgado Non-Developmental Credit Hours were not Transferred

Changed Major	5	7.5%
No comparable		
course	27	40.3%
Grade in course	1	1.5%
Other	7	10.4%
(No Response)	27	40.3%
Total	67	100.0%



Graduate Experiences

Level of Satisfaction in relation to the field of study:	Average Rating*	
	Number	Average
	Fall 06 - S	Spring 07
I feel well prepared from my studies Delgado to		
continue my education	51	4.31
I was able to transfer most of my credits earned at		
Delgado to my four-year institution	50	3.80
I had little or no problems transferring to a		
four-year institution	49	4.06

% of students who responded positively**		
Number	Average	
Fall 06	6 - Spring 07	
41	80.4%	
35	70.0%	
38	77.6%	

* Scale is 1 to 5, 5 = Strongly Agree

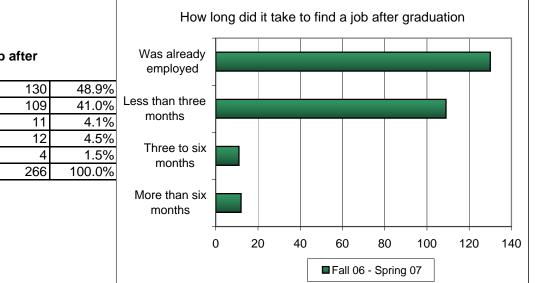
** Percentage of students who responded Agree or Strongly Agree

Employment Experiences

Employment Analysis	Yes	%	No	%	No Response	%
Are you currently employed?	266	90.5%	24	8.2%	4	1.4%
Is your job related to your field of study?*	208	78.2%	57	21.4%	1	0.4%
Have you changed jobs since graduating?*	87	32.7%	171	64.3%	8	3.0%
Have you received a promotion or salary						
increase since graduating?*	160	60.2%	82	30.8%	24	9.0%
Do you attribute your promotion or salary						
increase to skills acquired at Delgado?**	112	69.6%	21	13.0%	28	17.4%
Are you generally satisfied with your						
chosen occupation?*	224	84.2%	18	6.8%	24	9.0%

*Averages based on only those students who responded as being employed.

**Averages based on only those students who responded as receiving a salary increase.



How long did it take you to find a job after graduating?

Was already employed	130	48.9%
Less than three months	109	41.0%
Three to six months	11	4.1%
More than six months	12	4.5%
(No Response)	4	1.5%
Total	266	100.0%

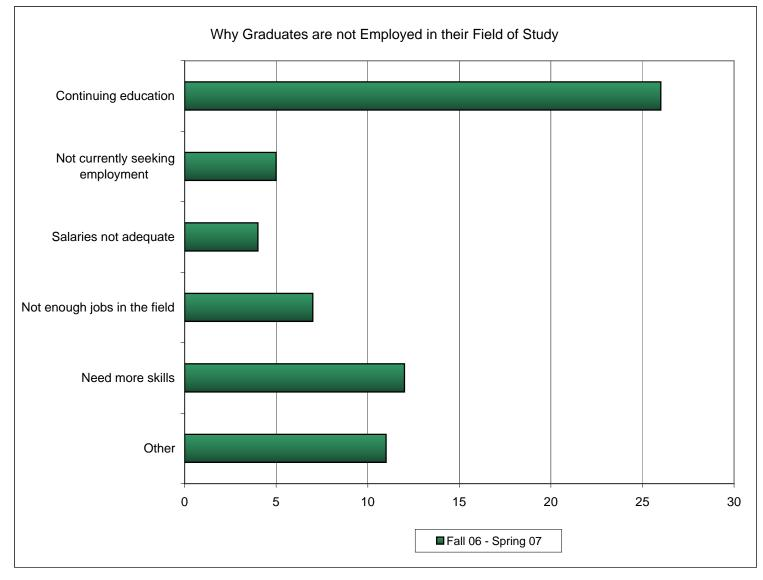
Employment Experiences

Reasons why graduates are unemployed or employed in a field unrelated to their field of study*

		otaay
Continuing education	26	40.0%
Not currently seeking employment	5	7.7%
Salaries not adequate	4	6.2%
Not enough jobs in the field	7	10.8%
Need more skills	12	18.5%
Other	11	16.9%
Total	65	100.0%



*Table contains multiple responses.



Employment	Experiences
------------	-------------

Level of Satisfaction in relation to job preparedness:	Average Rating*	
	Number	Average
	Spring	g 2006
I feel well prepared to efficiently and effectively		
perform my job duties	123	4.30
My program of study at Delgado prepared me for		
my career goal	122	4.16

% of students who responded positively**			
Number Average			
Spring 2006			
104	84.6%		
92	75.4%		

* Scale is 1 to 5, 5 = Strongly Agree

** Percentage of students who responded Agree or Strongly Agree

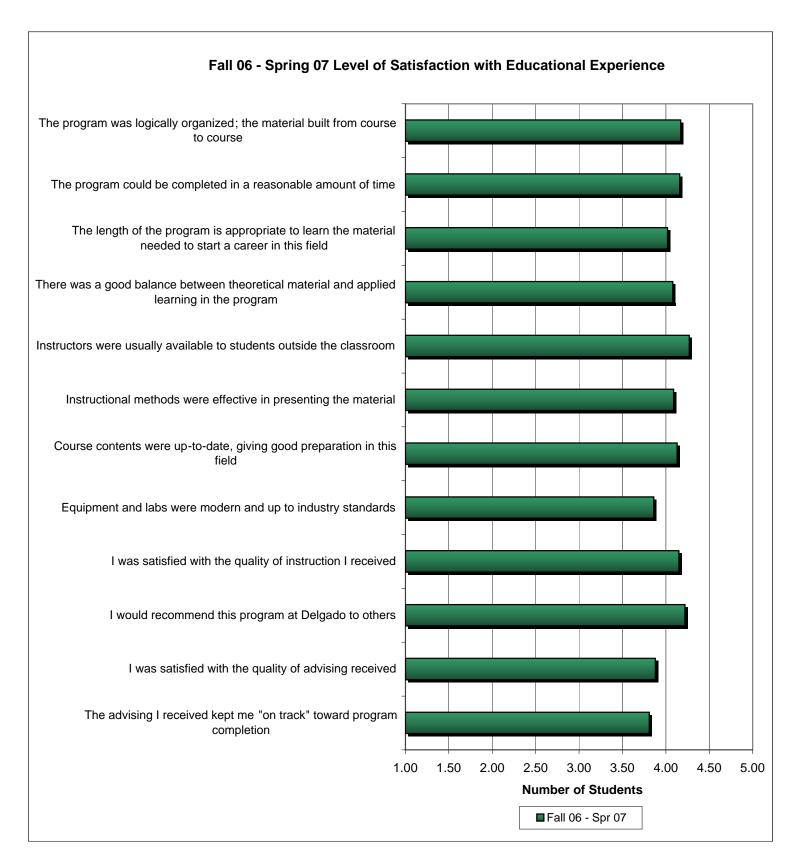
Educational Experience at Delgado

Level of Satisfaction with your educational experience in relation to the field of study:	Average Rating*	
	Number	Average
	Fall 06 -	Spr 07
The program was logically organized; the material built from course to course	145	4.17
The program could be completed in a reasonable amount of time	145	4.16
The length of the program is appropriate to learn the material needed to start a career in this field	142	4.02
There was a good balance between theoretical material and applied learning in the program	145	4.08
Instructors were usually available to students outside the classroom	144	4.27
Instructional methods were effective in presenting the material	146	4.09
Course contents were up-to-date, giving good preparation in this field	146	4.13
Equipment and labs were modern and up to industry standards	138	3.86
I was satisfied with the quality of instruction I received	147	4.15
I would recommend this program at Delgado to others	147	4.22
I was satisfied with the quality of advising received	140	3.88
The advising I received kept me "on track" toward program completion	135	3.81

% of students		
who responded		
	sitively**	
Number	Average	
Fall	06 - Spr 07	
124	85.5%	
124	85.5%	
115	81.0%	
119	82.1%	
117	81.3%	
119	81.5%	
124	84.9%	
101	73.2%	
122	83.0%	
123	83.7%	
99	70.7%	
87	64.4%	

* Scale is 1 to 5, 5 = Strongly Agree

Educational Experience at Delgado



Wages of Graduates

Delgado	Number	Wage	Number	Wage Per
Major	used in	Per	used in	Hour
-	Average	Hour*	Average	in Field*
Accounting	7	14.04	6	14.41
Administrative Office Technology	5	12.68	5	12.68
Business Administration	12	14.64	8	13.97
Business & Management	5	16.61	4	17.03
Computer Aided Drafting & Design	1	**	1	**
Care and Development of Young Children	19	10.58	9	10.76
Computer Information Technology	6	10.22	1	**
Computer Network Technology	2	**	1	**
Construction Technology - Architectural Tech.	2	**	1	**
Criminal Justice	3	13.9	1	**
Culinary Arts	1	**	1	**
Dietetic Technician	1	**	1	**
Electrical Electronics Engineering Technology	2	**	2	**
Funeral Service Education	1	**	1	**
General Studies	9	11.01	5	13.41
Health Information Technology		n/a		n/a
Horticulture	1	**	0	
Interior Design	2	**	1	**
Legal Secretary	2	**	1	**
Motor Vehicle Technology	2	**	2	**
Nursing		n/a		n/a
Performance & Media Arts	2	**		
Pharmacy Technician	2	**	2	**
Physical Therapy Assisting		n/a		n/a
Radiological Technology		n/a		n/a
Respiratory Care Technology		n/a		n/a
Safety	2	**	2	**
Surgical Technology		n/a		n/a
Visual Communications	1	**	1	**

*Wages are self-reported. Hours worked was assumed to be forty if the graduate did not specify.

**Less than 3 respondents.

Accounting Associate of Science

Total Graduates	39	
Total Respondents	11	28.2%
Number Continuing Education	4	36.4%

Number of Delgado Non-Developmental Credit Hours Unable to Transfer

3 to 6	0	0.0%
7 to 12	0	0.0%
13 to 21	0	0.0%
More than 21	3	100.0%
All transferred	0	0.0%
No response	0	0.0%
Total	3	100.0%

Reasons Delgado Non-Developmental Credit Hours were not Transferred

Changed Major	0	0.0%
No comparable course	0	0.0%
Grade in course	0	0.0%
Other	1	33.3%
No response	2	66.7%
Total	3	100.0%

Level of Satisfaction in relation to the field	Rating*		Students who responded positively**			
of study:	Number Average		Number	Average		
	Fall 06	- Spr 07		Fall 06 -	Spr 07	
I feel well prepared from my studies at Delgado to						
continue my education	3	4.00		2	66.7%	
I had little or no problems transferring to a						
four-year institution	3	4.00		2	66.7%	
I was able to transfer most of my credits earned at						
Delgado to my four-year institution	3	4.00		2	66.7%	

* Scale is 1 to 5, 5 = Strongly Agree

** Percentage of students who responded Agree or Strongly Agree

Employment Analysis	Yes	%
Are you currently employed?	8	72.7%
Are you generally satisfied with your		
chosen occupation?	6	75.0%
Is your job related to your field of study?	7	87.5%

How long did it take you to find a job after

Was already employed	7	87.5%
Less than three months	1	12.5%
Three to six months	0	0.0%
More than six months	0	0.0%
Total	8	100.0%

Accounting Associate of Science

Reasons why graduates are unemployed or

employed in a field unrelated to their field of study*

Continuing education	2	100.0%
Not currently seeking employment	0	0.0%
Salaries not adequate	0	0.0%
Not enough jobs in the field	0	0.0%
Need more skills	0	0.0%
Other	0	0.0%
Total	2	100.0%

*Table contains multiple responses.

Level of Satisfaction in relation to job	Rating*			Students who responded positively**		
preparedness:	Number Average		Number	Average		
	Fall 06	- Spr 07		Fall 06 -	Spr 07	
I feel well prepared to efficiently and effectively						
perform my job duties	8	4.13		6	75.0%	
My program of study at Delgado prepared me for						
my career goal	8	3.75		5	62.5%	

* Scale is 1 to 5, 5 = Strongly Agree

** Percentage of students who responded Agree or Strongly Agree

		Rating*		s who resp	
Level of Satisfaction with your educational			 positively**		
experience in relation to the field of study:		Average		Average	
	Fall 06	- Spr 07	Fall 06 -	Spr 07	
The program was logically organized; the material					
built from course to course	11	3.82	8	72.7%	
The program could be completed in a reasonable					
amount of time	11	3.55	7	63.6%	
The length of the program is appropriate to learn					
the material needed to start a career in this field	11	4.00	10	90.9%	
There was a good balance between theoretical					
material and applied learning in the program	11	3.60	6	60.0%	
Instructors were usually available to students					
outside the classroom	11	4.18	9	81.8%	
Instructional methods were effective in presenting					
the material	11	3.82	9	81.8%	
Course contents were up-to-date, giving good					
preparation in this field	11	4.00	10	90.9%	
Equipment and labs were modern and up to					
industry standards	11	3.73	8	72.7%	
I was satisfied with the quality of instruction I					
received	11	3.91	10	90.9%	
I would recommend this program at Delgado to					
others	11	4.00	10	90.9%	
I was satisfied with the quality of advising received	11	3.55	6	54.5%	
The advising I received kept me "on track" toward					
program completion	11	3.30	4	40.0%	

* Scale is 1 to 5, 5 = Strongly Agree

Adminstrative Office Technology Associate of Applied Science

Total Graduates	15	
Total Respondents	5	33.3%
Number Continuing Education	2	40.0%

Number of Delgado Non-Developmental Credit Hours Unable to Transfer

3 to 6	0	0.0%
7 to 12	0	0.0%
13 to 21	0	0.0%
More than 21	2	100.0%
All transferred	0	0.0%
No response	0	0.0%
Total	2	100.0%

Reasons Delgado Non-Developmental Credit Hours were not Transferred

Changed Major	1	50.0%
No comparable course	0	0.0%
Grade in course	0	0.0%
Other	0	0.0%
No response	1	50.0%
Total	2	100.0%

Level of Satisfaction in relation to the field	Rating*			Students who responded positively**		
of study:	Number	Number Average		Number	Average	
	Fall 06	- Spr 07		Fall 06 ·	- Spr 07	
I feel well prepared from my studies at Delgado to continue my education	***	***		***	***	
I had little or no problems transferring to a four-year institution	***	***		***	***	
I was able to transfer most of my credits earned at Delgado to my four-year institution	***	***		***	***	

* Scale is 1 to 5, 5 = Strongly Agree

** Percentage of students who responded Agree or Strongly Agree

***Less than three respondents

Employment Analysis	Yes	%
Are you currently employed?	5	100.0%
Are you generally satisfied with your		
chosen occupation?	3	60.0%
Is your job related to your field of study?	5	100.0%

How long did it take you to find a job after

Was already employed	2	40.0%
Less than three months	0	0.0%
Three to six months	1	20.0%
More than six months	2	40.0%
Total	5	100.0%

Adminstrative Office Technology Associate of Applied Science

Reasons why graduates are unemployed or employed in a field uprelated to their field of study*

employed in a field unrelated to their field of study [^]						
Continuing education	0	0.0%				
Not currently seeking employment	0	0.0%				
Salaries not adequate	0	0.0%				
Not enough jobs in the field	0	0.0%				
Need more skills	0	0.0%				
Other	0	0.0%				
Total	0	0.0%				

*Table contains multiple responses.

Level of Satisfaction in relation to job	Rating*			Students who responded positively**		
preparedness:	Number Average I Fall 06 - Spr 07 I I		Number	Average		
				Fall 06 - Spr 07		
I feel well prepared to efficiently and effectively						
perform my job duties	5	3.80		3	60.0%	
My program of study at Delgado prepared me for						
my career goal	5	3.80		3	60.0%	

* Scale is 1 to 5, 5 = Strongly Agree

** Percentage of students who responded Agree or Strongly Agree

Level of Satisfaction with your educational				р	Students who responded positively**		
experience in relation to the field of study:		Average	Fa	all 06 - Spr			
	Fall 06	- Spr 07		Fall 06 -	Spr 07		
The program was logically organized; the material							
built from course to course	5	3.60		3	60.0%		
The program could be completed in a reasonable							
amount of time	5	3.60		4	80.0%		
The length of the program is appropriate to learn							
the material needed to start a career in this field	5	3.40		3	60.0%		
There was a good balance between theoretical							
material and applied learning in the program	5	4.00		4	80.0%		
Instructors were usually available to students							
outside the classroom	5	3.40		2	40.0%		
Instructional methods were effective in presenting							
the material	5	3.40		3	60.0%		
Course contents were up-to-date, giving good							
preparation in this field	5	3.60		3	60.0%		
Equipment and labs were modern and up to							
industry standards	5	4.00		3	60.0%		
I was satisfied with the quality of instruction I							
received	5	4.00		3	60.0%		
I would recommend this program at Delgado to							
others	5	4.00		3	60.0%		
I was satisfied with the quality of advising received	4	3.23		2	50.0%		
The advising I received kept me "on track" toward							
program completion	3	2.33		0	0.0%		

* Scale is 1 to 5, 5 = Strongly Agree

Business Administration Associate of Science

Total Graduates	50	
Total Respondents	17	34.0%
Number Continuing Education	7	41.2%

Number of Delgado Non-Developmental Credit Hours Unable to Transfer*

3 to 6	0	0.0%
7 to 12	1	20.0%
13 to 21	1	20.0%
More than 21	2	40.0%
All transferred	1	20.0%
No response	0	0.0%
Total	5	100.0%

Reasons Delgado Non-Developmental Credit Hours were not Transferred*

Changed Major	1	50.0%
No comparable course	1	50.0%
Grade in course	0	0.0%
Other	0	0.0%
No response	0	0.0%
Total	2	100.0%

Level of Satisfaction in relation to the field		Rating*			Students who responded positively**		
of study:	Number	Average		Number Average			
	Fall 06	- Spr 07		Fall 06 -	Spr 07		
I feel well prepared from my studies at Delgado to							
continue my education	4	5.0		4	100%		
I had little or no problems transferring to a							
four-year institution	4	4.5		4	100%		
I was able to transfer most of my credits earned at							
Delgado to my four-year institution	4	4.8		4	100%		

* Scale is 1 to 5, 5 = Strongly Agree

** Percentage of students who responded Agree or Strongly Agree

Employment Analysis	Yes	%
Are you currently employed?	14	82.4%
Are you generally satisfied with your		
chosen occupation?	11	78.6%
Is your job related to your field of study?	9	64.3%

How long did it take you to find a job after

Was already employed	10	83.3%
Less than three months	2	16.7%
Three to six months	0	0.0%
More than six months	0	0.0%
Total	12	100.0%

Business Administration Associate of Science

Reasons why graduates are unemployed or employed in a field unrelated to their field of study*

	۵y	
Continuing education	2	25.0%
Not currently seeking employment	2	25.0%
Salaries not adequate	0	0.0%
Not enough jobs in the field	1	12.5%
Need more skills	3	37.5%
Other	0	0.0%
Total	8	100.0%

*Table contains multiple responses.

Level of Satisfaction in relation to job		Rating*			Students who responded positively**		
preparedness:	Number Average		Number	Average			
	Fall 06	- Spr 07		Fall 06 -	Spr 07		
I feel well prepared to efficiently and effectively							
perform my job duties	11	4.55		11	100.0%		
My program of study at Delgado prepared me for							
my career goal	11	3.82		7	63.6%		

* Scale is 1 to 5, 5 = Strongly Agree

** Percentage of students who responded Agree or Strongly Agree

	Rating* Students who respon					
Level of Satisfaction with your educational		-		positively**		
experience in relation to the field of study:		Average		Number	U U	
	Fall 06	- Spr 07		Fall 06 -	Spr 07	
The program was logically organized; the material						
built from course to course	16	4.44		16	100.0%	
The program could be completed in a reasonable						
amount of time	16	4.38		16	100.0%	
The length of the program is appropriate to learn						
the material needed to start a career in this field	16	4.19		15	93.8%	
There was a good balance between theoretical						
material and applied learning in the program	16	4.13		15	93.8%	
Instructors were usually available to students						
outside the classroom	16	4.50		14	87.5%	
Instructional methods were effective in presenting						
the material	16	4.13		14	87.5%	
Course contents were up-to-date, giving good						
preparation in this field	16	4.31		16	100.0%	
Equipment and labs were modern and up to						
industry standards	13	3.85		10	76.9%	
I was satisfied with the quality of instruction I						
received	16	4.31		15	93.8%	
I would recommend this program at Delgado to						
others	16	4.50		16	100.0%	
I was satisfied with the quality of advising received	15	4.07		12	80.0%	
The advising I received kept me "on track" toward						
program completion	14	4.14		9	64.3%	

* Scale is 1 to 5, 5 = Strongly Agree

Computer Aided Design and Drafting Associate of Applied Science, Certificate

Total Graduates	7	
Total Respondents	3	42.9%
Number Continuing Education	3	100.0%

Number of Delgado Non-Developmental Credit Hours Unable to Transfer

3 to 6	0	0.0%
7 to 12	0	0.0%
13 to 21	1	33.3%
More than 21	0	0.0%
All transferred	0	0.0%
No response	2	66.7%
Total	3	100.0%

Reasons Delgado Non-Developmental Credit Hours were not Transferred

Changed Major	0	0.0%
No comparable course	1	33.3%
Grade in course	0	0.0%
Other	0	0.0%
No response	2	66.7%
Total	3	100.0%

Level of Satisfaction in relation to the field	Rating			Students who responded positively		
of study:	Number	Average		Number	Average	
	Fall 06	- Spr 07		Fall 06 ·	Spr 07	
I feel well prepared from my studies at Delgado to						
continue my education	***	***		***	***	
I had little or no problems transferring to a						
four-year institution	***	***		***	***	
I was able to transfer most of my credits earned at						
Delgado to my four-year institution	***	***		***	***	

***Less than three respondents

Employment Analysis	Yes	%
Are you currently employed?	3	100.0%
Are you generally satisfied with your		
chosen occupation?	3	100.0%
Is your job related to your field of study?	3	100.0%

How long did it take you to find a job after

Was already employed	3	100.0%
Less than three months	0	0.0%
Three to six months	0	0.0%
More than six months	0	0.0%
Total	3	100.0%

Computer Aided Design and Drafting Associate of Applied Science, Certificate

Reasons why graduates are unemployed or

employed in a field unrelated to their field of study*

Continuing education	0.0	0%
Not currently seeking employment	0.0	0%
Salaries not adequate	0.0	0%
Not enough jobs in the field	0.0	0%
Need more skills	0.0	0%
Other	0.0	0%
Total	0.0	0%

*Table contains multiple responses.

Level of Satisfaction in relation to job		Rating*			Students who responded positively**		
preparedness:	Number Average		Number	Average			
	Fall 06 - Spr 07		Fall 06 - Spr 07				
I feel well prepared to efficiently and effectively							
perform my job duties	3	3.33		2	66.7%		
My program of study at Delgado prepared me for							
my career goal	3	4.67		3	100.0%		

* Scale is 1 to 5, 5 = Strongly Agree

** Percentage of students who responded Agree or Strongly Agree

Level of Satisfaction with your educational	Rating* Students who responsitively**					
experience in relation to the field of study:	Number	Number Average		Number Average		
	Fall 06	- Spr 07		Fall 06 ·		
The program was logically organized; the material						
built from course to course	3	4.33		3	100.0%	
The program could be completed in a reasonable						
amount of time	3	4.00		2	66.7%	
The length of the program is appropriate to learn						
the material needed to start a career in this field	3	4.00		2	66.7%	
There was a good balance between theoretical						
material and applied learning in the program	3	3.67		1	33.3%	
Instructors were usually available to students						
outside the classroom	3	3.67		2	67.7%	
Instructional methods were effective in presenting						
the material	3	4.00		2	67.7%	
Course contents were up-to-date, giving good						
preparation in this field	3	4.00		2	67.7%	
Equipment and labs were modern and up to						
industry standards	3	4.33		3	100.0%	
I was satisfied with the quality of instruction I						
received	3	4.00		2	67.7%	
I would recommend this program at Delgado to						
others	3	4.33		2	67.7%	
I was satisfied with the quality of advising received	3	3.33		1	33.3%	
The advising I received kept me "on track" toward						
program completion	3	3.67		1	33.3%	

* Scale is 1 to 5, 5 = Strongly Agree

Care & Development of Young Children Associate of Applied Science

Total Graduates	34	
Total Respondents	19	55.9%
Number Continuing Education	10	52.6%

Number of Delgado Non-Developmental Credit Hours Unable to Transfer

3 to 6	1	11.1%
7 to 12	1	11.1%
13 to 21	0	0.0%
More than 21	3	33.3%
All transferred	0	0.0%
No response	4	44.4%
Total	9	100.0%

Reasons Delgado Non-Developmental Credit Hours were not Transferred

Changed Major	1	11.1%
<u> </u>	1	
No comparable course	6	66.7%
Grade in course	0	0.0%
Other	2	22.2%
No response	0	0.0%
Total	9	100.0%

Level of Satisfaction in relation to the field	Rating*			Students who responded positively*		
of study:	Number	Number Average		Number	Average	
	Fall 06	- Spr 07		Fall 06 ·	Spr 07	
I feel well prepared from my studies at Delgado to						
continue my education	9	3.78		5	55.6%	
I had little or no problems transferring to a						
four-year institution	9	3.67		5	55.6%	
I was able to transfer most of my credits earned at						
Delgado to my four-year institution	9	2.89		3	33.3%	

* Scale is 1 to 5, 5 = Strongly Agree

** Percentage of students who responded Agree or Strongly Agree

***Less than three respondents

Employment Analysis	Yes	%
Are you currently employed?	15	78.9%
Are you generally satisfied with your		
chosen occupation?	14	93.3%
Is your job related to your field of study?	12	80.0%

How long did it take you to find a job after

Was already employed	9	60.0%
Less than three months	3	20.0%
Three to six months	0	0.0%
More than six months	3	20.0%
Total	15	100.0%

Care & Development of Young Children Associate of Applied Science

Reasons why graduates are unemployed or employed in a field unrelated to their field of study

employed in a field unrelated to their field of stu	ay	
Continuing education	2	28.6%
Not currently seeking employment	2	28.6%
Salaries not adequate	2	28.6%
Not enough jobs in the field	0	0.0%
Need more skills	4	57.1%
Other	1	14.3%
Total	7	100.0%

Level of Satisfaction in relation to job	b			Students who responded positively**		
preparedness:			Number	Average		
	Fall 06	- Spr 07		Fall 06	Spr 07	
I feel well prepared to efficiently and effectively						
perform my job duties	13	4.54		11	84.6%	
My program of study at Delgado prepared me for						
my career goal	13	4.46		11	84.6%	

* Scale is 1 to 5, 5 = Strongly Agree

** Percentage of students who responded Agree or Strongly Agree

Lovel of Sotiafaction with your odyoctional	Rating* S				s who resp	
Level of Satisfaction with your educational experience in relation to the field of study:	Number	Average		Number	ositively** Average	
experience in relation to the field of study.		- Spr 07		Fall 06 ·	0	
The program was logically organized; the material						
built from course to course	19	4.16		16	84.2%	
The program could be completed in a reasonable						
amount of time	19	3.95		14	73.7%	
The length of the program is appropriate to learn						
the material needed to start a career in this field	18	4.11		14	73.7%	
There was a good balance between theoretical						
material and applied learning in the program	19	4.11		15	78.9%	
Instructors were usually available to students						
outside the classroom	18	4.11		13	72.2%	
Instructional methods were effective in presenting						
the material	19	4.05		12	63.2%	
Course contents were up-to-date, giving good						
preparation in this field	19	4.26		16	84.2%	
Equipment and labs were modern and up to						
industry standards	19	4.00		14	73.7%	
I was satisfied with the quality of instruction I						
received	19	4.11		15	78.9%	
I would recommend this program at Delgado to						
others	19	3.95		13	68.4%	
I was satisfied with the quality of advising received	19	3.79		12	63.2%	
The advising I received kept me "on track" toward						
program completion	19	3.74		12	63.2%	

* Scale is 1 to 5, 5 = Strongly Agree

Computer Information Technology Associate of Applied Science

Total Graduates	24	
Total Respondents	9	37.5%
Number Continuing Education	5	55.6%

Number of Delgado Non-Developmental Credit Hours Unable to Transfer

3 to 6	1	20.0%
7 to 12	0	0.0%
13 to 21	1	20.0%
More than 21	2	40.0%
All transferred	0	0.0%
No response	1	20.0%
Total	5	100.0%

Reasons Delgado Non-Developmental Credit Hours were not Transferred

Changed Major	0	0.0%
No comparable course	4	80.0%
Grade in course	0	0.0%
Other	0	0.0%
No response	1	20.0%
Total	5	100.0%

Level of Satisfaction in relation to the field		Rating*			s who responded ositively**	
of study:	Number	Number Average		Number	Average	
	Fall 06 - Spr 07				Spr 07	
I feel well prepared from my studies at Delgado to						
continue my education	4	4.75		4	100.0%	
I had little or no problems transferring to a						
four-year institution	4	4.50		4	100.0%	
I was able to transfer most of my credits earned at						
Delgado to my four-year institution	4	4.50		4	100.0%	

* Scale is 1 to 5, 5 = Strongly Agree

** Percentage of students who responded Agree or Strongly Agree

Employment Analysis	Yes	%
Are you currently employed?	8	88.9%
Are you generally satisfied with your		
chosen occupation?	5	62.5%
Is your job related to your field of study?	2	25.0%

How long did it take you to find a job after

graduating?*

Was already employed	5	62.5%
Less than three months	0	0.0%
Three to six months	1	12.5%
More than six months	2	25.0%
Total	8	100.0%

*Less than three respondents

Computer Information Technology Associate of Applied Science

Reasons why graduates are unemployed or employed in a field unrelated to their field of study*

employed in a field unrelated to their field of stud	ay"	
Continuing education	4	50.0%
Not currently seeking employment		0.0%
Salaries not adequate	1	12.5%
Not enough jobs in the field	4	50.0%
Need more skills	1	12.5%
Other	1	12.5%
Total	8	137.5%

*Table contains multiple responses.

Level of Satisfaction in relation to job	Rating*		Students who responded positively**			
preparedness:	Number	Average		Number	Average	
	Fall 06	- Spr 07		Fall 06 -	Spr 07	
I feel well prepared to efficiently and effectively						
perform my job duties	8	4.13		7	87.5%	
My program of study at Delgado prepared me for						
my career goal	8	3.88		6	75.0%	

* Scale is 1 to 5, 5 = Strongly Agree

** Percentage of students who responded Agree or Strongly Agree

Level of Satisfaction with your educational	Rating*			Students who responded positively**		
experience in relation to the field of study:	Number	Average		Number	Average	
	Fall 06	- Spr 07		Fall 06 -	Spr 07	
The program was logically organized; the material						
built from course to course	9	4.11		9	100.0%	
The program could be completed in a reasonable						
amount of time	9	4.33		9	100.0%	
The length of the program is appropriate to learn						
the material needed to start a career in this field	9	4.00		8	88.9%	
There was a good balance between theoretical						
material and applied learning in the program	9	4.11		8	88.9%	
Instructors were usually available to students						
outside the classroom	8	4.13		7	87.5%	
Instructional methods were effective in presenting						
the material	9	3.89		8	88.9%	
Course contents were up-to-date, giving good						
preparation in this field	9	4.11		8	88.9%	
Equipment and labs were modern and up to						
industry standards	9	4.44		9	100.0%	
I was satisfied with the quality of instruction I						
received	9	4.11		8	88.9%	
I would recommend this program at Delgado to						
others	9	4.33		8	88.9%	
I was satisfied with the quality of advising received	8	3.63		6	75.0%	
The advising I received kept me "on track" toward						
program completion	8	3.38		4	50.0%	

* Scale is 1 to 5, 5 = Strongly Agree

Computer Network Technology Associate of Applied Science

Total Graduates	14	
Total Respondents	3	21.4%
Number Continuing Education	0	0.0%

Number of Delgado Non-Developmental Credit Hours Unable to Transfer

3 to 6	na	
7 to 12	na	
13 to 21	na	
More than 21	na	
All transferred	na	
No response	na	
Total	na	

Reasons Delgado Non-Developmental Credit Hours were not Transferred

Changed Major	na	
No comparable course	na	
Grade in course	na	
Other	na	
No response	na	
Total	na	

Level of Satisfaction in relation to the field	Rating*			Students who responded positively**		
of study:	Number	Average		Number	Average	
	Fall 06	- Spr 07		Fall 06 ·	Spr 07	
I feel well prepared from my studies at Delgado to						
continue my education	na			na		
I had little or no problems transferring to a						
four-year institution	na			na		
I was able to transfer most of my credits earned at						
Delgado to my four-year institution	na			na		

* Scale is 1 to 5, 5 = Strongly Agree

** Percentage of students who responded Agree or Strongly Agree

Employment Analysis	Yes	%
Are you currently employed?	3	100.0%
Are you generally satisfied with your		
chosen occupation?	2	66.7%
Is your job related to your field of study?	2	66.7%

How long did it take you to find a job after

Was already employed	3	100.0%
Less than three months	0	0.0%
Three to six months	0	0.0%
More than six months	0	0.0%
Total	3	100.0%

Computer Network Technology Associate of Applied Science

Reasons why graduates are unemployed or employed in a field unrelated to their field of study*

chipioyea in a hela anielatea to their hela of	Sludy
Continuing education	n/a
Not currently seeking employment	n/a
Salaries not adequate	n/a
Not enough jobs in the field	n/a
Need more skills	n/a
Other	n/a
Total	n/a

*Table contains multiple responses.

Level of Satisfaction in relation to job	Rating*			Students who responded positively**		
preparedness:	Number	Number Average		Number	Average	
	Fall 06 - Spr 07		Fall 06 - Spr 07			
I feel well prepared to efficiently and effectively						
perform my job duties	3	4.33		3	100.0%	
My program of study at Delgado prepared me for						
my career goal	3	3.67		2	66.7%	

* Scale is 1 to 5, 5 = Strongly Agree

** Percentage of students who responded Agree or Strongly Agree

	Rating* Students who respon					
Level of Satisfaction with your educational experience in relation to the field of study:	Number Average		positively** Number Average			
experience in relation to the new of study.		- Spr 07		Fall 06		
The program was logically organized; the material						
built from course to course	3	3.67		2	66.7%	
The program could be completed in a reasonable						
amount of time	3	4.00		2	66.7%	
The length of the program is appropriate to learn						
the material needed to start a career in this field	3	3.00		2	66.7%	
There was a good balance between theoretical						
material and applied learning in the program	3	3.67		2	66.7%	
Instructors were usually available to students						
outside the classroom	3	3.67		2	66.7%	
Instructional methods were effective in presenting						
the material	3	3.33		2	66.7%	
Course contents were up-to-date, giving good						
preparation in this field	3	3.33		2	66.7%	
Equipment and labs were modern and up to						
industry standards	3	4.00		2	66.7%	
I was satisfied with the quality of instruction I						
received	3	3.00		2	66.7%	
I would recommend this program at Delgado to						
others	3	3.00		2	66.7%	
I was satisfied with the quality of advising received	3	4.00		2	66.7%	
The advising I received kept me "on track" toward						
program completion	3	4.00		2	66.7%	

* Scale is 1 to 5, 5 = Strongly Agree

Construction Technology/Architectural/Design Associate of Applied Technology

Total Graduates	12	
Total Respondents	3	25.0%
Number Continuing Education	2	66.7%

Number of Delgado Non-Developmental Credit Hours Unable to Transfer*

3 to 6	***	
7 to 12	***	
13 to 21	***	
More than 21	***	
All transferred	***	
No response	***	
Total	***	

Reasons Delgado Non-Developmental Credit Hours were not Transferred*

Changed Major	***	
No comparable course	***	
Grade in course	***	
Other	***	
No response	***	
Total	***	

*Less than three respondents

***Less than three respondents

Rating*			Students who responded positively**		
Number	Average		Number	Average	
Fall 06	- Spr 07		Fall 06 ·	Spr 07	
***	***		***	***	
***	***		***	***	
***	***		***	***	
	***	Number Average Fall 06 - Spr 07 *** ***	Number Average Fall 06 - Spr 07 **** ****	Number Average Number Fall 06 - Spr 07 Fall 06 - **** **** **** ****	Number Average Number Average Fall 06 - Spr 07 Fall 06 - Spr 07 Fall 06 - Spr 07 *** *** *** *** *** *** *** ***

* Scale is 1 to 5, 5 = Strongly Agree

** Percentage of students who responded Agree or Strongly Agree

***Less than three respondents

Employment Analysis	Yes	%
Are you currently employed?	3	100.0%
Are you generally satisfied with your		
chosen occupation?	3	100.0%
Is your job related to your field of study?	2	66.7%

How long did it take you to find a job after

Was already employed	1	33.3%
Less than three months	2	66.7%
Three to six months	0	0.0%
More than six months	0	0.0%
Total	3	100.0%

Construction Technology/Architectural/Design Associate of Applied Technology

Reasons why graduates are unemployed or

employed in a field unrelated to their field of study

Continuing education	0.0%
Not currently seeking employment	0.0%
Salaries not adequate	0.0%
Not enough jobs in the field	0.0%
Need more skills	0.0%
Other	0.0%
Total	0.0%

Level of Satisfaction in relation to job		Rating*			Students who responded positively**		
preparedness:	Number Average		Number	Average			
	Fall 06	- Spr 07		Fall 06 ·	Spr 07		
I feel well prepared to efficiently and effectively							
perform my job duties	3	3.67		2	66.7%		
My program of study at Delgado prepared me for							
my career goal	3	4.00		2	66.7%		

* Scale is 1 to 5, 5 = Strongly Agree

** Percentage of students who responded Agree or Strongly Agree

Level of Satisfaction with your educational	Rating*			Students who responded positively**		
experience in relation to the field of study:		Average		Number	0	
	Fall 06	- Spr 07		Fall 06 -	Spr 07	
The program was logically organized; the material						
built from course to course	3	4.33		3	100.0%	
The program could be completed in a reasonable						
amount of time	3	4.00		2	66.7%	
The length of the program is appropriate to learn						
the material needed to start a career in this field	3	4.00		2	66.7%	
There was a good balance between theoretical						
material and applied learning in the program	3	4.33		2	66.7%	
Instructors were usually available to students						
outside the classroom	3	4.33		2	66.7%	
Instructional methods were effective in presenting						
the material	3	4.33		3	100.0%	
Course contents were up-to-date, giving good						
preparation in this field	3	4.33		3	100.0%	
Equipment and labs were modern and up to						
industry standards	3	4.00		2	66.7%	
I was satisfied with the quality of instruction I						
received	3	4.00		2	66.7%	
I would recommend this program at Delgado to						
others	3	4.67		3	100.0%	
I was satisfied with the quality of advising received	3	4.00		2	66.7%	
The advising I received kept me "on track" toward						
program completion	3	4.00		2	66.7%	

* Scale is 1 to 5, 5 = Strongly Agree

Diagnostic Medical Sonography Certificate of Technical Studies

Total Graduates	12	
Total Respondents	8	66.7%
Number Continuing Education	1	12.5%

Number of Delgado Non-Developmental Credit Hours Unable to Transfer*

3 to 6	***	
7 to 12	***	
13 to 21	***	
More than 21	***	
All transferred	***	
No response	***	
Total	***	

Reasons Delgado Non-Developmental Credit Hours were not Transferred*

Changed Major	
No comparable course	
Grade in course	
Other	
No response	
Total	

***Less than three respondents

***Less than three respondents

Level of Satisfaction in relation to the field		Rating*			Students who responded positively**		
f study:	Number	Average		Number	Average		
	Fall 06	- Spr 07		Fall 06 ·	- Spr 07		
feel well prepared from my studies at Delgado to							
ontinue my education	***	***		***	***		
had little or no problems transferring to a							
our-year institution	***	***		***	***		
was able to transfer most of my credits earned at							
elgado to my four-year institution	***	***		***	***		
our-year institution was able to transfer most of my credits earned at							

* Scale is 1 to 5, 5 = Strongly Agree

** Percentage of students who responded Agree or Strongly Agree

***Less than three respondents

Employment Analysis	Yes	%
Are you currently employed?	8	100.0%
Are you generally satisfied with your		
chosen occupation?	8	100.0%
Is your job related to your field of study?	6	75.0%

How long did it take you to find a job after

Was already employed	1	12.5%
Less than three months	6	75.0%
Three to six months	1	12.5%
More than six months	0	0.0%
Total	8	100.0%

Diagnostic Medical Sonography Certificate of Technical Studies

Reasons why graduates are unemployed or employed in a field unrelated to their field of study*

Continuing education	1	100.0%
Not currently seeking employment	0	0.0%
Salaries not adequate	0	0.0%
Not enough jobs in the field	0	0.0%
Need more skills	0	0.0%
Other	0	0.0%
Total	1	100.0%

*Less than three respondents

Funeral Service Education Associate of Applied Science

Total Graduates	11	
Total Respondents	4	36.4%
Number Continuing Education	1	25.0%

Number of Delgado Non-Developmental Credit Hours Unable to Transfer*

3 to 6	***					
7 to 12	***					
13 to 21	***					
More than 21	***					
All transferred	***					
No response	***					
Total	***					

No com

Reasons Delgado Non-Developmental				
Credit Hours were not	Transferre	ed*		
Changed Major	***			

-

Changed Major	***	
No comparable course	***	
Grade in course	***	
Other	***	
No response	***	
Total	***	

***Less than three respondents

Level of Satisfaction in relation to the field	Rating*		Students who responded positively**			
of study:	Number	Average		Number	Average	
	Fall 06	- Spr 07		Fall 06 ·	Spr 07	
I feel well prepared from my studies at Delgado to continue my education	***	***		***	***	
I had little or no problems transferring to a four-year institution	***	***		***	***	
I was able to transfer most of my credits earned at Delgado to my four-year institution	***	***		***	***	

* Scale is 1 to 5, 5 = Strongly Agree

** Percentage of students who responded Agree or Strongly Agree

***Less than three respondents

Employment Analysis	Yes	%
Are you currently employed?	3	75.0%
Are you generally satisfied with your		
chosen occupation?	2	66.7%
Is your job related to your field of study?	2	66.7%

How long did it take you to find a job after

graduating?

Was already employed	11	366.7%
Less than three months	1	33.3%
More than six months	1	33.3%
No response	0	0.0%
Total	3	433.3%

Reasons why graduates are unemployed or employed in a field unrelated to their field of study*

Continuing education	
Not currently seeking employment	
Salaries not adequate	
Not enough jobs in the field	
Need more skills	
Other	
No response	
Total	

*No respondents

Funeral Service Education Associate of Applied Science

Level of Satisfaction in relation to job	Rating*		Students who responded positively**			
preparedness:	Number Average		Number	Average		
	Fall 06	- Spr 07		Fall 06 ·	Spr 07	
I feel well prepared to efficiently and effectively						
perform my job duties	3	4.67		3	100.0%	
My program of study at Delgado prepared me for						
my career goal	3	4.67		3	100.0%	

* Scale is 1 to 5, 5 = Strongly Agree

** Percentage of students who responded Agree or Strongly Agree

Level of Satisfaction with your educational	Rating*		Students who resp positively**			
experience in relation to the field of study:		Average		Number		
	Fall 06	- Spr 07		Fall 06 ·	Spr 07	
The program was logically organized; the material						
built from course to course	4	4.25		3	75.0%	
The program could be completed in a reasonable						
amount of time	4	4.75		4	100.0%	
The length of the program is appropriate to learn						
the material needed to start a career in this field	4	4.25		4	100.0%	
There was a good balance between theoretical						
material and applied learning in the program	4	4.50		4	100.0%	
Instructors were usually available to students						
outside the classroom	4	4.25		3	75.0%	
Instructional methods were effective in presenting						
the material	4	4.00		2	50.0%	
Course contents were up-to-date, giving good						
preparation in this field	4	4.00		3	75.0%	
Equipment and labs were modern and up to						
industry standards	4	2.75		1	25.0%	
I was satisfied with the quality of instruction I						
received	4	4.00		2	50.0%	
I would recommend this program at Delgado to						
others	4	4.25		3	75.0%	
I was satisfied with the quality of advising received	4	4.00		3	75.0%	
The advising I received kept me "on track" toward						
program completion	4	4.00		3	75.0%	

* Scale is 1 to 5, 5 = Strongly Agree ** Percentage of students who responded Agree or Strongly Agree

General Studies Associate of General Studies

Total Graduates	43	
Total Respondents	13	30.2%
Number Continuing Education	10	76.9%

Number of Delgado Non-Developmental Credit Hours Unable to Transfer*

3 to 6	0	0%
7 to 12	2	20%
13 to 21	1	10%
More than 21	5	50%
All transferred	2	20%
No response	0	0%
Total	10	100%

Reasons Delgado Non-Developmental Credit Hours were not Transferred*

Changed Major	1	n/a
No comparable course	3	n/a
Grade in course	0	n/a
Other	1	n/a
No response	3	n/a
Total	8	n/a

Level of Satisfaction in relation to the field	Rating* Students who r positive		s who resp ositively*	onded		
of study:	Number Average Fal		ll 06 - Spr	Average		
	Fall 06	- Spr 07		Fall 06 -	Spr 07	
I feel well prepared from my studies at Delgado to						
continue my education	10	4.40		8.00	80%	
I had little or no problems transferring to a						
four-year institution	10	4.20		8.00	80%	
I was able to transfer most of my credits earned at						
Delgado to my four-year institution	10	4.10		8.00	80%	

Employment Analysis	Yes	%
Are you currently employed?	9	69.2%
Are you generally satisfied with your		
chosen occupation?	7	77.8%
Is your job related to your field of study?	5	55.6%

How long did it take you to find a job after

Was already employed	5	55.6%
Less than three months	3	33.3%
Three to six months	1	11.1%
More than six months	0	0.0%
Total	9	100.0%

General Studies Associate of General Studies

Reasons why graduates are unemployed or employed in a field unrelated to their field of study

employed in a neid unrelated to their neid of study				
Continuing education	5	71%		
Not currently seeking employment	0	0%		
Salaries not adequate	0	0%		
Not enough jobs in the field	0	0%		
Need more skills	1	14%		
Other	1	14%		
Total	7	100%		

Level of Satisfaction in relation to job	Rating*			s who resp ositively**		
preparedness:	Number Average		Number	Average		
	Fall 06	- Spr 07		Fall 06 ·	Spr 07	
I feel well prepared to efficiently and effectively						
perform my job duties	8	4.38		7	87.5%	
My program of study at Delgado prepared me for						
my career goal	8	4.38		6	75.0%	

* Scale is 1 to 5, 5 = Strongly Agree

** Percentage of students who responded Agree or Strongly Agree

Level of Satisfaction with your educational				ositively**	ely**	
experience in relation to the field of study:	Number	Average		Number	Average	
	Fall 06	- Spr 07		Fall 06 -	Spr 07	
The program was logically organized; the material						
built from course to course	12	4.33		9	75.0%	
The program could be completed in a reasonable						
amount of time	12	4.08		9	75.0%	
The length of the program is appropriate to learn						
the material needed to start a career in this field	11	3.91		8	72.7%	
There was a good balance between theoretical						
material and applied learning in the program	12	4.25		11	91.7%	
Instructors were usually available to students						
outside the classroom	13	4.46		12	92.3%	
Instructional methods were effective in presenting						
the material	13	4.38		12	92.3%	
Course contents were up-to-date, giving good						
preparation in this field	13	4.31		12	92.3%	
Equipment and labs were modern and up to						
industry standards	12	3.83		7	58.3%	
I was satisfied with the quality of instruction I						
received	13	4.54		13	100.0%	
I would recommend this program at Delgado to						
others	13	4.62		13	100.0%	
I was satisfied with the quality of advising received	13	3.77		8	61.5%	
The advising I received kept me "on track" toward						
program completion	13	3.69		9	75.0%	

* Scale is 1 to 5, 5 = Strongly Agree

Health Information Technology Associate of Applied Science

Total Graduates	5	
Total Respondents	4	80.0%
Number Continuing Education	0	0.0%

Employment Analysis	Yes	%
Are you currently employed?	4	100.0%
Are you generally satisfied with your		
chosen occupation?	4	100.0%
Is your job related to your field of study?	4	100.0%

How long did it take you to find a job after graduating?

graduating?		
Was already employed	2	50.0%
Less than three months	2	50.0%
Three to six months	0	0.0%
More than six months	0	0.0%
Total	4	100.0%

Reasons why graduates are unemployed or

employed in a field unrelated to their field of study*

Continuing education	n/a
Not currently seeking employment	n/a
Salaries not adequate	n/a
Not enough jobs in the field	n/a
Need more skills	n/a
Other	n/a
Total	n/a

*No respondents.

Interior Design Associate of Arts

Total Graduates	9	
Total Respondents	3	33.3%
Number Continuing Education	1	33.3%

Number of Delgado Non-Developmental Credit Hours Unable to Transfer*

3 to 6	0%
7 to 12	0%
13 to 21	0%
More than 21	0%
All transferred	0%
No response	0%
Total	0%

Reasons Delgado Non-Developmental Credit Hours were not Transferred*

Changed Major	n/a
No comparable course	n/a
Grade in course	n/a
Other	n/a
No response	n/a
Total	n/a

Level of Satisfaction in relation to the field	Rating*			Students who responded positively*		
of study:	Number	Average	Fa	all 06 - Spr	Average	
	Fall 06	- Spr 07		Fall 06 ·	Spr 07	
I feel well prepared from my studies at Delgado to continue my education	***				***	
I had little or no problems transferring to a four-year institution	***				***	
I was able to transfer most of my credits earned at Delgado to my four-year institution	***				***	

*** Less than three respondents

Employment Analysis	Yes	%
Are you currently employed?	3	100.0%
Are you generally satisfied with your		
chosen occupation?	2	66.7%
Is your job related to your field of study?	2	66.7%

How long did it take you to find a job after

Was already employed	2	66.7%
Less than three months	1	33.3%
Three to six months	0	0.0%
More than six months	0	0.0%
Total	3	100.0%

Interior Design Associate of Arts

Reasons why graduates are unemployed or employed in a field unrelated to their field of s

employed in a field unrelated to their field of study*					
Continuing education	n/a				
Not currently seeking employment	n/a				
Salaries not adequate	n/a				
Not enough jobs in the field	n/a				
Need more skills	n/a				
Other	n/a				
Total	n/a				

*No respondents.

Level of Satisfaction in relation to job		Rating*			Students who responded positively**		
preparedness:	Number	Number Average		Number	Average		
	Fall 06	- Spr 07		Fall 06 ·	Spr 07		
I feel well prepared to efficiently and effectively							
perform my job duties	3	3.33		2	66.7%		
My program of study at Delgado prepared me for							
my career goal	3	3.67		2	66.7%		

* Scale is 1 to 5, 5 = Strongly Agree

** Percentage of students who responded Agree or Strongly Agree

Level of Satisfaction with your educational	Rating*			Students who responded positively**		
experience in relation to the field of study:	Number	Average		Number	Average	
	Fall 06	- Spr 07		Fall 06 -	Spr 07	
The program was logically organized; the material						
built from course to course	3	3.33		2	66.7%	
The program could be completed in a reasonable						
amount of time	3	4.33		3	100.0%	
The length of the program is appropriate to learn						
the material needed to start a career in this field	3	3.33		1	33.3%	
There was a good balance between theoretical						
material and applied learning in the program	3	3.00		2	66.7%	
Instructors were usually available to students						
outside the classroom	3	3.67		2	66.7%	
Instructional methods were effective in presenting						
the material	3	3.33		2	66.7%	
Course contents were up-to-date, giving good						
preparation in this field	3	3.33		2	66.7%	
Equipment and labs were modern and up to						
industry standards	3	1.33		0	0.0%	
I was satisfied with the quality of instruction I						
received	3	3.33		2	66.7%	
I would recommend this program at Delgado to						
others	3	3.33		2	66.7%	
I was satisfied with the quality of advising received	3	3.33		2	66.7%	
The advising I received kept me "on track" toward						
program completion	3	3.33		0	0.0%	

* Scale is 1 to 5, 5 = Strongly Agree

Legal Secretary Certificate of Technical Studies

Total Graduates	7	
Total Respondents	4	57.1%
Number Continuing Education	1	25.0%

Number of Delgado Non-Developmental Credit Hours Unable to Transfer*

3 to 6	***	
7 to 12	***	
13 to 21	***	
More than 21	***	
All transferred	***	
No response	***	
Total	***	

Reasons Delgado Non-Developmental Credit Hours were not Transferred*

Changed Major	***	
No comparable course	***	
Grade in course	***	
Other	***	
No response	***	
Total	***	

***Less than three respondents

Level of Satisfaction in relation to the field	Rating*			Students who responded positively*		
of study:	Number	Average	Fa	all 06 - Spr	Average	
	Fall 06	- Spr 07		Fall 06 ·	Spr 07	
I feel well prepared from my studies at Delgado to continue my education	***			***		
I had little or no problems transferring to a four-year institution	***			***		
I was able to transfer most of my credits earned at Delgado to my four-year institution	***			***		

***Less than three respondents

Employment Analysis	Yes	%
Are you currently employed?	4	100.0%
Are you generally satisfied with your		
chosen occupation?	3	75.0%
Is your job related to your field of study?	2	50.0%

How long did it take you to find a job after

Was already employed	3	75.0%
Less than three months	0	0.0%
Three to six months	0	0.0%
More than six months	0	0.0%
Total	4	75.0%

Legal Secretary Certificate of Technical Studies

Reasons why graduates are unemployed or employed in a field unrelated to their field of s

employed in a field unrelated to their field of st	udy*
Continuing education	n/a
Not currently seeking employment	n/a
Salaries not adequate	n/a
Not enough jobs in the field	n/a
Need more skills	n/a
Other	n/a
Total	n/a

*No respondents.

Level of Satisfaction in relation to job	Rating*			Students who responded positively**		
preparedness:	Number Average		Number	Average		
	Fall 06	- Spr 07		Fall 06 ·	Spr 07	
I feel well prepared to efficiently and effectively						
perform my job duties	3	5.00		3	100.0%	
My program of study at Delgado prepared me for						
my career goal	3	5.00		3	100.0%	

* Scale is 1 to 5, 5 = Strongly Agree

** Percentage of students who responded Agree or Strongly Agree

Level of Satisfaction with your educational	Rating*			Students who responde positively**		
experience in relation to the field of study:		Average		Number	5	
	Fall 06	- Spr 07		Fall 06 -	Spr 07	
The program was logically organized; the material						
built from course to course	4	4.25		4	100.0%	
The program could be completed in a reasonable						
amount of time	4	4.25		4	100.0%	
The length of the program is appropriate to learn						
the material needed to start a career in this field	4	4.25		4	100.0%	
There was a good balance between theoretical						
material and applied learning in the program	4	4.00		4	100.0%	
Instructors were usually available to students						
outside the classroom	3	4.33		3	100.0%	
Instructional methods were effective in presenting						
the material	4	4.00		4	100.0%	
Course contents were up-to-date, giving good						
preparation in this field	4	4.25		4	100.0%	
Equipment and labs were modern and up to						
industry standards	4	4.00		4	100.0%	
I was satisfied with the quality of instruction I						
received	4	4.50		4	100.0%	
I would recommend this program at Delgado to						
others	4	4.25		3	75.0%	
I was satisfied with the quality of advising received	4	4.25		4	100.0%	
The advising I received kept me "on track" toward						
program completion	4	4.25		4	100.0%	

* Scale is 1 to 5, 5 = Strongly Agree

Management Associate of Applied Science

Total Graduates	26	
Total Respondents	8	30.8%
Number Continuing Education	2	25.0%

Number of Delgado Non-Developmental Credit Hours Unable to Transfer*

3 to 6	***	
7 to 12	***	
13 to 21	***	
More than 21	***	
All transferred	***	
No response	***	
Total	***	

Reasons Delgado Non-Developmental Credit Hours were not Transferred*

Changed Major	***	
No comparable course	***	
Grade in course	***	
Other	***	
No response	***	
Total	***	

***Less than three respondents

Level of Satisfaction in relation to the field	Rating*		Students who responded positively**			
of study:	Number	Average		Number	Average	
	Fall 06	- Spr 07		Fall 06 ·	Spr 07	
I feel well prepared from my studies at Delgado to continue my education	***			***		
I had little or no problems transferring to a four-year institution	***			***		
I was able to transfer most of my credits earned at Delgado to my four-year institution	***			***		

* Scale is 1 to 5, 5 = Strongly Agree

** Percentage of students who responded Agree or Strongly Agree

***Less than three respondents

Employment Analysis	Yes	%
Are you currently employed?	8	100.0%
Are you generally satisfied with your		
chosen occupation?	6	75.0%
Is your job related to your field of study?	5	62.5%

How long did it take you to find a job after

Was already employed	7	87.5%
Less than three months	1	12.5%
Three to six months	0	0.0%
More than six months	0	0.0%
Total	8	100.0%

Management Associate of Science

Reasons why graduates are unemployed or

employed in a field unrelated to their field of study*					
Continuing education	2	28.6%			
Not currently seeking employment	0	0.0%			
Salaries not adequate	1	14.3%			
Not enough jobs in the field	0	0.0%			
Need more skills	1	14.3%			
Other	1	14.3%			
Total	7	100.0%			

*Table contains multiple responses.

Level of Satisfaction in relation to job	Rating*		Student: p			
preparedness:	Number Average		Number	Average		
	Fall 06 - Spr 07		Fall 06 - Spr 07			
I feel well prepared to efficiently and effectively						
perform my job duties	7	4.29		7	100.0%	
My program of study at Delgado prepared me for						
my career goal	7	3.86		5	71.4%	

* Scale is 1 to 5, 5 = Strongly Agree

** Percentage of students who responded Agree or Strongly Agree

Lovel of Satisfaction with your educational	Rating* Students who respon positively**					
Level of Satisfaction with your educational experience in relation to the field of study:	Number Average		Number Average			
experience in relation to the new of study.		- Spr 07		Fall 06 -		
The program was logically organized; the material						
built from course to course	8	4.25		7	87.5%	
The program could be completed in a reasonable						
amount of time	8	4.13		7	87.5%	
The length of the program is appropriate to learn						
the material needed to start a career in this field	8	4.13		6	75.0%	
There was a good balance between theoretical						
material and applied learning in the program	8	4.00		7	87.5%	
Instructors were usually available to students						
outside the classroom	8	4.13		6	75.0%	
Instructional methods were effective in presenting						
the material	8	4.13		7	87.5%	
Course contents were up-to-date, giving good						
preparation in this field	8	3.88		6	75.0%	
Equipment and labs were modern and up to						
industry standards	5	3.80		3	60.0%	
I was satisfied with the quality of instruction I						
received	8	4.13		7	87.5%	
I would recommend this program at Delgado to						
others	8	4.13		8	100.0%	
I was satisfied with the quality of advising received	8	3.38		5	62.5%	
The advising I received kept me "on track" toward						
program completion	7	3.00		3	42.6%	

* Scale is 1 to 5, 5 = Strongly Agree

Motor Vehicle Technology Associate of Applied Science

Total Graduates	14	
Total Respondents	3	21.4%
Number Continuing Education	0	0.0%

Number of Delgado Non-Developmental Credit Hours Unable to Transfer*

3 to 6	n/a
7 to 12	n/a
13 to 21	n/a
More than 21	n/a
All transferred	n/a
No response	n/a
Total	n/a

Reasons Delgado Non-Developmental Credit Hours were not Transferred*

Changed Major	n/a
No comparable course	n/a
Grade in course	n/a
Other	n/a
No response	n/a
Total	n/a

	Rating*		Students who resp		onded
			F	ositively*	
Number	Average	Fa	all 06 - Spr	Average	
Fall 06	- Spr 07		Fall 06 ·	Spr 07	
n/a			n/a		
n/a			n/a		
n/a			n/a		
	Fall 06 n/a n/a	Number Average Fall 06 - Spr 07 n/a n/a	Fall 06 - Spr 07 n/a	Number Average Fall 06 - Spr Fall 06 - Spr 07 Fall 06 - n/a n/a n/a	NumberAverageFall 06 - SprAverageFall 06 - Spr 07Fall 06 - Spr 07n/an/an/an/a

* No respondents

Employment Analysis	Yes	%
Are you currently employed?	2	66.7%
Are you generally satisfied with your		
chosen occupation?	2	100.0%
Is your job related to your field of study?	2	100.0%

How long did it take you to find a job after

Was already employed	1	50.0%
Less than three months	1	50.0%
Three to six months	0	0.0%
More than six months	0	0.0%
Total	2	100.0%

Motor Vehicle Technology Associate of Applied Science

Reasons why graduates are unemployed or employed in a field unrelated to their field of s

employed in a field unrelated to their field of study*				
Continuing education	n/a			
Not currently seeking employment	n/a			
Salaries not adequate	n/a			
Not enough jobs in the field	n/a			
Need more skills	n/a			
Other	n/a			
Total	n/a			

*No respondents.

Level of Satisfaction in relation to job	Rating*		Students who responde positively**			
preparedness:	Number Average		Number	Average		
	Fall 06	- Spr 07		Fall 06 ·	Spr 07	
I feel well prepared to efficiently and effectively						
perform my job duties	***			***		
My program of study at Delgado prepared me for						
my career goal	***			***		

* Scale is 1 to 5, 5 = Strongly Agree

** Percentage of students who responded Agree or Strongly Agree

Level of Satisfaction with your educational		Rating*		Student: p		
experience in relation to the field of study:					Average	
	Fall 06	- Spr 07		Fall 06 -	Spr 07	
The program was logically organized; the material						
built from course to course	3	4.33		3	100.0%	
The program could be completed in a reasonable						
amount of time	3	4.33		3	100.0%	
The length of the program is appropriate to learn						
the material needed to start a career in this field	3	4.33		3	100.0%	
There was a good balance between theoretical						
material and applied learning in the program	3	4.33		3	100.0%	
Instructors were usually available to students						
outside the classroom	3	5.00		3	100.0%	
Instructional methods were effective in presenting						
the material	3	5.00		3	100.0%	
Course contents were up-to-date, giving good						
preparation in this field	3	4.33		2	66.7%	
Equipment and labs were modern and up to						
industry standards	3	4.33		2	66.7%	
I was satisfied with the quality of instruction I						
received	3	4.67		3	100.0%	
I would recommend this program at Delgado to						
others	3	4.67		3	100.0%	
I was satisfied with the quality of advising received	3	4.67		3	100.0%	
The advising I received kept me "on track" toward						
program completion	3	4.67		3	100.0%	

* Scale is 1 to 5, 5 = Strongly Agree

Nuclear Medicine Technology Certificate of Technical Studies

Total Graduates	6	
Total Respondents	3	50.0%
Number Continuing Education	0	0.0%

Number of Delgado Non-Developmental Credit Hours Unable to Transfer*

3 to 6	n/a
7 to 12	n/a
13 to 21	n/a
More than 21	n/a
All transferred	n/a
No response	n/a
Total	n/a

Reasons Delgado Non-Developmental Credit Hours were not Transferred*

Changed Major	n/a
No comparable course	n/a
Grade in course	n/a
Other	n/a
No response	n/a
Total	n/a

Level of Satisfaction in relation to the field		Rating*			Students who responded positively*		
of study:	Number Average Fall 06 - Spr		Average				
	Fall 06	- Spr 07		Fall 06 ·	Spr 07		
I feel well prepared from my studies at Delgado to							
continue my education	n/a			n/a			
I had little or no problems transferring to a							
four-year institution	n/a			n/a			
I was able to transfer most of my credits earned at							
Delgado to my four-year institution	n/a			n/a			

* No respondents

Employment Analysis	Yes	%
Are you currently employed?	3	100.0%
Are you generally satisfied with your		
chosen occupation?	3	100.0%
Is your job related to your field of study?	2	66.7%

How long did it take you to find a job after

Was already employed	2	66.7%
Less than three months	1	33.3%
Three to six months	0	0.0%
More than six months	0	0.0%
Total	3	100.0%

Nursing Associate of Science

Total Graduates	411	
Total Respondents	88	21.4%
Number Continuing Education	15	17.0%

Number of Delgado Non-Developmental Credit Hours Unable to Transfer*

3 to 6	0	0%
7 to 12	0	0%
13 to 21	1	7%
More than 21	0	0%
All transferred	10	67%
No response	4	27%
Total	15	100%

Reasons Delgado Non-Developmental Credit Hours were not Transferred*

Changed Major	0	0.00
No comparable course	1	7%
Grade in course	0	0%
Other	0	0%
No response	14	93%
Total	15	100%

Level of Satisfaction in relation to the field		Rating*			Students who responded positively*		
of study:	Number	Average	Fa	Fall 06 - Spr Average			
	Fall 06	- Spr 07		Fall 06 ·	Spr 07		
I feel well prepared from my studies at Delgado to							
continue my education	n/a			n/a			
I had little or no problems transferring to a							
four-year institution	n/a			n/a			
I was able to transfer most of my credits earned at							
Delgado to my four-year institution	n/a			n/a			

* No respondents

Employment Analysis	Yes	%
Are you currently employed?	85	96.6%
Are you generally satisfied with your		
chosen occupation?	78	91.8%
Is your job related to your field of study?	75	88.2%

How long did it take you to find a job after

Was already employed	30	35.3%
Less than three months	51	60.0%
Three to six months	4	4.7%
More than six months	0	0.0%
Total	85	100.0%

Pharmacy Technician Certificate of Technical Studies

Total Graduates	18	
Total Respondents	5	27.8%
Number Continuing Education	1	20.0%

Number of Delgado Non-Developmental Credit Hours Unable to Transfer*

3 to 6	***	n/a
7 to 12	***	n/a
13 to 21	***	n/a
More than 21	***	n/a
All transferred	***	n/a
No response	***	n/a
Total	***	n/a

Reasons Delgado Non-Developmental Credit Hours were not Transferred*

Changed Major	***	n/a
No comparable course	***	n/a
Grade in course	***	n/a
Other	***	n/a
No response	***	n/a
Total	***	n/a

Level of Satisfaction in relation to the field		Rating*			Students who responded positively*		
of study:	Number	Average	Fa	all 06 - Spr	Average		
	Fall 06	- Spr 07		Fall 06 -	Spr 07		
I feel well prepared from my studies at Delgado to							
continue my education	***			***			
I had little or no problems transferring to a							
four-year institution							
I was able to transfer most of my credits earned at							
Delgado to my four-year institution	***			***			

***Less than three respondents

Employment Analysis	Yes	%
Are you currently employed?	5	100.0%
Are you generally satisfied with your		
chosen occupation?	4	80.0%
Is your job related to your field of study?	2	40.0%

How long did it take you to find a job after

Was already employed	2	40.0%
Less than three months	3	60.0%
Three to six months	0	0.0%
More than six months	0	0.0%
Total	5	100.0%

Radiologic Technology Associate of Applied Science

Total Graduates	45	
Total Respondents	27	60.0%
Number Continuing Education	8	29.6%

Number of Delgado Non-Developmental Credit Hours Unable to Transfer*

3 to 6	0	0%
7 to 12	0	0%
13 to 21	0	0%
More than 21	0	0%
All transferred	1	13%
No response	7	88%
Total	8	100%

Reasons Delgado Non-Developmental Credit Hours were not Transferred*

Changed Major	n/a
No comparable course	n/a
Grade in course	n/a
Other	n/a
No response	n/a
Total	n/a

Level of Satisfaction in relation to the field		Rating*			Students who responded positively*		
of study:	Number	Average	Fa	all 06 - Spr	Average		
	Fall 06	- Spr 07		Fall 06 ·	Spr 07		
I feel well prepared from my studies at Delgado to							
continue my education	n/a			n/a			
I had little or no problems transferring to a							
four-year institution	n/a			n/a			
I was able to transfer most of my credits earned at							
Delgado to my four-year institution	n/a			n/a			

* No respondents

Employment Analysis	Yes	%
Are you currently employed?	27	100.0%
Are you generally satisfied with your		
chosen occupation?	25	92.6%
Is your job related to your field of study?	25	92.6%

How long did it take you to find a job after

Was already employed	10	37.0%
Less than three months	17	63.0%
Three to six months	0	0.0%
More than six months	0	0.0%
Total	27	100.0%

Respiratory Care Technology Associate of Applied Science

Total Graduates	13	
Total Respondents	5	38.5%
Number Continuing Education	1	20.0%

Number of Delgado Non-Developmental Credit Hours Unable to Transfer*

3 to 6	***
7 to 12	***
13 to 21	***
More than 21	***
All transferred	***
No response	***
Total	***

Reasons Delgado Non-Developmental Credit Hours were not Transferred*

Changed Major	***
No comparable course	***
Grade in course	***
Other	***
No response	***
Total	***

***Less than three respondents

Level of Satisfaction in relation to the field	Rating*		Students who responded positively*			
of study:	Number	Average	Fa	all 06 - Spr	Average	
	Fall 06	- Spr 07		Fall 06 ·	Spr 07	
I feel well prepared from my studies at Delgado to continue my education	***			***		
I had little or no problems transferring to a four-year institution	***			***		
I was able to transfer most of my credits earned at Delgado to my four-year institution	***			***		

***Less than three respondents

Employment Analysis	Yes	%
Are you currently employed?	4	80.0%
Are you generally satisfied with your		
chosen occupation?	4	100.0%
Is your job related to your field of study?	2	50.0%

How long did it take you to find a job after

Was already employed		0.0%
Less than three months	3	75.0%
Three to six months		0.0%
More than six months		0.0%
Total	4	75.0%